BGOV200 – Federal Industry Leaders 2020



Turn Opportunities Into Action

Bloomberg Government is proud to present our tenth annual BGOV200 Federal Industry Leader rankings. The tenth anniversary edition is a testament to Bloomberg Government's continued commitment to deliver critical market intelligence that helps clients win more contracts. We are proud to see an everincreasing number of our clients and partners on this distinguished list.

Our rankings reveal the top federal contractors based on fiscal 2020 data for prime, unclassified contracts awarded across all government agencies in the United States. Fiscal 2020 marks the fifth straight year of increased government contract spending as total contracting dollars increased by \$83 billion compared with the previous year. Fiscal 2020 was forecasted to be a record year before Covid-19 was a factor but soared to an unprecedented \$682 billion due to the pandemic. Following an emergency declaration, and with it the passage of \$2.3 trillion in stimulus measures, contractors sprang into action to assist with federal agency demands.

In fiscal 2020, most companies that improved their rankings relied on spending in certain categories. Some of the largest increases year over year are for markets such as medical, which increased by \$22 billion; research and development, which gained \$14 billion; information technology, which rose by \$7 billion; and professional services, which added \$6 billion.


Congress passed a regular fiscal 2021 spending bill that totaled \$1.4 trillion in discretionary spending, signed into law Dec. 27, 2020. The bill replaced continuing resolutions, or stopgap spending bills, established at previous-year levels to fund government activities for October through December. The additional \$1.9 trillion stimulus package signed into law in February 2021 will likely have an impact on the BGOV200 report next year, but has little effect on the rankings this year.

Bloomberg Government provides contractors with a mix of human-driven and data-driven decision tools, news, and predictive analytics that are essential to growing your business. We make it easier to understand the competitive landscape and identify partners. At BGOV our core mission is always to help government contractors build bigger pipelines, make smarter business development investments, and win more federal contracts.

We hope you enjoy the tenth annual BGOV200 report. To learn more about our government contracting solution, visit about.bgov.com/government-contracting.

Sincerely, Kevin Brancato Head of Product Bloomberg Government

Kenin Branch



Methodology

2020 BGOV200 Methodology and Notes

The tenth annual BGOV200 Federal Industry Leaders 2020 study ranks contractors by the value of their prime, unclassified government contract obligations in fiscal 2020. The information in this study is drawn from Bloomberg Government's proprietary federal procurement database. Our rankings cover unclassified work in fiscal 2020 at the 24 agencies and departments that report their contract obligations to the Federal Procurement Data System - Next Generation (FPDS-NG), the government source from which BGOV derives its data.

Rankings are also provided for each of the 19 top-level category management areas as defined by the General Services Administration's taxonomy.

This study covers only prime contracts - those in which companies have direct relationships with the government - and not subcontracts. The spending totals for the Defense Department comprise contracts at the Army, Air Force, Navy, and 20 other defense agencies. Spending at each of those components is also reflected in the Defense Department totals.

We also rank all nondefense cabinet departments and the four independent agencies that spent the most on procurement: the Environmental Protection Agency, the General Services Administration (GSA), the National Aeronautics and Space Administration, and the U.S. Agency for International Development. Rankings are for funding agencies, rather than contracting agencies. Nearly half of the contracts issued by the GSA and more than a quarter of those issued by the Interior Department are funded by other agencies.


Joint ventures are listed separately from their parent companies when they don't have a single majority parent company. For example, United Launch Alliance, LLC is a 50-50 joint venture of Lockheed Martin Corp. and Boeing Co. United Launch Alliance is listed as a separate company (No. 54). Joint ventures for which one parent company owns 51% or more are rolled up to the majority parent company.

Data is accurate as of May 2021. Federal procurement officials can retroactively update the government's contract data system for up to five years. Contract awards, or obligations, reported by the government for fiscal 2020 don't match contract revenue reported by companies to the Securities and Exchange Commission. This is because companies generally don't record contract awards as revenue until they are paid for their services and because corporate fiscal years often don't align with the federal fiscal year. Differences in how companies report revenue from subcontracts and joint ventures also affect the totals. Rankings are based on net contract obligations. Federal procurement officials report the funds they obligate, or reserve, when contracts are signed. Agencies pay contractors when they present bills for products and services.

Agencies sometimes deobligate unspent funds, which are recorded as negative dollar amounts. The contract totals in this analysis are the net sum of obligations and deobligations recorded for fiscal 2019. Deobligations recorded in fiscal 2020 can result in total spending that is lower than subordinate agency or category spending.

Rankings are based on federal unclassified spending obligations as reported to FPDS. Spending for state and local government and intelligence agencies, and subcontracts spending data, are not reported. Company assignments are based on mergers and acquisitions that have closed as of Sept. 30, 2020.

Prior year rankings and dollar totals referred to in this analysis are for fiscal 2019. Dollar amounts and their assignment to agencies and product/service categories are as reported in the FPDS-NG. Inconsistencies in FPDS-NG reporting can occur.



FY20 Key Contracting Trends and Market Driving Forces

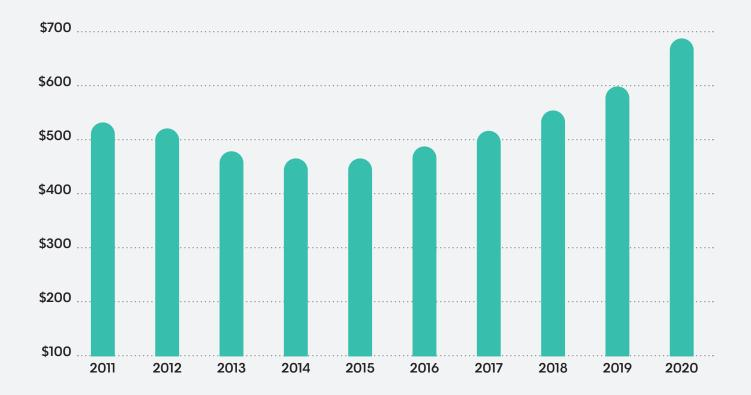
by Laura Criste, Federal Market Analyst, Bloomberg Government

This is the tenth edition of the BGOV200 - Bloomberg Government's annual summary of the top federal government contractors and critical market trends. In fiscal year 2020, federal spending reached a new record high of \$682 billion. Fiscal 2020 was the fifth straight fiscal year of spending growth, after five straight years of market decline. Spending to combat Covid-19 boosted fiscal 2020 obligations, pushing many companies into the BGOV200 for the first time.

The 10th annual BGOV200 Federal Industry Leaders Study ranks the top 200 vendors by value of prime, unclassified contracts awarded by U.S. agencies in fiscal 2020. It analyzes the top contracts at 92 agencies and departments, and in 20 different purchasing categories.



BGOV200 Delivers Market Trends for 10 Years



This BGOV200 report focuses on companies and broad trends in the market and explores contract dynamics of the past year and performance of successful contractors. The study finds:



Fiscal 2020 total federal contract spending increased by 14 percent, from \$599 billion in fiscal 2019;



The share of total government obligations won by the top 200 contractors was 65 percent, about the same as in fiscal 2019;



98 companies improved their rankings, down from 120 in fiscal 2019, while 92 companies lost ground in the rankings, up from 69 the previous year;



The rankings of 10 companies, including four of the top 10, remain unchanged;




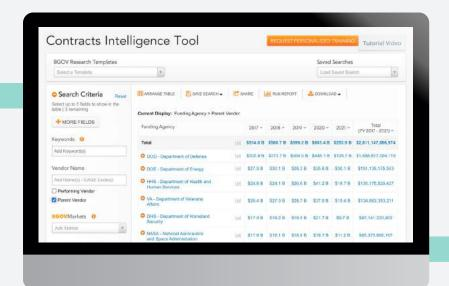
Combating Covid-19 pushed 45 companies into the BGOV200, an uptick from 37 new entrants in 2019.

About This Report

The 10th annual BGOV200 report is the culmination of extensive data management for areas such as company hierarchy, contract title, and agency assignments. Data integrity makes this the premier source for government contract practitioners trying to make sense of shifts in the competitive landscape. The data is accessible anytime to BGOV subscribers.

Looking to analyze agencies and contracts that result in a company's increase or decrease in rankings? Visit the Contracts Intelligence Tool (CIT) for data-driven solutions identifying agencies, markets, or contracts that caused companies to gain or lose market share.





Budget Changes

The federal government spent \$83 billion more on federal contractors in fiscal 2020 than it did in fiscal 2019. The money for contractors primarily came from the \$1.6 trillion in discretionary funding enacted for fiscal 2020 including \$714 billion for defense and \$914 billion for nondefense. However, the \$2.3 trillion Covid-19-related stimulus package signed into law in March 2020 provided a boost well beyond forecasts that had already predicted a historic peak.

Looking forward to next year's BGOV200, fiscal 2021 looks to be another year of exceptionally high federal contract spending. The additional \$1.9 trillion stimulus package signed into law in February 2021 supplements the regular fiscal 2021 spending bill that totaled \$1.4 trillion in discretionary spending, signed into law in December 2020. The total fiscal 2021 appropriations action met the terms of the two-year budget caps deal reached in August 2019. There is the potential for additional fiscal 2021 spending to be enacted before the end of the year on Sept. 30.

Percentage Increase and Decrease Between Fiscal 2019 and 2020



Market Movers

Most purchasing categories highlighted in the BGOV200 increased in fiscal 2020 spending. Of the 19 categories analyzed, 15 increased and four experienced decline. The top six markets all increased by at least \$6 billion compared with prior year amounts. Some of the largest increases year over year are for markets such as aircraft and ships, which grew by \$26.3 billion. The medical market increased by \$22.4 billion, research and development by \$14.1 billion, and facilities and construction grew by \$8.3 billion.

Information Technology

Technology continued to be a massive contributor to federal market growth. It grew by \$6.8 billion year over year, which is the single largest growth year on record. IT is consistently among the markets with reliable growth rates each year, growing to \$76.2 billion in fiscal 2020 from \$57.3 billion in fiscal 2016. The market was on a growth trajectory before Covid-19 due to continued investment in IT modernization. Technology was bolstered beyond forecast amounts as agencies adopted remote work measures in fiscal 2020.

In fiscal 2020 technology services - which cut through most of the spending categories listed below - drove most IT growth and expanded by \$5.1 billion, to \$53.5 billion, as agencies continued investing in areas such as artificial intelligence, cloud platforms, and digital services. Hardware purchases rose to \$22.7 billion - an uptick of \$1.5 billion - as agencies updated equipment.

General Dynamics (\$3.8 billion), Leidos Holdings Inc. (\$3.2 billion), and L3Harris (\$2.6 billion) were the top companies in the IT sector. These companies maintained their dominance by relying on major single-award contracts in combination with a broad portfolio of multiple-award contracts.

Subcategory	FY 2019	FY 2020	FY 2021 (proj.)
Software (1.1)	\$9.2	\$10.5	\$11.8
Hardware (1.2)	\$14.1	\$14.9	\$15.4
Consulting (1.3)	\$1.6	\$1.6	\$1.6
Security (1.4)	\$0.8	\$1.1	\$1.2
Outsourcing (1.5)	\$40.4	\$43.6	\$46.8
Telecommunications (1.6)	\$3.3	\$4.3	\$4.9

Note: Dollars obligated in billions.

Small businesses accounted for \$26.7 billion of the overall \$76.2 billion in fiscal 2020 IT spending. The top small businesses include FCN Inc. (\$563 million), ThunderCat Technology LLC (\$488 million), and V3Gate LLC (\$475 million).

IT companies can rely on BGOV tools and analysis to monitor IT activity in the coming year. Among the six IT subcategories, IT outsourcing produced the highest increase in fiscal 2020 and is expected to continue in fiscal 2021.

Professional Services

The professional services market, which covers expansive categories of spending such as engineering, financial services, and management consulting, exploded to \$90.3 billion in fiscal 2020, a \$6.2 billion increase from the prior year.

Booz Allen Hamilton Holding Corp. (\$2.7 billion), Science Applications International Corp. (\$2.2 billion), and Chemonics International Inc. (\$2.2 billion) were the top professional services companies in fiscal 2020.

Booz Allen and SAIC maintained market dominance primarily through an abundance of multiple-award contracts at defense and civilian agencies including the General Services Administration's One Acquisition Solution for Integrated Services (OASIS) and the Navy's SeaPort-e. Chemonics' spending obligations were derived mostly from a single-award contract from the State Department to provide supply chain services.

Subcategory	FY 2019	FY 2020	FY 2021 (proj.)
2.1: Business administration services	\$4.4	\$4.1	\$4.1
2.2: Legal services	\$1.7	\$1.9	\$2.0
2.3: Management advisory services	\$45.5	\$50.3	\$53.9
2.4: Marketing and distribution	\$0.9	\$1.6	\$2.0
2.5: Public relations and communications	\$1.5	\$1.0	\$0.9
2.6: Real estate services	\$0.2	\$0.1	\$0.1
2.7: Trade policy and services	\$0.001	\$0.002	\$0.003
2.8: Technical and engineering services	\$26.9	\$28.7	31.8
2.9: Financial services	\$1.4	\$1.5	\$1.5
2.10: Social services	\$1.7	\$1.2	\$1.1

Note: Dollars obligated in billions.

Small business accounted for \$29.6 billion of the \$90.3 billion spent on professional services in fiscal 2020. The top small businesses include RER Solutions (\$783 million), T-Rex Solutions LLC (\$524 million), and Arctic Slope Regional Corp. (\$502 million).

Companies can track professional services spending in fiscal 2021 and beyond using BGOV tools and analysis. Among 10 professional services subcategories, management advisory services account for over half the spending and will continue to comprise most of the spending disbursed in fiscal 2021.

Agency Spending Trends

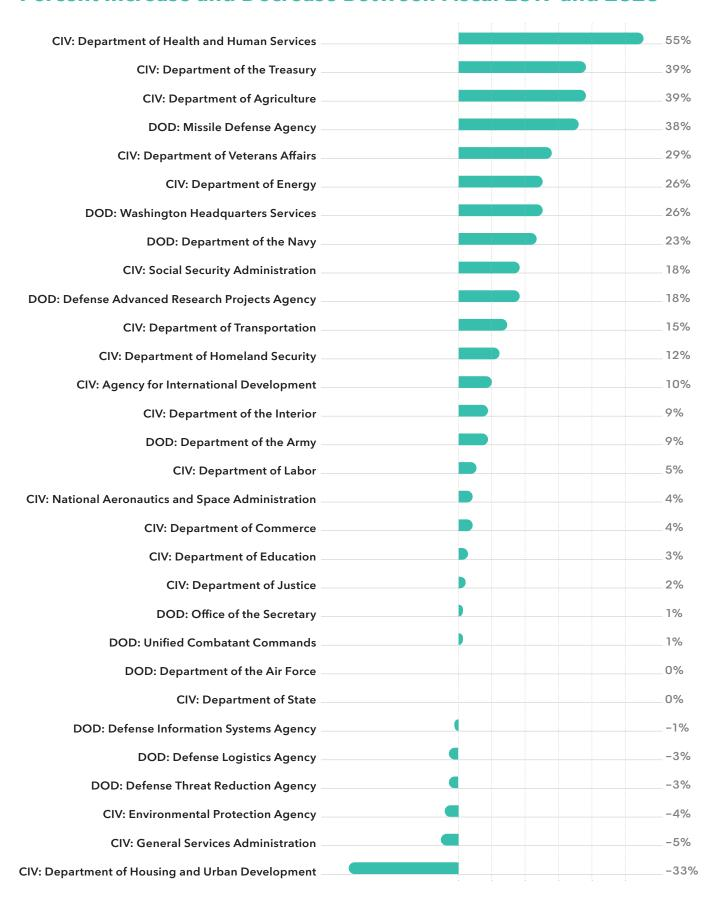
Defense contract spending rose to \$447 billion in fiscal 2020, a \$42 billion increase from the prior year. In total, Pentagon spending surged by \$140.6 billion between fiscal 2016 and 2020.

In fiscal 2020, both the Navy and the Army increased spending - the Navy by 23% and the Army by 9%. The Air Force remained flat. The Navy added \$29.1 billion and accounted for \$156.7 billion. The Army increased by \$9.4 billion and totaled \$115.9 billion. Air Force spend totaled \$83.5 billion.

Civilian agencies accounted for the remaining \$235.2 billion of the \$682.3 billion in fiscal 2020 contract obligations. Nearly all agencies had an uptick year over year. The pandemic put the Department of Health and Human Services (HHS) in overdrive. Its budget increased by \$14.6 billion to \$41.2 billion. The Department of Veterans Affairs increased by \$8.3 billion and ended the year with a total of \$37 billion in fiscal 2020. The Department of Energy also increased significantly to \$35.6 billion, from \$28.2 billion.

Agencies including the departments of Agriculture and Treasury also received major amounts of Covid-19 funding. Each had spending increases of about 40% from the prior year. The State Department was among the only major civilian agencies to not have a major increase, with spending remaining about flat at \$9.5 billion.

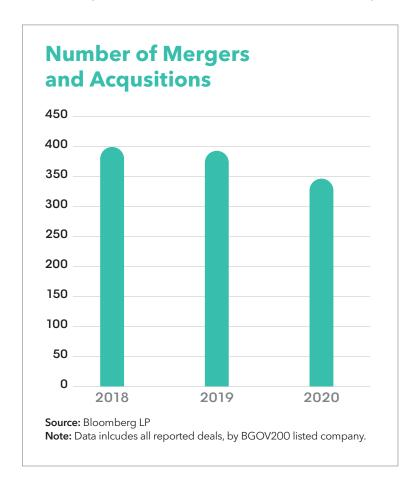
Percent Increase and Decrease Between Fiscal 2019 and 2020



Mergers and Acquisitions

Mergers and acquisitions continue to play a key role in shaping the rankings of top companies.

Bloomberg Government identified 344 transactions in fiscal 2020 that occurred among companies listed in the 10th annual BGOV200 report. That is down from 388 in fiscal 2019, and 401 reported in fiscal 2018.



Competition for federal IT services continues to rank highly among significant contributors to major mergers, acquisitions, and divestitures. Companies continue consolidating, buying, or restructuring to jockey for profitable margins in a transformative IT market. Likewise, professional services play a key role in many mergers and acquisitions that occurred in fiscal 2020, as companies reshape their portfolios of offerings to accommodate federal customers' evolving needs.

Some key deals that closed before Oct. 1 captured in the 10th annual BGOV200 include SAIC acquiring Unisys in March 2020, Leidos buying Dynetics in January 2020, and ICF securing Incentive Technology Group LLC in January 2020. Other deals that occurred after Oct. 1, or haven't closed yet, will be reflected in the next BGOV200 report. Those deals include the May 2021 planned merger of Peraton that combines Northrop Grumman IT Services and Perspecta Inc., Amentum's November 2020 purchase of DynCorp, KBR's purchase of Centauri in October 2020, and Jacobs' November 2020 purchase of Buffalo Group.

Contracting Trends Affecting Government Spending

Covid-19: Beginning in March 2020, agency spending related to the pandemic was a massive contributor to fiscal 2020 contract spending growth. Covid-19 spending transactions totaled \$45 billion in fiscal 2020, according to BGOV data. Most Covid-19 spending, about \$25 billion of \$45 billion, is attributable to activities for vaccine research and development and medical equipment. Professional services for activities such as financial services totaled \$5 billion. Information technology supporting activities such as remote work totaled about \$3 billion.

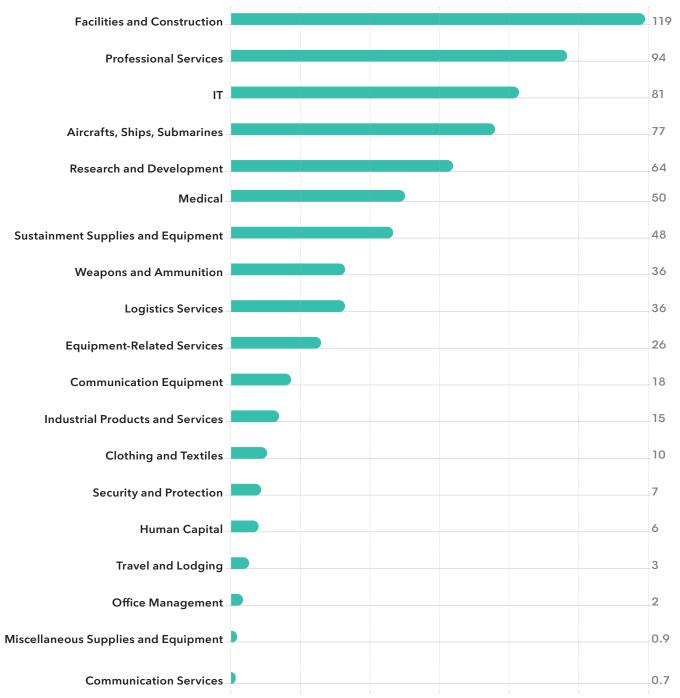
Other Transaction Authority: Acquisitions using the federal government's Other Transaction Authority (OTA) were intensifying even before Covid-19, but the pandemic created an unprecedented surge. OTA spending reached \$18 billion in fiscal 2020. Since federal agencies rely on OTAs to support activities for research and development and prototype growth, the acquisition method provided a favorable solution for agencies rushing to research and develop vaccines and medical equipment quickly.

GWAC Spending: Federal spending on governmentwide acquisition contracts, which are designated exclusively for information technology purchases, has continued to accelerate, reaching \$20.8 billion in fiscal 2020. The trend suggests agencies are relying more on GWACs each year to satisfy IT requirements to modernize systems.

What's Ahead

Bloomberg Government forecasts fiscal 2021 spending obligations could range from \$600 billion to \$695 billion, once spending ends for the year in September 2021. Top markets likely to see continued growth in fiscal 2021 based on the BGOV forecast are facilities and construction (\$119 billion), professional services (\$94 billion), and information technology (\$80 billion).

Projected Dollars in Billions for Fiscal Year 2021



Source: Bloomberg Government

Note: Forecasts based on compund annual growth.

President Biden's budget request, totaling \$1.5 trillion in fiscal year 2022, suggests federal spending will continue to flourish.

Defense agencies would receive \$753 billion under the request, \$12.3 billion more than the fiscal 2021 level. Civilian agencies would receive \$769.4 billion in discretionary spending under the fiscal 2022 proposal, a \$105.7 billion increase over the fiscal 2021 level.

As of May 2021, appropriators have received preliminary top-line spending figures. The fiscal 2022 budget will be the first in a decade in which defense and nondefense spending aren't constrained by budget caps, meaning Congress has an opening to shift money between defense and nondefense programs, or can increase funding without using contingency or emergency accounts.

The plan calls for major increases for the departments of Commerce, Education, and HHS, as well as the Environmental Protection Agency. Each would receive a boost of more than 20%. HHS is \$133.7 billion (up from \$108.6 billion enacted in 2021), Veterans Affairs is \$113.1 billion (up from \$104.6 billion enacted in 2021), Education is \$102.8 billion (up from \$73 billion enacted in 2021), and State and International Programs is \$63.5 billion (up from \$56.7 billion enacted in 2021).

Visit <u>bgov.com</u> to stay up to date on contracting analysis and opportunities as they develop throughout fiscal 2021 and beyond.

BGOV200 Contributors:

Kevin Brancato, Head of Product, Bloomberg Government

Igor Bychkov, Senior Software Engineer, Bloomberg LP

Johnnie Campos, Senior Research Analyst, Bloomberg Government

David Christ, Associate Data Scientist, Bloomberg Government

Chris Cornillie, Federal Market Analyst, Bloomberg Government

Laura Criste, Federal Market Analyst, Bloomberg Government

Jeremy Fields, Associate Data Scientist, Bloomberg Government

Nick Hargreaves, Research Analysis Supervisor, Bloomberg Government

Stephanie Hsu, Senior Research Analyst, Bloomberg Government

Cameron Leuthy, Senior Budget Analyst, Bloomberg Government

Annemarie Lyons, Market Data Analyst, Bloomberg LP

Jessica McClure, Senior Research Analyst, Bloomberg Government

Aaron Saidi, Research Analyst, Bloomberg Government

Daniel Snyder, Director, Government Contracts Analysis, Bloomberg Government

Donald Thomas, Vice President & General Manager, Bloomberg Government

Timothy Yeaney, Director, Product Data, Bloomberg Government



The Rankings.

Bloomberg Government presents the top federal contractors of fiscal 2020.

Select a company name from the list to jump to their profile.

ockheed Martin Corp.	1 2	1		
	2	1	\$75,807,834,394	17
Raytheon Co.	_	6	\$28,107,094,442	18
General Dynamics Corp.	3	3	\$25,602,906,923	19
Boeing Co.	4	2	\$23,050,597,731	20
Northrop Grumman Corp.	5	4	\$14,721,769,620	21
Analytic Services Inc.	6	21	\$10,662,156,448	22
McKesson Corp.	7	7	\$10,096,388,108	23
eidos Holdings Inc.	8	8	\$9,142,966,831	24
riWest Healthcare Alliance Corp.	9	42	\$8,940,594,453	25
luntington Ingalls Industries Inc.	10	9	\$8,062,693,496	26
3Harris Technologies Inc.	11	10	\$7,306,646,569	27
lumana Inc.	12	11	\$6,922,465,867	28
BAE Systems plc	13	12	\$6,683,375,694	29
doneywell International Inc.	14	13	\$6,642,363,701	30
Booz Allen Hamilton Holding Corp.	15	15	\$5,584,036,340	31
Fluor Corp.	16	14	\$5,182,786,759	32
cience Applications International Corp.	17	16	\$5,109,735,681	33
General Electric Co.	18	17	\$4,995,228,852	34
Battelle Memorial Institute	19	29	\$3,386,564,889	35
CACI International Inc.	20	26	\$3,242,255,153	36
acobs Engineering Group Inc.	21	24	\$3,242,050,723	37
ADS Inc.	22	22	\$3,227,979,558	38
Centene Corp.	23	23	\$3,102,094,282	39
riad National Security LLC	24	20	\$3,056,087,935	40
Consolidated Nuclear Security LLC	25	32	\$2,873,860,161	41
California Institute of Technology	26	25	\$2,833,431,141	42
Perspecta Inc.	27	30	\$2,789,560,442	43
Bechtel Group Inc.	28	28	\$2,691,003,795	44
Amentum Parent Holdings LLC	29	103,839	\$2,636,352,592	45
CBR Inc.	30	27	\$2,633,044,313	46
Deloitte Touche Tohmatsu Ltd.	31	34	\$2,619,906,597	47
isher Sand & Gravel Co.	32	5,818	\$2,546,638,259	48

Company	Ranking	Previous Year Ranking	Contracts	Page
Oshkosh Corp.	33	31	\$2,541,131,442	49
Lawrence Livermore National Security LLC	34	35	\$2,380,838,076	50
General Atomics Technologies Corp.	35	18	\$2,357,212,103	51
Accenture plc	36	40	\$2,338,327,691	52
Chemonics International Inc.	37	48	\$2,264,282,461	53
UT-Battelle LLC	38	37	\$2,251,248,890	54
Moderna Inc.	39		\$2,210,592,768	55
AmerisourceBergen Corp.	40	33	\$2,195,659,184	56
Textron Inc.	41	39	\$2,161,721,145	57
DynCorp International Inc.	42	36	\$2,155,685,789	58
Dell Technologies Inc.	43	61	\$2,083,834,750	59
The Johns Hopkins Health System Corp.	44	43	\$2,062,604,673	60
Bell-Boeing Joint Project Office	45	44	\$1,968,790,251	61
Sierra Nevada Corp.	46	49	\$1,909,917,762	62
Merck & Co. Inc.	47	50	\$1,899,178,254	63
MITRE Corp.	48	47	\$1,794,384,682	64
Leonardo SpA	49	45	\$1,781,895,783	65
Vectrus Inc.	50	58	\$1,696,643,861	66
PAE Inc.	51	38	\$1,620,071,634	67
Savannah River Nuclear Solutions LLC	52	53	\$1,620,037,365	68
Federal Resources Supply Co.	53	169	\$1,502,804,255	69
United Launch Alliance LLC	54	41	\$1,384,536,082	70
University of California	55	54	\$1,374,909,443	71
Arctic Slope Regional Corp.	56	51	\$1,369,969,414	72
GlaxoSmithKline Plc	57	71	\$1,299,355,142	73
Verizon Communications Inc.	58	76	\$1,282,662,665	74
Emergent BioSolutions Inc.	59	90	\$1,269,640,257	75
Parsons Corp.	60	57	\$1,261,331,423	76
Maximus Inc.	61	164	\$1,257,357,777	77
Bfbc LLC	62	135	\$1,253,149,995	78
Akima LLC	63	85	\$1,249,146,565	79
Rolls-Royce Holdings plc	64	59	\$1,190,838,847	80
Carahsoft Technology Corp.	65	84	\$1,180,566,181	81
FedEx Corp.	66	60	\$1,177,808,161	82
Pfizer Inc.	67	69	\$1,167,526,131	83
AT&T Inc.	68	78	\$1,166,899,227	84
Space Exploration Technologies Corp.	69	56	\$1,152,682,124	85
Aerospace Corp.	70	66	\$1,126,801,094	86
Massachusetts Institute of Technology	71	63	\$1,126,602,283	87
Environmental Chemical Corp./Burlingame CA	72	136	\$1,113,983,010	88
International Business Machines Corp.	73	64	\$1,112,058,199	89
Southwest Valley Constructors Co.	74	46	\$1,111,856,309	90

Company	Ranking	Previous Year Ranking	Contracts	Page
Cerner Corp.	75	79	\$1,100,698,373	91
ManTech International Corp.	76	67	\$1,086,398,280	92
UChicago Argonne LLC	77	70	\$1,079,546,668	93
Serco Group plc	78	86	\$1,027,534,758	94
CGI Group Inc.	79	74	\$1,017,747,090	95
Sanofi	80	98	\$1,002,403,687	96
M1 Support Services LP	81	72	\$986,353,079	97
Alion Science & Technology Corp.	82	68	\$984,869,055	98
Hensel Phelps Construction Co.	83	81	\$957,364,246	99
Koninklijke Philips NV	84	319	\$911,878,855	100
Geo Group Inc.	85	77	\$906,711,061	101
Saltchuk Resources Inc.	86	333	\$866,010,295	102
Washington River Protection Solutions LLC	87	88	\$856,707,807	103
Tetra Tech Inc.	88	82	\$849,611,011	104
CDW Corp.	89	62	\$834,442,626	105
Fincantieri SpA	90	1,312	\$826,530,976	106
Johnson & Johnson	91	473	\$812,395,518	107
Vertex Aerospace LLC	92	75	\$811,802,694	108
UnitedHealth Group Inc.	93	91	\$810,895,060	109
Constellis Holdings LLC	94	73	\$810,641,602	110
<u>AECOM</u>	95	19	\$802,548,820	111
Sullivan Land Services Ltd.	96	55	\$800,802,077	112
RER Solutions Inc.	97	1,639	\$783,887,992	113
Microsoft Corp.	98	87	\$781,487,220	114
Aerojet Rocketdyne Holdings Inc.	99	111	\$775,023,143	115
Patriot Team	100	89	\$725,893,791	116
Whiting-Turner Contracting Co.	101	159	\$707,227,774	117
Brookhaven Science Associates LLC	102	103	\$699,912,101	118
Canadian Commercial Corp.	103	104	\$697,718,432	119
Cardinal Health Inc.	104	97	\$696,644,213	120
Cigna Corp.	105	95	\$691,281,356	121
Viasat Inc.	106	121	\$686,837,311	122
General Motors Co.	107	218	\$674,056,023	123
Vigor Industrial LLC	108	110	\$660,774,400	124
BL Harbert International LLC	109	65	\$659,002,835	125
BP Plc	110	83	\$655,378,785	126
Mission Support and Test Services LLC	111	117	\$650,177,543	127
Georgia Tech Research Corp.	112	123	\$640,961,796	128
Regeneron Pharmaceuticals Inc.	113	346	\$638,387,487	129
Fermi Research Alliance LLC	114	106	\$630,753,827	130
Coins 'N Things Inc.	115	337	\$628,998,632	131
WS Darley & Co.	116	131	\$616,862,055	132

Company	Ranking	Previous Year Ranking	Contracts	Page
Day & Zimmermann Group Inc.	117	100	\$616,433,906	133
Lumen Technologies Inc.	118	213	\$614,266,436	134
Chenega Corp.	119	119	\$613,504,988	135
<u>Cherokee Nation</u>	120	856	\$609,431,669	136
Securitas AB	121	102	\$603,323,364	137
Parkdale Advanced Materials Inc.	122		\$599,407,019	138
Hamilton Medical Inc.	123	8,478	\$590,490,719	139
WPP plc	124	134	\$586,266,160	140
Thermo Fisher Scientific Inc.	125	380	\$585,125,681	141
Alliance for Sustainable Energy LLC	126	128	\$574,709,762	142
FCN Inc.	127	127	\$566,933,020	143
ICF International Inc.	128	115	\$566,204,274	144
Sunshine Minting Inc.	129	255	\$559,182,694	145
<u>3M Co.</u>	130	491	\$556,624,017	146
A-Mark Precious Metals Inc.	131	295	\$555,920,700	147
Crowley Maritime Corp.	132	94	\$554,598,046	148
Mythics Inc.	133	120	\$544,408,122	149
AP Moeller - Maersk A/S	134	116	\$534,446,182	150
Torch Technologies Inc.	135	122	\$531,506,944	151
Asahi Kasei Corp.	136	673	\$528,545,083	152
BAH - ICM JV	137		\$524,416,900	153
T-Rex Solutions LLC	138	148	\$523,992,348	154
Hanesbrands Inc.	139		\$523,492,000	155
Veterans Evaluation Services Inc.	140	187	\$521,094,008	156
ThunderCat Technology LLC	141	154	\$516,485,002	157
Ford Motor Co.	142	152	\$511,294,060	158
ASGN Inc.	143	138	\$506,595,231	159
AM General LLC	144	80	\$504,560,233	160
Cubic Corp.	145	105	\$504,391,289	161
Guidehouse LLP	146	166	\$503,322,364	162
Four Points Technology LLC	147	190	\$501,471,842	163
Blue Cross & Blue Shield of South Carolina	148	140	\$501,323,125	164
Eastern Shipbuilding Group Inc.	149	11,040	\$500,735,998	165
AAR Corp.	150	93	\$500,307,836	166
AstraZeneca plc	151	4,996	\$495,717,793	167
Stanford University	152	112	\$492,726,703	168
Great Lakes Dredge & Dock Co.	153	107	\$490,481,285	169
World Wide Technology Holding Co.	154	109	\$484,815,768	170
V3Gate LLC	155	291	\$483,071,033	171
Airbus Group SE	156	141	\$477,752,260	172
Defense Systems and Solutions	157	196	\$477,061,973	173
Iron Bow Technologies LLC	158	129	\$472,879,674	174

Company	Ranking	Previous Year Ranking	Contracts	Page
The Charles Stark Draper Laboratory Inc.	159	139	\$469,748,135	175
Clark Enterprises Inc.	160	137	\$467,504,992	176
Peraton Inc.	161	108	\$463,702,973	177
Chugach Alaska Corp.	162	118	\$461,441,062	178
Research Triangle Institute	163	125	\$461,177,798	179
Phillips 66	164	234	\$459,299,852	180
Siemens AG	165	124	\$458,460,384	181
Raytheon Lockheed Martin Javelin JV	166	206	\$448,432,128	182
Weeks Marine Inc.	167	264	\$447,783,156	183
AeroVironment Inc.	168	446	\$444,251,902	184
Afognak Native Corp.	169	147	\$440,458,655	185
Lummus Technology Holdings V LLC	170	200	\$435,431,024	186
Development Alternatives Inc.	171	142	\$432,068,913	187
US Foods Holding Corp.	172	133	\$429,105,655	188
Highmark Health	173	149	\$429,095,744	189
Abbott Laboratories	174	503	\$423,016,238	190
Walsh Federal LLC	175	493	\$419,644,051	191
Archer Western Federal JV	176	1,134	\$415,484,232	192
Clairvest Group Inc.	177	1,409	\$405,451,842	193
Consortium Management Group Inc.	178	92	\$402,407,831	194
Minburn Technology Group LLC	179	245	\$399,393,194	195
Gilbane Inc.	180	365	\$397,390,389	196
Management & Training Corp.	181	227	\$393,199,502	197
Caddell Construction Co. Inc.	182	132	\$392,375,027	198
Abt Associates Inc.	183	184	\$391,118,669	199
<u>Vyaire Holding Co.</u>	184	37,016	\$391,057,423	200
Smartronix Inc.	185	114	\$386,693,337	201
DCS Corp.	186	176	\$386,569,324	202
Corrections Corp. of America	187	113	\$385,663,741	203
Columbia Helicopters Inc.	188	223	\$384,123,444	204
Manson Construction Co.	189	242	\$377,588,209	205
Martin's Point Health Care Inc.	190	162	\$375,063,167	206
Palantir Technologies Inc.	191	348	\$374,752,462	207
Cisco Systems Inc.	192	195	\$373,224,919	208
Michael Baker International LLC	193	216	\$373,220,268	209
Danaher Corp.	194	276	\$371,496,792	210
Global Medical Response Inc.	195	576	\$367,768,447	211
Ball Corp.	196	185	\$366,196,667	212
Anham FZCO	197	130	\$362,030,320	213
New Tech Solutions Inc.	198	231	\$361,422,595	214
Phlow Corp.	199		\$360,284,722	215
Owens & Minor Inc.	200	219	\$358,719,174	216

Federal intel you need to succeed, all in one place.

Discover, research, qualify, and manage the contracting opportunities you care about.

Subscribe and receive:

A database of 31+ million data points

Competitive intelligence on contracts, task orders, SOWs, and more

Forward-looking budget analysis and alerts

Save time with opportunities sent directly to your inbox

Access to mission and program points of contact

Pinpoint teaming partners, procurement officers, and more

Expert human analysis and AI-powered tools

Leverage industry analysis and market trends in your bid-to-win strategy

Exclusive Salesforce integration

The only business development solution with Salesforce built in

Learn more at about.bgov.com/government-contracting

Bloomberg Government

Lockheed Martin Corp.

Headquarters: Bethesda, MD, United States

Type: Public

Total revenue: \$53.7 billion Market cap: \$120.2 billion

2020 federal contracts: \$75.8 billion

Prior BGOV200 rank: 1

Lockheed Martin Corp. is a global security company that primarily researches, designs, develops, manufactures, and integrates advanced technology products and services. The company's businesses span space, telecommunications, electronics, information and services, aeronautics, energy, and systems integration.

Age	ency / Department Ranking	FY 2020 Contracts	Prior Rank
1	Department of Defense	\$74.2 billion	1
1	Defense: Navy	\$42.2 billion	1
1	Defense: Air Force	\$16.1 billion	2
1	Defense: Army	\$11.3 billion	1
2	Defense: Missile Defense Agency	\$3 billion	1
4	National Aeronautics and Space Administration	\$1.3 billion	3
1	Defense: US Special Operations Command	\$953.3 million	1
13	Defense: Defense Logistics Agency	\$338.6 million	11
1	Defense: Defense Advanced Research Projects Agency	\$326.2 million	1
48	Homeland Security Department	\$94.8 million	21
11	General Services Administration	\$66.4 million	n/a
15	Commerce Department	\$56.8 million	8
1	Defense: Space Development Agency	\$18.4 million	n/a
135	Energy Department	\$4.7 million	1009
317	Transportation Department	\$2.7 million	124
15	Defense: Defense Contract Management Agency	\$2.6 million	19

	BGOV200 Change
1	No change
1	No change
2	↑1
1	No change
1	↓1
3	↓1
1	No change
11	↓ 2
1	No change
21	↓27
n/a	n/a
8	↓ 7
n/a	n/a
1009	↑874
124	↓193
19	↑4

Category Ranking All Federal Contract	ts
Aircraft, Ships, Subs and Land Combat Vehicles	#1
Equipment-Related Services	#1
Weapons & Ammunition	#1
Electronic and Comm Equipment	#2
Research & Development	#2
Transportation and Logistics Services	#2
Sustainment Supplies and Equipment	#4
Industrial Products and Services	#5
Electronic Comm Services	#7
Professional Services	#12
Miscellaneous Supplies and Equipment	#19
Information Technology	#37
Human Capital	#69
Office Management	#163
Facilities and Construction	#271

Raytheon Co.

Headquarters: Waltham, MA, United States

Type: Public

Total revenue: \$56.5 billion Market cap: \$116.3 billion

2020 federal contracts: \$28.1 billion

Prior BGOV200 rank: 6

Raytheon Technologies Corporation operates as an aircraft manufacturing company. The company focuses on technology offerings and engineering teams to deliver innovative solutions such as aero structures, avionics, interiors, mechanical systems, mission systems, aircraft engines, power and control systems, radars, software, and other products.

Age	ency / Department Ranking	FY 2020 Contracts	
2	Department of Defense	\$27.4 billion	5
3	Defense: Navy	\$10.5 billion	4
1	Defense: Missile Defense Agency	\$6.1 billion	n
3	Defense: Air Force	\$6 billion	5
4	Defense: Army	\$3.8 billion	4
14	Defense: Defense Logistics Agency	\$336.8 million	1
2	Defense: Defense Advanced Research Projects Agency	\$267.3 million	2
5	Transportation Department	\$230 million	2
18	National Aeronautics and Space Administration	\$201.6 million	2
6	Defense: US Special Operations Command	\$170.6 million	1
8	Commerce Department	\$126.6 million	1
64	Homeland Security Department	\$63.5 million	8
68	Veterans Affairs Department	\$50.6 million	9
22	Defense: Defense Information Systems Agency	\$41.4 million	n
79	Justice Department	\$20.2 million	2
3	Defense: Space Development Agency	\$15.5 million	n
26	Defense: Defense Threat Reduction Agency	\$8.6 million	1
6	Defense: Defense Contract Management Agency	\$8 million	1
106	Energy Department	\$7.3 million	1
132	General Services Administration	\$7.1 million	1
265	State Department	\$3.5 million	4
17	Smithsonian Institution	\$3.2 million	1
213	Treasury Department	\$2.6 million	2
122	Environmental Protection Agency	\$1.6 million	1

	GOV200 Change
5	↑ 3
4	↑1
n/a	n/a
5	↑2
46	↑42
13	↓1
21	↑19
22	↑17
22	↑4
18	↑12
154	↑146
89	↑25
96	↑28
n/a	n/a
232	↑153
n/a	n/a
149	↑123
127	↑121
191	↑85
191	↑59
475	↑210
17	No change
231	↑18
114	↓8

Category Ranking All Federal Contract	ts
Electronic and Comm Equipment	#1
Sustainment Supplies and Equipment	#1
Equipment-Related Services	#2
Weapons & Ammunition	#2
Information Technology	#4
Research & Development	#5
Professional Services	#8
Industrial Products and Services	#9
Aircraft, Ships, Subs and Land Combat Vehicles	#22
Human Capital	#26
Electronic Comm Services	#30
Facilities and Construction	#62
Clothing, Textiles and Subsistence	#98
Transportation and Logistics Services	#113
Miscellaneous Supplies and Equipment	#138

General Dynamics Corp.

Headquarters: Reston, VA, United States

Type: Public

Total revenue: \$36.1 billion Market cap: \$53 billion

2020 federal contracts: \$25.6 billion

Prior BGOV200 rank: 3

General Dynamics Corp. is a diversified defense company. The company offers a broad portfolio of products and services in business aviation; combat vehicles; weapons systems and munitions; shipbuilding design and construction; and information systems, technologies, and services.

Age	ncy / Department Ranking	FY 2020 Contracts		BGOV200 Change
		Contracts	Nalik	Change
3	Department of Defense	\$22.6 billion	3	No change
2	Defense: Navy	\$16.6 billion	2	No change
3	Defense: Army	\$4.3 billion	2	↓1
11	Defense: Air Force	\$958.4 million	12	↑1
9	Health and Human Services Department	\$705.6 million	2	↓ 7
1	Commerce Department	\$590.9 million	2	↑1
3	State Department	\$444.5 million	3	No change
6	Homeland Security Department	\$422.4 million	2	↓ 4
3	Defense: Defense Information Systems Agency	\$216.3 million	6	↑ 3
6	Transportation Department	\$205.6 million	5	↓1
7	Defense: US Special Operations Command	\$161 million	6	↓1
28	Veterans Affairs Department	\$126.5 million	35	↑ 7
1	Environmental Protection Agency	\$105.8 million	1	No change
27	National Aeronautics and Space Administration	\$105.5 million	20	↓ 7
17	Justice Department	\$79.1 million	14	↓ 3
81	Defense: Defense Logistics Agency	\$69.7 million	51	↓30
18	Defense: Defense Health Agency	\$66 million	16	↓ 2
7	Defense: Defense Advanced Research Projects Agency	\$61.4 million	8	↑1
20	Education Department	\$47.4 million	11	↓9
1	Securities and Exchange Commission	\$45.9 million	1	No change
8	Interior Department	\$32.1 million	11	↑3
28	General Services Administration	\$31.7 million	42	↑14
64	Energy Department	\$19 million	57	↓ 7
47	Treasury Department	\$17 million	30	↓17
32	Defense: Missile Defense Agency	\$16.2 million	25	↓ 7

Category Ranking All Federal Contrac	ts
Electronic Comm Services	#1
Information Technology	#1
Aircraft, Ships, Subs and Land Combat Vehicles	#2
Human Capital	#3
Equipment-Related Services	#4
Weapons & Ammunition	#5
Professional Services	#6
Electronic and Comm Equipment	#9
Sustainment Supplies and Equipment	#17
Transportation and Logistics Services	#17
Industrial Products and Services	#21
Research & Development	#21
Security and Protection	#26
Facilities and Construction	#215
Miscellaneous Supplies and Equipment	#487

Boeing Co.

Headquarters: Chicago, IL, United States

Type: Public

Total revenue: \$101.1 billion Market cap: \$176.3 billion

2020 federal contracts: \$23.0 billion

Prior BGOV200 rank: 2

The Boeing Co. develops, produces, and markets commercial jet aircraft, as well as providing related support services to the commercial airline industry worldwide. The company also researches, develops, produces, modifies, and supports information, space, and defense systems, including military aircraft, helicopters, and space and missile systems.

Age	ency / Department Ranking	FY 2020 Contracts
4	Department of Defense	\$21.5 billion
4	Defense: Navy	\$9.7 billion
2	Defense: Air Force	\$7.2 billion
7	Defense: Army	\$2.4 billion
2	National Aeronautics and Space Administration	\$1.5 billion
3	Defense: Missile Defense Agency	\$1 billion
5	Defense: Defense Logistics Agency	\$722.4 million
2	Defense: US Special Operations Command	\$350.6 million
22	Defense: Defense Advanced Research Projects Agency	\$21.6 million
3	Defense: Defense Contract Management Agency	\$21.4 million
203	Homeland Security Department	\$16.7 million
3	Defense: Defense Contract Audit Agency	\$4.2 million
428	Justice Department	\$2.5 million

_	BGOV200 Change
2	↓2
3	↓1
1	↓1
4	↓3
2	No change
2	↓1
7	↑2
2	No change
2	↓20
4	↑1
182	↓21
n/a	n/a
327	↓101

Category Ranking All Federal Contract	ts
Sustainment Supplies and Equipment	#2
Equipment-Related Services	#3
Weapons & Ammunition	#3
Aircraft, Ships, Subs and Land Combat Vehicles	#4
Professional Services	#4
Research & Development	#4
Electronic and Comm Equipment	#13
Industrial Products and Services	#15
Electronic Comm Services	#23
Transportation and Logistics Services	#27
Information Technology	#72
Miscellaneous Supplies and Equipment	#125
Travel and Lodging	#159
Office Management	#258

Northrop Grumman Corp.

Headquarters: Falls Church, VA, United States

Type: Public

Total revenue: \$36.7 billion Market cap: \$49.6 billion

2020 federal contracts: \$14.7 billion

Prior BGOV200 rank: 4

Northrop Grumman Corporation is a global security company. The company provides systems, products, and solutions in aerospace, electronics, information systems, and technical services. Northrop Grumman serves government and commercial customers worldwide.

Age	ncy / Department Ranking	FY 2020 Contracts		BGOV200 Change
5	Department of Defense	\$12.7 billion	4	↓1
4	Defense: Air Force	\$4.8 billion	3	↓1
6	Defense: Navy	\$4.3 billion	6	No change
5	Defense: Army	\$2.7 billion	3	↓ 2
3	National Aeronautics and Space Administration	\$1.4 billion	4	↑1
4	Defense: Missile Defense Agency	\$409.6 million	3	↓1
1	Social Security Administration	\$261.5 million	1	No change
56	Health and Human Services Department	\$132.9 million	32	↓24
38	Homeland Security Department	\$115 million	28	↓10
3	Defense: Defense Advanced Research Projects Agency	\$110.7 million	7	↑4
67	Defense: Defense Logistics Agency	\$81.9 million	49	↓18
8	Defense: Defense Information Systems Agency	\$81.7 million	14	↑ 6
19	Treasury Department	\$67 million	17	↓ 2
3	Defense: Defense Human Resources Activity	\$52.9 million	5	↑2
44	State Department	\$41.8 million	37	↓ 7
28	Transportation Department	\$32.9 million	34	↑ 6
4	Defense: US Transportation Command	\$12.9 million	4	No change
53	Defense: US Special Operations Command	\$11.6 million	111	↑58
4	Defense: Space Development Agency	\$10.6 million	n/a	n/a
23	Defense: Defense Threat Reduction Agency	\$10.2 million	21	↓ 2
130	Justice Department	\$9.6 million	97	↓33
1	Commodity Futures Trading Commission	\$9.4 million	1	No change
9	Defense: Defense Contract Management Agency	\$4.9 million	25	↑16
13	Defense: National Geospatial-Intelligence Agency	\$4.8 million	4	↓ 9
220	Commerce Department	\$3.3 million	617	↑397

Category Ranking All Federal Contract	ts
Human Capital	#1
Electronic and Comm Equipment	#3
Weapons & Ammunition	#4
Equipment-Related Services	#6
Research & Development	#6
Sustainment Supplies and Equipment	#6
Professional Services	#7
Aircraft, Ships, Subs and Land Combat Vehicles	#8
Industrial Products and Services	#8
Transportation and Logistics Services	#10
Information Technology	#11
Electronic Comm Services	#21
Facilities and Construction	#27
Miscellaneous Supplies and Equipment	#30
Security and Protection	#210



Analytic Services Inc.

Headquarters: Falls Church, VA, United States

Type: Private

Total revenue: \$79.5 million Market cap: \$0 million

2020 federal contracts: \$10.6 billion

Prior BGOV200 rank: 21

Analytic Services Inc. operates as a nonprofit organization. The organization offers program management, decision support, acquisition analysis, plan development, policy, strategy, and implementation services.

Age	ency / Department Ranking	FY 2020 Contracts
6	Department of Defense	\$10.6 billion
2	Defense: Army	\$9.9 billion
27	Defense: Air Force	\$344.2 million
66	Defense: Navy	\$184.5 million
7	Defense: Defense Threat Reduction Agency	\$36.7 million
127	Homeland Security Department	\$31.2 million
10	Defense: Washington Headquarters Services	\$16.7 million
139	Defense: Defense Advanced Research Projects Agency	\$2.1 million

	GOV200 Change
14	↑8
5	↑3
25	↓ 2
93	↑27
n/a	n/a
278	↑151
217	↑207
77	↓62

Category Ranking All Federal Contracts	
Research & Development	#1
Professional Services	#236
Weapons & Ammunition	#472

McKesson Corp.

Headquarters: Irving, TX, United States

Type: Public

Total revenue: \$214.3 billion Market cap: \$27.9 billion

2020 federal contracts: \$10.0 billion

Prior BGOV200 rank: 7

McKesson Corp. distributes pharmaceuticals, medical-surgical supplies, and health and beauty care products throughout North America. The company also develops, implements, and supports software that facilitates the integration of data throughout the health enterprise. In addition, McKesson offers analytics, care management, and patient solutions for payers.

Ag	ency / Department Ranking	FY 2020 Contracts
2	Veterans Affairs Department	\$6.6 billion
17	Department of Defense	\$2.9 billion
2	Defense: Defense Logistics Agency	\$2.8 billion
13	Health and Human Services Department	\$604 million
75	Justice Department	\$21.5 million
49	Defense: Defense Health Agency	\$17.7 million
9	Peace Corps	\$1.2 million

	BGOV200 Change
1	↓1
20	↑3
2	No change
12	↓1
12	↓63
41	↓8
6	↓ 3

Category Ranking All Federal Contracts		
Medical	#1	
Transportation and Logistics Services	#31	
Industrial Products and Services	#283	
Information Technology	#475	

Leidos Holdings Inc.

Headquarters: Reston, VA, United States

Type: Public

Total revenue: \$12.2 billion Market cap: \$13.4 billion

2020 federal contracts: \$9.1 billion

Prior BGOV200 rank: 8

Leidos Holdings, Inc. provides scientific, engineering, systems integration, and technical services and solutions. The company provides its services in the areas of national security, engineering, and health.

Age	ency / Department Ranking	FY 2020 Contracts	_	BGOV200 Change	C A
13	Department of Defense	\$3.7 billion	11	↓ 2	Inf
2	Health and Human Services Department	\$1.5 billion	3	↑1	Ele
16	Defense: Army	\$1 billion	16	No change	Ed
4	Veterans Affairs Department	\$1 billion	3	↓1	Re
12	Defense: Air Force	\$867.1 million	16	↑ 4	De
1	Transportation Department	\$803.2 million	1	No change	Pr
4	Defense: Defense Health Agency	\$587.4 million	3	↓1	Se
1	Defense: Defense Information Systems Agency	\$512.4 million	1	No change	36
4	Homeland Security Department	\$492.1 million	4	No change	Me
19	Energy Department	\$487.3 million	17	↓ 2	Fa
28	Defense: Navy	\$427.2 million	29	↑1	Co
10	National Aeronautics and Space Administration	\$401.3 million	24	↑14	W
1	National Science Foundation	\$234.2 million	1	No change	
3	Social Security Administration	\$154.7 million	2	↓1	Sı an
8	Justice Department	\$137.3 million	7	↓1	Н
76	Defense: Defense Logistics Agency	\$74.1 million	81	↑ 5	
4	Defense: Defense Threat Reduction Agency	\$66.3 million	4	No change	Ele Se
8	Defense: Defense Advanced Research Projects Agency	\$59.9 million	11	↑3	Inc
7	Housing and Urban Development Department	\$46 million	9	↑2	Se
27	Treasury Department	\$35.9 million	18	↓ 9	Ed
36	Commerce Department	\$26.7 million	30	↓ 6	Se
1	Federal Trade Commission	\$25.7 million	1	No change	Tr. Lo
1	Nuclear Regulatory Commission	\$22.5 million	1	No change	CI
28	Defense: Missile Defense Agency	\$20 million	100	↑72	Su
22	Environmental Protection Agency	\$15.9 million	20	↓ 2	

Category Ranking All Federal Contract	ts
Information Technology	#2
Electronic and Comm Equipment	#7
Research & Development	#8
Professional Services	#9
Security and Protection	#9
Medical	#11
Facilities and Construction	#12
Weapons & Ammunition	#20
Sustainment Supplies and Equipment	#21
Human Capital	#23
Electronic Comm Services	#37
Industrial Products and Services	#77
Equipment-Related Services	#126
Transportation and Logistics Services	#252
Clothing, Textiles and Subsistence	#426



TriWest Healthcare Alliance Corp.

Headquarters: Phoenix, AZ, United States

Type: Private

Total revenue: \$80 million

Market cap: n/a

2020 federal contracts: \$8.9 billion

Prior BGOV200 rank: 42

TriWest Healthcare Alliance Corp. provides insurance services. The company offers health care, dental, vision, life, and disability insurance plans, as well as rendering access to behavioral health, crisis management, and counseling services for military families and veterans.

A	gency / Department Ranking	FY 2020 Contracts		or BGOV200 nk Change	Category Ran All Federal Co	
1	Veterans Affairs Department	\$8.9 billion	2	↑1	Medical	#2

Huntington Ingalls Industries Inc.

Headquarters: Newport News, VA, United States

Type: Public

Total revenue: \$8.1 billion Market cap: \$11.3 billion

2020 federal contracts: \$8.0 billion

Prior BGOV200 rank: 9

Huntington Ingalls Industries Inc. (HII) designs, builds, and maintains nuclear and non-nuclear ships for the U.S. Navy and Coast Guard. The company also provides aftermarket services for military ships worldwide. HII has two primary business divisions: Newport News Shipbuilding and Ingalls Shipbuilding.

Age	ency / Department Ranking	FY 2020 Contracts
7	Department of Defense	\$8 billion
5	Defense: Navy	\$7.8 billion
58	Defense: Air Force	\$145.6 million
289	Defense: Army	\$41.7 million
9	Defense: Defense Threat Reduction Agency	\$33.8 million
32	Defense: US Special Operations Command	\$20.1 million
263	Homeland Security Department	\$12.7 million
81	Commerce Department	\$11.2 million
42	Education Department	\$8.8 million
173	Defense: Defense Information Systems Agency	\$2.4 million

	BGOV200 Change
6	↓1
5	No change
55	↓3
143	↓146
13	↑ 4
26	↓ 6
1	↓262
82	↑1
37	↓ 5
95	↓78

Category Ranking All Federal Contrac	ts
Aircraft, Ships, Subs and Land Combat Vehicles	#3
Equipment-Related Services	#14
Weapons & Ammunition	#45
Professional Services	#64
Sustainment Supplies and Equipment	#104
Information Technology	#116
Research & Development	#121
Human Capital	#138
Transportation and Logistics Services	#161
Electronic and Comm Equipment	#253

L3Harris Technologies Inc.

Headquarters: Melbourne, FL, United States

Type: Public

Total revenue: \$18.1 billion Market cap: \$38.3 billion

2020 federal contracts: \$7.3 billion

Prior BGOV200 rank: 10

L3Harris Technologies Inc. is an aerospace and defense technology innovator. The Company designs, develops, and manufactures radio communications products and systems, including single channel ground and airborne radio systems. L3Harris Technologies provides advanced defense and commercial technologies across air, land, sea, space, and cyber domains.

Age	ency / Department Ranking	FY 2020 Contracts
10	Department of Defense	\$6.4 billion
5	Defense: Air Force	\$3.2 billion
11	Defense: Navy	\$1.4 billion
10	Defense: Army	\$1.4 billion
3	Transportation Department	\$648 million
4	Defense: US Special Operations Command	\$252.6 million
11	Commerce Department	\$94 million
11	Defense: Missile Defense Agency	\$85.1 million
32	National Aeronautics and Space Administration	\$82.7 million
62	Homeland Security Department	\$64.4 million
111	Defense: Defense Logistics Agency	\$45.7 million
25	Defense: Defense Advanced Research Projects Agency	\$19.7 million
23	Interior Department	\$19.7 million
15	Defense: National Geospatial-Intelligence Agency	\$2.5 million
16	Defense: National Security Agency	\$1.3 million

Prior BGOV200 Rank Change 8 ↓2 4 1 13 ↑2 10 No change 2 ↓1 4 No change **↓7** 12 1↑ 26 ↓6 30 **↓32** 66 **↓45** 25 No change ↑781 13 ↓10

Category Ranking All Federal Contrac	ts
nformation Technology	#3
Electronic and Comm Equipment	#4
Electronic Comm Services	#5
Sustainment Supplies and Equipment	#8
Weapons & Ammunition	#9
Equipment-Related Services	#12
Professional Services	#14
Aircraft, Ships, Subs and Land Combat Vehicles	#16
Fransportation and ∟ogistics Services	#16
Human Capital	#18
Research & Development	#20
ndustrial Products and Services	#27
Miscellaneous Supplies and Equipment	#27
Security and Protection	#70
Facilities and	#512

Humana Inc.

Headquarters: Louisville, KY, United States

Type: Public

Total revenue: \$56.9 billion Market cap: \$48.3 billion

2020 federal contracts: \$6.9 billion

Prior BGOV200 rank: 11

Humana Inc. is a managed health care company with medical members located in the U.S. including Puerto Rico. The company offers coordinated health care through health maintenance organizations, preferred provider organizations, point-of-service plans, and administrative services products. Humana offers its products to employer groups, government-sponsored plans, and individuals.

Ag	ency / Department Ranking	FY 2020 Contracts
8	Department of Defense	\$6.9 billion
1	Defense: Defense Health Agency	\$6.9 billion

	or BGOV200 nk Change	Category Ranking All Federal Contra	cts
7	↓1	Medical	#3
1	No change		

BAE Systems PLC

Headquarters: London, United Kingdom

Type: Public

Total revenue: \$22.4 billion Market cap: \$27 billion

2020 federal contracts: \$6.6 billion

Prior BGOV200 rank: 12

BAE Systems Plc develops, delivers, and supports advanced defense, and aerospace systems. The group manufactures military aircraft, surface ships, submarines, radar, avionics, communications, electronics, and guided weapon systems.

Age	ncy / Department Ranking	FY 2020 Contracts		or BO nk O
9	Department of Defense	\$6.6 billion	9	Ν
7	Defense: Navy	\$3 billion	7	١
6	Defense: Army	\$2.6 billion	8	1
14	Defense: Air Force	\$791.3 million	8	\downarrow
74	Defense: Defense Logistics Agency	\$77.2 million	75	1
9	Defense: Defense Advanced Research Projects Agency	\$53.9 million	3	\downarrow
41	Justice Department	\$44.8 million	28	\downarrow
108	Homeland Security Department	\$35.4 million	140	1
46	Labor Department	\$9.3 million	32	\downarrow
7	Defense: Virginia Contracting Activity	\$4.1 million	7	١
190	Treasury Department	\$2.9 million	166	1
35	Pension Benefit Guaranty Corporation	\$2.9 million	40	1
129	Defense: US Special Operations Command	\$2.1 million	126	1
418	National Aeronautics and Space Administration	\$1.7 million	1010) ↑
20	Defense: National Security Agency	\$1.1 million	13	J

	BGOV200 Change
9	No change
7	No change
8	↑2
8	↓ 6
75	↑1
3	↓ 6
28	↓13
140	↑32
32	↓14
7	No change
166	↓24
40	↑ 5
126	↓ 3
1010	↑592
13	↓7

Category Ranking All Federal Contract	ts
Electronic Comm Services	#3
Aircraft, Ships, Subs and Land Combat Vehicles	#5
Electronic and Comm Equipment	#5
Equipment-Related Services	#5
Weapons & Ammunition	#6
Research & Development	#15
Sustainment Supplies and Equipment	#25
Professional Services	#26
Information Technology	#32
Industrial Products and Services	#33
Facilities and Construction	#36
Security and Protection	#157
Transportation and	#165

Honeywell International Inc.

Headquarters: Charlotte, NC, United States

Type: Public

Total revenue: \$41.8 billion Market cap: \$129.2 billion

2020 federal contracts: \$6.6 billion

Prior BGOV200 rank: 13

Honeywell International Inc. is a worldwide diversified technology and manufacturing company providing aerospace products and services; control, sensing and security technologies; turbochargers; automotive products; specialty chemicals; electronic and advanced materials; process technology for refining and petrochemicals; and energy-efficient products and solutions.

Age	ncy / Department Ranking	FY 2020 Contracts	_	BGOV200 Change
1	Energy Department	\$5.3 billion	4	↑ 3
46	Department of Defense	\$1 billion	10	↓36
23	Defense: Air Force	\$398.4 million	20	↓ 3
45	Defense: Army	\$311.7 million	6	↓39
44	Health and Human Services Department	\$203.3 million	2261	↑2,217
77	Defense: Navy	\$150.2 million	28	↓ 49
43	Defense: Defense Logistics Agency	\$126.3 million	32	↓11
12	General Services Administration	\$58.8 million	13	↑1
19	Transportation Department	\$42.5 million	31	↑12
115	National Aeronautics and Space Administration	\$15.1 million	167	↑52
283	Veterans Affairs Department	\$11 million	930	↑647
342	Homeland Security Department	\$9.4 million	257	↓85
53	Defense: Defense Advanced Research Projects Agency	\$8.4 million	46	↓ 7
47	Housing and Urban Development Department	\$3.8 million	96	↑49
67	Defense: Missile Defense Agency	\$3.4 million	10	↓57
35	National Archives and Records Administration	\$1.1 million	33	↓ 2

Category Ranking All Federal Contracts	
Facilities and Construction	#1
Sustainment Supplies and Equipment	#12
Industrial Products and Services	#13
Electronic and Comm Equipment	#17
Equipment-Related Services	#21
Medical	#39
Aircraft, Ships, Subs and Land Combat Vehicles	#56
Electronic Comm Services	#72
Research & Development	#128
Security and Protection	#198
Professional Services	#223
Information Technology	#334
Weapons & Ammunition	#830

Booz Allen Hamilton Holding Corp.

Headquarters: McLean, VA, United States

Type: Public

Total revenue: \$6.7 billion Market cap: \$11 billion

2020 federal contracts: \$5.5 billion

Prior BGOV200 rank: 15

Booz Allen Hamilton Holding Corp. provides management and technology consulting services to the U.S. government in the defense, intelligence, and civil markets. The company offers economic and business analysis, information technology, intelligence and operations analysis, modeling and simulation, organization, and other consulting services.

Agency / Department Ranking		FY 2020 Contracts		BGOV200 Change
12	Department of Defense	\$3.8 billion	12	No change
16	Defense: Navy	\$950.9 million	17	↑1
20	Defense: Army	\$871.8 million	21	↑1
16	Defense: Air Force	\$652.5 million	13	↓ 3
6	Veterans Affairs Department	\$497.3 million	6	No change
20	Health and Human Services Department	\$406.5 million	10	↓10
3	Defense: US Special Operations Command	\$347.9 million	9	↑ 6
9	Homeland Security Department	\$333.3 million	10	↑1
2	Defense: Defense Threat Reduction Agency	\$171.5 million	2	No change
1	Defense: Defense Technical Information Center	\$166.5 million	n/a	n/a
4	Defense: Defense Information Systems Agency	\$153.2 million	12	↑8
12	Treasury Department	\$153.1 million	9	↓ 3
12	Defense: Defense Health Agency	\$120.5 million	13	↑1
5	Labor Department	\$87.5 million	4	↓1
6	Defense: Defense Advanced Research Projects Agency	\$61.7 million	6	No change
31	Justice Department	\$52.7 million	11	↓ 20
48	National Aeronautics and Space Administration	\$50.7 million	48	No change
2	National Science Foundation	\$43.9 million	2	No change
22	Transportation Department	\$37.8 million	23	↑1
21	Defense: Missile Defense Agency	\$35.3 million	16	↓ 5
47	Energy Department	\$35 million	56	↑ 9
4	Defense: Washington Headquarters Services	\$34.9 million	40	↑36
26	General Services Administration	\$33.5 million	17	↓9
1	Defense: Virginia Contracting Activity	\$32.5 million	1	No change
1	Defense: Defense Security Cooperation Agency	\$22.4 million	1	No change

Professional Services Information Technology Research & Development	#1 #7
Research &	#7
100	#13
Electronic Comm Services	#16
Human Capital	#70
Weapons & Ammunition	#77
Transportation and Logistics Services	#112
Miscellaneous Supplies and Equipment	#242
Medical	#471
Sustainment Supplies and Equipment	#991

Fluor Corp.

Headquarters: Irving, TX, United States

Type: Public

Total revenue: \$19.1 billion Market cap: \$2.8 billion

2020 federal contracts: \$5.1 billion

Prior BGOV200 rank: 14

Fluor Corp. is a professional services company. The company provides engineering, procurement, construction, and maintenance as well as project management services on a global basis. Fluor also provides outsourcing of maintenance services and asset operations, equipment rental and sales, business support services, and other services.

Ag	ency / Department Ranking	FY 2020 Contracts
5	Energy Department	\$2.6 billion
20	Department of Defense	\$2.5 billion
9	Defense: Navy	\$1.7 billion
26	Defense: Army	\$593 million
46	Defense: Air Force	\$190.7 million
43	Homeland Security Department	\$104.4 million

	· BGOV200 « Change
2	↓ 3
21	↑1
11	↑2
19	↓ 7
411	↑365
20	↓23

Category Ranking All Federal Contract	ts
Facilities and Construction	#5
Aircraft, Ships, Subs and Land Combat Vehicles	#6
Transportation and Logistics Services	#9
Professional Services	#69
Sustainment Supplies and Equipment	#510
Equipment-Related Services	#664
Electronic and Comm	#671

Science Applications International Corp.

Headquarters: Reston, VA, United States

Type: Public

Total revenue: \$6.3 billion Market cap: \$5.3 billion

2020 federal contracts: \$5.1 billion

Prior BGOV200 rank: 16

Science Applications International Corp. provides consulting services. The company offers scientific, engineering, and technology applications and solutions to solve problems. Science Applications International serves security, energy, environmental, health, and infrastructure markets worldwide.

Age	ency / Department Ranking	FY 2020 Contracts	F
15	Department of Defense	\$3.2 billion	18
17	Defense: Army	\$997.6 million	18
17	Defense: Navy	\$825 million	10
8	Defense: Defense Logistics Agency	\$590.7 million	5
8	National Aeronautics and Space Administration	\$533.1 million	8
18	Defense: Air Force	\$495.2 million	2
4	Transportation Department	\$326.5 million	3
8	State Department	\$205 million	9
20	Homeland Security Department	\$199 million	5
5	Justice Department	\$195 million	4
7	Commerce Department	\$140.1 million	3
2	Environmental Protection Agency	\$90.7 million	6
10	Defense: Defense Information Systems Agency	\$78.8 million	1
101	Health and Human Services Department	\$66 million	6
20	Treasury Department	\$63.1 million	5
13	General Services Administration	\$57.3 million	9
6	Defense: Defense Threat Reduction Agency	\$53.3 million	6
54	Agriculture Department	\$38.9 million	10
2	Pension Benefit Guaranty Corporation	\$25.2 million	2
71	Defense: Defense Health Agency	\$11.9 million	8
44	Defense: Missile Defense Agency	\$8.2 million	5
382	Veterans Affairs Department	\$8.1 million	7
4	Defense: Defense Security Cooperation Agency	\$6.3 million	5
10	Defense: Defense Technical Information Center	\$6.3 million	n
23	Defense: Washington Headquarters Services	\$4.8 million	2

	GOV200 Change
18	†3
18	↑1
16	↓1
5	↓ 3
8	No change
29	↑11
3	↓1
9	↑1
56	↑36
4	↓1
32	↑25
6	↑4
117	1107
66	↓35
52	↑32
9	↓ 4
6	No change
16	↓38
2	No change
82	↑11
54	↑10
736	↑354
5	↑1
n/a	n/a
215	192

Category Ranking All Federal Contracts				
Professional Services	#2			
Information Technology	#9			
Sustainment Supplies and Equipment	#16			
Industrial Products and Services	#20			
Human Capital	#21			
Weapons & Ammunition	#22			
Electronic and Comm Equipment	#23			
Research & Development	#25			
Facilities and Construction	#54			
Equipment-Related Services	#67			
Transportation and Logistics Services	#157			

General Electric Co.

Headquarters: Boston, MA, United States

Type: Public

Total revenue: \$121.6 billion Market cap: \$101.8 billion

2020 federal contracts: \$4.9 billion

Prior BGOV200 rank: 17

General Electric Co. is a globally diversified technology and financial services company. The company's products and services include aircraft engines, power generation, water processing, household appliances, medical imaging, business and consumer financing, and industrial products.

Age	ency / Department Ranking	FY 2020 Contracts		BGOV200 Change
11	Department of Defense	\$4.4 billion	15	↑ 4
10	Defense: Navy	\$1.4 billion	9	↓1
6	Defense: Air Force	\$1.4 billion	15	↑ 9
18	Defense: Army	\$993.9 million	34	↑16
10	Defense: Defense Logistics Agency	\$473.5 million	12	↑2
21	Health and Human Services Department	\$405.6 million	481	↑460
23	Veterans Affairs Department	\$140.6 million	18	↓ 5
2	Defense: Washington Headquarters Services	\$55 million	n/a	n/a
99	Homeland Security Department	\$39.3 million	126	↑27
21	Defense: US Special Operations Command	\$34.9 million	30	↑9
92	National Aeronautics and Space Administration	\$20.3 million	67	↓25
26	Defense: Defense Advanced Research Projects Agency	\$19.6 million	53	↑27
54	Defense: USACE - Civilian Programs	\$19.4 million	375	↑321
280	Justice Department	\$4.1 million	236	↓44
375	Interior Department	\$2 million	315	↓60
264	Energy Department	\$1.3 million	255	↓9

Category Ranking All Federal Contracts			
Sustainment Supplies and Equipment	#3		
Medical	#17		
Electronic and Comm Equipment	#18		
Transportation and Logistics Services	#18		
Equipment-Related Services	#31		
Research & Development	#51		
Industrial Products and Services	#57		
Electronic Comm Services	#83		
Weapons & Ammunition	#235		
Facilities and Construction	#236		
Professional Services	#282		
Information Technology	#698		
Security and Protection	#764		

Battelle Memorial Institute

Headquarters: Columbus, OH, United States

Type: Private

Total revenue: \$1.6 billion

Market cap: n/a

2020 federal contracts: \$3.3 billion

Prior BGOV200 rank: 29

Battelle Memorial Institute is a charitable trust based in Columbus, Ohio. The institute is dedicated to scientific, educational, technology, and community endeavors, and investments for safety and health.

		FY 2020 Contracts		BGOV200 Change
4	Energy Department	\$2.7 billion	3	↓1
85	Department of Defense	\$468.7 million	123	↑38
29	Defense: Defense Logistics Agency	\$185.5 million	554	↑525
68	Health and Human Services Department	\$107 million	42	↓ 26
50	Homeland Security Department	\$88.6 million	32	↓18
160	Defense: Army	\$78.6 million	119	↓41
16	Defense: US Special Operations Command	\$52.5 million	12	↓ 4
4	Defense: Defense Technical Information Center	\$50.3 million	n/a	n/a
172	Defense: Air Force	\$43.3 million	177	↑ 5
322	Defense: Navy	\$29.1 million	256	↓66
5	National Science Foundation	\$18 million	n/a	n/a
25	Environmental Protection Agency	\$13.8 million	43	↑18
35	Defense: Defense Advanced Research Projects Agency	\$12.7 million	66	<u></u> †31
181	Transportation Department	\$5.1 million	196	↑15
316	Defense: USACE - Civilian Programs	\$2.2 million	362	↑46
16	Defense: Virginia Contracting Activity	\$1.4 million	14	↓ 2
92	Defense: Defense Threat Reduction Agency	\$1.2 million	48	↓44

	BGOV200 Change	Categor All Fede
3	↓1	Facilities a
123	↑38	Aircraft, Sh
554	↑525	Land Com
42	↓26	Research
32	↓18	Developme
119	↓41	Medical
12	↓ 4	Equipment
n/a	n/a	Services
177	↑ 5	Transporta Logistics S
256	↓66	
n/a	n/a	Profession
43	↑18	Human Ca
66	↑31	Minnelland
196	↑15	Miscellane and Equip
362	↑46	Information
14	↓2	iniomation
48	↓44	

Category Ranking All Federal Contract	ts
Facilities and Construction	#4
Aircraft, Ships, Subs and Land Combat Vehicles	#26
Research & Development	#27
Medical	#40
Equipment-Related Services	#104
Transportation and Logistics Services	#139
Professional Services	#237
Human Capital	#442
Miscellaneous Supplies and Equipment	#742
Information Technology	#977

CACI International Inc.

Headquarters: Arlington, VA, United States

Type: Public

Total revenue: \$4.9 billion Market cap: \$6.7 billion

2020 federal contracts: \$3.2 billion

Prior BGOV200 rank: 26

CACI International Inc. provides information technology products and services. The company delivers client solutions for systems integration, information assurance and security, re-engineering, logistics and engineering support, electronic commerce, and other solutions. CACI serves government and commercial markets primarily in North America and Western Europe.

Age	ncy / Department Ranking	FY 2020 Contracts	_	BGOV200 Change
18	Department of Defense	\$2.5 billion	22	↑ 4
24	Defense: Army	\$764.6 million	17	↓ 7
23	Defense: Navy	\$537.3 million	27	↑ 4
19	Defense: Air Force	\$495 million	28	↑9
5	Homeland Security Department	\$434.6 million	17	↑12
1	Defense: Defense Threat Reduction Agency	\$250.9 million	1	No change
2	Defense: Defense Counterintelligence and Security	\$140.2 million	2	No change
1	Defense: Defense Finance and Accounting Service	\$121.4 million	1	No change
12	Justice Department	\$96.5 million	9	↓3
109	Defense: Defense Logistics Agency	\$47.1 million	130	↑21
25	Defense: Defense Health Agency	\$37.4 million	22	↓3
60	Agriculture Department	\$35.1 million	30	↓30
5	Interior Department	\$34.1 million	12	↑7
71	National Aeronautics and Space Administration	\$31.5 million	78	↑7
25	Defense: US Special Operations Command	\$29.8 million	20	↓ 5
154	Veterans Affairs Department	\$20.5 million	210	↑56
89	State Department	\$17.3 million	136	↑47
30	Defense: Defense Advanced Research Projects Agency	\$15.2 million	28	↓ 2
8	Securities and Exchange Commission	\$14.5 million	4	↓ 4
7	Defense: US Transportation Command	\$11.5 million	5	↓ 2
434	Health and Human Services Department	\$10.2 million	271	↓163
13	Defense: Defense Human Resources Activity	\$9.2 million	158	↑145
19	Defense: Washington Headquarters Services	\$8.9 million	156	137
91	Defense: Defense Information Systems Agency	\$7.7 million	33	↓58
68	Housing and Urban Development Department	\$2.3 million	83	↑15

Information Technology	#10
Professional Services	#10
Electronic and Comm Equipment	#36
Transportation and Logistics Services	#54
Research & Development	#55
Industrial Products and Services	#75
Electronic Comm Services	#99
Equipment-Related Services	#105
Weapons & Ammunition	#470
Security and Protection	#796
Human Capital	#838

Jacobs Engineering Group Inc.

Headquarters: Dallas, TX, United States

Type: Public

Total revenue: \$13.5 billion Market cap: \$16.2 billion

2020 federal contracts: \$3.2 billion

Prior BGOV200 rank: 24

Jacobs Engineering Group Inc. provides a broad range of technical, professional, and construction services to a large number of industrial, commercial, and governmental clients around the world. The company offers interior, construction management, scientific research and testing, architecture, engineering, and operations and maintenance services.

Age	ency / Department Ranking	FY 2020 Contracts
35	Department of Defense	\$1.4 billion
5	National Aeronautics and Space Administration	\$1.1 billion
18	Energy Department	\$523.7 million
5	Defense: Missile Defense Agency	\$359.9 million
46	Defense: Army	\$311.6 million
40	Defense: Navy	\$289.1 million
5	Defense: US Special Operations Command	\$219.7 million
62	Defense: Air Force	\$138.8 million
6	Environmental Protection Agency	\$52.2 million
24	Education Department	\$37 million
2	Defense: US Transportation Command	\$24.4 million
42	General Services Administration	\$22.4 million
45	Transportation Department	\$20.6 million
18	Defense: Defense Threat Reduction Agency	\$19.2 million
100	Justice Department	\$15.2 million
72	Commerce Department	\$13.2 million
6	National Science Foundation	\$12.2 million
211	Agriculture Department	\$10 million
59	Interior Department	\$9.1 million
147	State Department	\$8.6 million
54	Defense: Defense Advanced Research Projects Agency	\$8.1 million
17	Defense: Defense Commissary Agency	\$5.3 million
176	Defense: USACE - Civilian Programs	\$5.1 million
160	Treasury Department	\$3.9 million
227	Defense: Defense Information Systems Agency	\$1.2 million

	BGOV200 Change
36	↑1
5	No change
16	↓2
4	↓1
32	↓14
40	No change
3	↓2
68	↑ 6
3	↓ 3
30	↑ 6
2	No change
75	↑33
45	No change
17	↓1
24	↓76
717	↑645
3	↓3
141	↓ 70
4	↓55
242	↑95
63	↑ 9
12	↓ 5
2377	↑2,201
40	↓120
140	↓87

Category Ranking All Federal Contract	ts
Human Capital	#10
Facilities and Construction	#14
Research & Development	#14
Professional Services	#15
Information Technology	#33
Electronic Comm Services	#65
Security and Protection	#101
Sustainment Supplies and Equipment	#240
Equipment-Related Services	#275
Electronic and Comm Equipment	#281
Transportation and Logistics Services	#281
Office Management	#382

ADS Inc.

Headquarters: Virginia Beach, VA, United States

Type: Private

Total revenue: \$2.5 billion

Market cap: n/a

2020 federal contracts: \$3.2 billion

Prior BGOV200 rank: 22

ADS Inc. provides equipment solutions. The company specializes in tactical and operational equipment for the Defense and Homeland Security departments. ADS offers products that include apparel, expeditionary equipment, optical equipment, communications equipment, emergency medical supplies, lighting, eyewear, and other items.

Age	ency / Department Ranking	FY 2020 Contracts
14	Department of Defense	\$3.2 billion
1	Defense: Defense Logistics Agency	\$3.1 billion
255	Defense: Army	\$48.1 million
167	Defense: Air Force	\$46.5 million
83	Justice Department	\$19.7 million
192	Homeland Security Department	\$17.8 million
6	Defense: National Geospatial-Intelligence Agency	\$8.1 million
167	State Department	\$7.2 million
149	General Services Administration	\$6.3 million

	BGOV200 Change
16	↑2
1	No change
245	↓10
161	↓ 6
83	No change
223	<u></u> †31
n/a	n/a
313	↑146
172	↑23

Category Ranking All Federal Contracts		
Sustainment Supplies and Equipment	#5	
Clothing, Textiles and Subsistence	#12	
Miscellaneous Supplies and Equipment	#13	
Industrial Products and Services	#18	
Office Management	#24	
Electronic and Comm Equipment	#52	
Weapons & Ammunition	#87	
Medical	#141	
Facilities and Construction	#255	
Electronic Comm Services	#263	
Transportation and Logistics Services	#412	
Security and Protection	#537	

Centene Corp.

Headquarters: Saint Louis, MO, United States

Type: Public

Total revenue: \$60.1 billion Market cap: \$27 billion

2020 federal contracts: \$3.1 billion

Prior BGOV200 rank: 23

Centene Corporation operates as a multiline managed care organization that provides Medicaid and Medicaid-related programs. The company offers health plans in several states. Centene also provides specialty services including behavioral health, nurse triage, and treatment compliance.

Age	ency / Department Ranking	FY 2020 Contracts
16	Department of Defense	\$3.1 billion
2	Defense: Defense Health Agency	\$3.1 billion
15	Defense: Department of Defense Education Activity	\$8.7 million

	3GOV200 Change
17	↑1
2	No change
n/a	n/a

Category Ranking All Federal Contracts		
Medical	#4	
Travel and Lodging	#340	

Triad National Security LLC

Headquarters: Columbus, OH, United States

Type: Private

Total revenue: \$0 million

Market cap: n/a

2020 federal contracts: \$3.0 billion

Prior BGOV200 rank: 20

Triad National Security LLC was founded in 2017. The company's line of business includes the operation of nonclassifiable establishments.

Aç	gency / Department Ranking	FY 2020 Contracts		or BGOV200 nk Change	Category Rankin All Federal Cont	
2	Energy Department	\$3.1 billion	1	↓1	Facilities and	#2

Consolidated Nuclear Security LLC

Headquarters: Oak Ridge, TN, United States

Type: Private
Total revenue: n/a
Market cap: n/a

2020 federal contracts: \$2.8 billion

Prior BGOV200 rank: 32

Consolidated Nuclear Security LLC is headquartered in the United States. The company's line of business includes providing facilities support management and consulting services.

Ag	gency / Department Ranking	FY 2020 Contracts		r BGOV200 k Change	Category Ranking All Federal Contracts	S
3	Energy Department	\$2.9 billion	19	↑16	Facilities and Construction	#3

California Institute of Technology

Headquarters: Pasadena, CA, United States

Type: University

Total revenue: \$638.5 million

Market cap: n/a

2020 federal contracts: \$2.8 billion

Prior BGOV200 rank: 25

The California Institute of Technology offers undergraduate and graduate degrees with an emphasis on science and engineering, and functions as a private research university. The university offers degrees in biology, chemistry and chemical engineering, engineering and applied science geological and planetary science, humanities and social sciences, physics, mathematics, and astronomy.

Agency / Department Ranking		FY 2020 Contracts
1	National Aeronautics and Space Administration	\$2.6 billion
161	Department of Defense	\$248.9 million
35	Defense: Air Force	\$243.6 million
96	Defense: Defense Advanced Research Projects Agency	\$3.9 million

Prior BGOV200 Rank Change 1 No change 140 ↓21 32 ↓3 45 ↓51

Category Ranking All Federal Contracts		
Research & Development	#3	
Aircraft, Ships, Subs and Land Combat Vehicles	#31	

Perspecta Inc.

Headquarters: Herndon, VA, United States

Type: Public

Total revenue: \$4.5 billion Market cap: \$4.6 billion

2020 federal contracts: \$2.7 billion

Prior BGOV200 rank: 30

Perspecta Inc. provides information technology services.

Age	ncy / Department Kanking	Contracts
26	Department of Defense	\$2 billion
15	Defense: Navy	\$952.5 million
2	Defense: Defense Information Systems Agency	\$261.2 million
32	Health and Human Services Department	\$253 million
55	Defense: Army	\$244.9 million
21	Homeland Security Department	\$196.8 million
49	Defense: Air Force	\$178.3 million
1	Defense: Defense Counterintelligence and Security	\$149.8 million
3	Housing and Urban Development Department	\$98.8 million
1	Defense: Defense Human Resources Activity	\$89.1 million
31	State Department	\$65.9 million
16	Education Department	\$55.7 million
78	Veterans Affairs Department	\$44 million
23	Defense: Defense Health Agency	\$43.8 million
24	General Services Administration	\$37.6 million
12	Defense: Defense Advanced Research Projects Agency	\$37 million
16	Labor Department	\$24.7 million
121	Justice Department	\$10.7 million
84	Commerce Department	\$10.6 million
91	Treasury Department	\$7.8 million
9	Defense: Defense Finance and Accounting Service	\$7.5 million
11	National Science Foundation	\$5.5 million
13	Defense: Virginia Contracting Activity	\$2 million
449	National Aeronautics and Space Administration	\$1.5 million

Rank	Change
28	↑2
15	No change
3	↑1
23	↓9
109	↑54
16	↓ 5
64	↑15
1	No change
5	↑2
1	No change
1493	↑1,462
6	↓10
73	↓ 5
20	↓ 3
18	↓ 6
12	No change
286	↑270
62	↓59
93	↑9
55	↓36
4	↓ 5
11	No change
28	↑15
28	↓421

Category Ranking All Federal Contracts			
Information Technology	#5		
Professional Services	#28		
Research & Development	#81		
Human Capital	#262		
Sustainment Supplies and Equipment	#427		
Electronic Comm Services	#566		
Miscellaneous Supplies and Equipment	#665		

Bechtel Group Inc.

Headquarters: Los Angeles, CA, United States

Type: Private

Total revenue: \$13 billion

Market cap: n/a

2020 federal contracts: \$2.6 billion

Prior BGOV200 rank: 28

Bechtel Group Inc. provides engineering, construction, and project management services to the oil and gas, energy, transportation, communications, mining, and government services sectors. The company offers construction, development and financing, engineering and technology, safety, and sustainability and environmental services.

Agency / Department Ranking		FY 2020 Contracts
27	Department of Defense	\$2 billion
12	Defense: Navy	\$1.3 billion
25	Defense: Army	\$684.7 million
14	Energy Department	\$668.9 million
50	National Aeronautics and Space Administration	\$46.6 million

	BGOV200 Change
24	↓ 3
8	↓ 4
25	No change
21	↑ 7
11	↓39

Category Ranking All Federal Contract	ts
Aircraft, Ships, Subs and Land Combat Vehicles	#9
Facilities and Construction	#9
Research & Development	#120

Amentum Parent Holdings LLC

Headquarters: Germantown, MD, United States

Type: Private
Total revenue: n/a
Market cap: n/a

2020 federal contracts: \$2.6 billion Prior BGOV200 rank: 19 (AECOM) Amentum Parent Holdings LLC provides global technical and engineering services.

The company offers aviation support services, training, contractor logistics support, and intelligence solutions. Amentum Parent Holdings serves government and commercial organizations worldwide.

Agency / Department Ranking FY 2020 **Contracts** Department of Defense 36 \$1.3 billion 10 **Energy Department** \$1.2 billion 25 Defense: Navy \$520.3 million 31 Defense: Army \$513 million 47 Defense: Air Force \$190.7 million National Aeronautics and Space Administration \$84.6 million Defense: Defense Threat Reduction Agency \$54.7 million 22 Treasury Department \$39.5 million 210 Defense: Defense Logistics Agency \$20.6 million Defense: Defense Information Systems Agency 70 \$11.7 million 302 Homeland Security Department \$10.7 million Defense: Defense Technical Information Center \$9.6 million 143 Defense: USACE - Civilian Programs \$7.3 million 271 State Department \$3.3 million

Prior BGOV200 Rank Change n/a n/a

Category Ranking All Federal Contracts			
Human Capital	#5		
Facilities and Construction	#11		
Equipment-Related Services	#16		
Transportation and Logistics Services	#19		
Professional Services	#25		
Research & Development	#123		
Information Technology	#155		
Weapons & Ammunition	#176		
Electronic and Comm Equipment	#322		
Electronic Comm Services	#369		
Industrial Products and Services	#370		
Travel and Lodging	#852		

KBR Inc.

Headquarters: Houston, TX, United States

Type: Public

Total revenue: \$5.7 billion Market cap: \$4.7 billion

2020 federal contracts: \$2.6 billion

Prior BGOV200 rank: 27

KBR, Inc. operates as an engineering, procurement, and construction company. The company offers consultancy, construction, program management, cybersecurity, science, technology, and engineering solutions. KBR serves aerospace, defense, energy and chemicals, intel and data science, industrial, federal, and civil markets worldwide.

Age	ency / Department Ranking	FY 2020 Contracts
29	Department of Defense	\$1.9 billion
19	Defense: Army	\$952.1 million
7	National Aeronautics and Space Administration	\$652.1 million
24	Defense: Navy	\$523.5 million
54	Defense: Air Force	\$159 million
3	Defense: Defense Technical Information Center	\$96.6 million
18	Transportation Department	\$47.1 million
18	Defense: US Special Operations Command	\$42.8 million
6	Interior Department	\$33.9 million
53	Commerce Department	\$17.7 million
255	Defense: Defense Logistics Agency	\$16.3 million
33	Defense: Missile Defense Agency	\$14 million
135	Defense: Defense Health Agency	\$4.7 million
39	Defense: Defense Threat Reduction Agency	\$4.5 million
140	Defense: Defense Advanced Research Projects Agency	\$2 million
24	Judicial Branch	\$1.5 million

	BGOV200 Change
25	↓ 4
12	↓ 7
7	No change
24	No change
21	↓33
n/a	n/a
18	No change
23	↑ 5
1	↓ 5
94	↑41
506	↑251
55	↑22
128	↓ 7
41	↑2
71	↓69
n/a	n/a

Category Ranking All Federal Contracts	
Transportation and Logistics Services	#4
Electronic Comm Services	#8
Research & Development	#16
Professional Services	#23
Equipment-Related Services	#68
Medical	#75
Information Technology	#77
Security and Protection	#92
Facilities and Construction	#103
Electronic and Comm Equipment	#144
Industrial Products and Services	#289
Human Capital	#297

Deloitte Touche Tohmatsu Ltd.

Headquarters: London, United Kingdom

Type: Private

Total revenue: \$46.2 billion

Market cap: n/a

2020 federal contracts: \$2.6 billion

Prior BGOV200 rank: 34

Deloitte Touche Tohmatsu Ltd. operates as a professional services network of independent member firms. The company, through its members, offers audit, consulting, financial advisory, risk management, and tax services to its clients. Deloitte member firms deliver expertise to a variety of industries with offices worldwide.

Age	ncy / Department Ranking	FY 2020 Contracts	_	BGOV200 Change
51	Department of Defense	\$842.6 million	57	<u></u> †6
15	Health and Human Services Department	\$486.9 million	8	↓ 7
12	Homeland Security Department	\$286.5 million	9	↓ 3
44	Defense: Navy	\$272.6 million	49	↑ 5
6	Treasury Department	\$211.8 million	1	↓ 5
53	Defense: Air Force	\$159.2 million	60	↑ 7
13	State Department	\$154.4 million	23	↑10
32	Veterans Affairs Department	\$112.3 million	58	↑26
10	Commerce Department	\$109.8 million	7	↓ 3
6	Agency for International Development	\$108.3 million	9	↑3
15	Defense: Defense Health Agency	\$97.6 million	14	↓1
3	Defense: Defense Counterintelligence and Security	\$90.1 million	4	↑1
2	Defense: Defense Human Resources Activity	\$82.1 million	3	↑1
16	Justice Department	\$81.2 million	20	↑4
4	Housing and Urban Development Department	\$58.8 million	4	No change
38	Agriculture Department	\$50.2 million	29	↓9
21	Defense: Defense Information Systems Agency	\$44.6 million	30	↑9
278	Defense: Army	\$43.5 million	384	↑106
1	Pension Benefit Guaranty Corporation	\$35 million	1	No change
22	Social Security Administration	\$16.6 million	25	↑3
39	Labor Department	\$10.5 million	204	↑165
2	Defense: Defense Security Cooperation Agency	\$9.5 million	13	↑11
165	National Aeronautics and Space Administration	\$8.5 million	127	↓38
114	General Services Administration	\$8.4 million	198	↑84
47	Education Department	\$7.9 million	48	↑1

Category Ranking All Federal Contracts		
Professional Services	#5	
Human Capital	#15	
Information Technology	#18	
Research & Development	#235	
Travel and Lodging	#592	

Fisher Sand & Gravel Co.

Headquarters: Tempe, AZ, United States

Type: Private
Total revenue: n/a
Market cap: n/a

2020 federal contracts: \$2.5 billion

Prior BGOV200 rank: 5818

Fisher Sand & Gravel Co. manufactures asphalt and tar paving mixtures. The company offers sand, gravel, and aggregate products, as well as providing crushing services. Fisher Sand & Gravel serves customers in the United States.

Ag	ency / Department Ranking	FY 2020 Contracts
21	Department of Defense	\$2.3 billion
8	Defense: Army	\$2 billion
11	Homeland Security Department	\$289.5 million
1	Defense: National Geospatial-Intelligence Agency	\$283.2 million

_	GOV200 Change
32173	↑32,152
12467	↑12,459
n/a	n/a
n/a	n/a

Category Ranking All Federal Contracts	
Facilities and Construction	#6

Oshkosh Corp.

Headquarters: Oshkosh, WI, United States

Type: Public

Total revenue: \$8.3 billion Market cap: \$6.1 billion

2020 federal contracts: \$2.5 billion

Prior BGOV200 rank: 31

Oshkosh Corp. designs, manufactures, and markets fire and emergency apparatuses, as well as specialty commercial and military trucks. The company provides products such as pumpers, aerial and ladder trucks, tankers, rescue vehicles, snow removal vehicles, refuse truck bodies, and concrete mixers.

Age	ency / Department Ranking	FY 2020 Contracts
19	Department of Defense	\$2.5 billion
9	Defense: Army	\$1.9 billion
29	Defense: Navy	\$421.3 million
32	Defense: Defense Logistics Agency	\$175.1 million
312	Defense: Air Force	\$21.4 million
79	General Services Administration	\$12.1 million
52	Interior Department	\$10 million

	BGOV200 Change
19	No change
7	↓ 2
235	↑206
28	↓ 4
123	↓189
99	↑20
61	∱9

Category Ranking All Federal Contract	ts
Aircraft, Ships, Subs and Land Combat Vehicles	#7
Transportation and Logistics Services	#11
Sustainment Supplies and Equipment	#26
Industrial Products and Services	#47
Facilities and Construction	#138
Electronic and Comm Equipment	#156
Research & Development	#279
Security and Protection	#429
Human Capital	#738
Miscellaneous Supplies and Equipment	#775

Lawrence Livermore National Security LLC

Headquarters: Livermore, CA, United States

Type: Private
Total revenue: n/a
Market cap: n/a

2020 federal contracts: \$2.3 billion

Prior BGOV200 rank: 35

Lawrence Livermore National Security LLC offers a team of five organizations that provides scientific research and development, business management and operations, national security, and nuclear safety in support of Lawrence Livermore National Laboratory.

Agency / Department Ranking		FY 2020 Contracts
7	Energy Department	\$2.1 billion
134	Department of Defense	\$298.4 million
8	Defense: Missile Defense Agency	\$175.8 million
89	Defense: Air Force	\$88 million
3	Defense: National Security Agency	\$23.1 million

Prior BGOV200 Rank Change		
6	↓1	
131	↓ 3	
8	No change	
97	↑8	
1	↓ 2	

Category Ranking All Federal Contracts	
Research & Development	#7

General Atomics Technologies Corp.

Headquarters: San Diego, CA, United States

Type: Private

Total revenue: \$3.1 billion

Market cap: n/a

2020 federal contracts: \$2.3 billion

Prior BGOV200 rank: 18

General Atomics Technologies Corp. provides research and development services. The company provides resources for high-technology systems development, including the nuclear fuel cycle, remotely operated surveillance aircraft, airborne sensors, and wireless laser technologies.

Age	ency / Department Ranking	FY 2020 Contracts
22	Department of Defense	\$2.2 billion
10	Defense: Air Force	\$966.6 million
23	Defense: Army	\$774.6 million
32	Defense: Navy	\$389.4 million
65	Homeland Security Department	\$63.5 million
12	Defense: Missile Defense Agency	\$62.7 million
51	Energy Department	\$26.8 million
1	Defense: Defense Intelligence Agency	\$26.1 million
87	National Aeronautics and Space Administration	\$22.8 million
39	Defense: US Special Operations Command	\$16.5 million
6	Defense: Space Development Agency	\$5.5 million

	BGOV200 Change
13	↓ 9
7	↓3
14	↓9
19	↓13
52	↓13
13	↑1
50	↓1
n/a	n/a
143	↑56
48	↑ 9
n/a	n/a

Category Ranking All Federal Contract	ts
Sustainment Supplies and Equipment	#7
Equipment-Related Services	#11
Aircraft, Ships, Subs and Land Combat Vehicles	#30
Professional Services	#32
Electronic and Comm Equipment	#42
Research & Development	#42
Transportation and Logistics Services	#52
Weapons & Ammunition	#202
Electronic Comm Services	#223
Information Technology	#264
Human Capital	#869

Accenture PLC

Headquarters: Dublin, Ireland

Type: Public

Total revenue: \$43.2 billion Market cap: \$133 billion

2020 federal contracts: \$2.3 billion

Prior BGOV200 rank: 40

Accenture Plc provides management and technology consulting services and solutions. The company delivers a range of specialized capabilities and solutions to clients across all industries on a worldwide basis.

Age	ncy / Department Ranking	FY 2020 Contracts		BGOV200 Change
92	Department of Defense	\$439.4 million	95	↑3
16	Homeland Security Department	\$253.9 million	18	↑2
2	Education Department	\$252.5 million	2	No change
23	Energy Department	\$247 million	25	↑2
5	State Department	\$227.7 million	11	↑6
9	Treasury Department	\$172.6 million	4	↓ 5
51	Health and Human Services Department	\$153.8 million	28	↓23
7	Agriculture Department	\$150.5 million	7	No change
110	Defense: Army	\$126.2 million	120	↑10
9	Commerce Department	\$119.1 million	11	↑2
70	Defense: Air Force	\$116.2 million	75	↑ 5
9	Justice Department	\$116.1 million	8	↓1
51	Defense: Defense Logistics Agency	\$103.5 million	70	↑19
46	Veterans Affairs Department	\$77.8 million	32	↓14
131	Defense: Navy	\$77.4 million	133	↑2
3	Securities and Exchange Commission	\$36.5 million	2	↓1
4	National Science Foundation	\$23.2 million	8	↑4
18	Interior Department	\$20.4 million	7	↓11
49	Transportation Department	\$19.6 million	67	↑18
20	Social Security Administration	\$17.6 million	16	↓ 4
132	Defense: Defense Health Agency	\$5 million	208	↑76
82	Labor Department	\$4.3 million	44	↓38
19	Defense: Defense Human Resources Activity	\$4.1 million	16	↓ 3
14	Defense: National Geospatial-Intelligence Agency	\$3.7 million	n/a	n/a
60	Housing and Urban Development Department	\$3.1 million	n/a	n/a

Category Ranking All Federal Contracts	
Human Capital	#7
Information Technology	#8
Professional Services	#31
Research & Development	#685
Transportation and Logistics Services	#746
Medical	#791

Chemonics International Inc.

Headquarters: Washington, DC, United States

Type: Private
Total revenue: n/a
Market cap: n/a

2020 federal contracts: \$2.2 billion

Prior BGOV200 rank: 48

Chemonics International Inc. provides consulting services promoting healthy and productive lifestyle choices. The company provides services to governments, businesses, civil society groups, and communities worldwide.

Ag	gency / Department Ranking	FY 2020 Contracts		or BGOV200 ak Change	Category Ranking All Federal Contra	
1	Agency for International Development	\$2.3 billion	1	No change	Professional Services	#3
					Human Capital	#50
					Research & Development	#145

UT-Battelle LLC

Headquarters: Oak Ridge, TN, United States

Type: Private

Total revenue: \$11 million

Market cap: n/a

2020 federal contracts: \$2.2 billion

Prior BGOV200 rank: 37

UT-Battelle LLC is a nonprofit joint venture between the University of Tennessee and Battelle Memorial Institute. The company manages and operates the Oak Ridge National Laboratory for the Energy Department.

Aç	gency / Department Ranking	FY 2020 Contracts			Category Ranking All Federal Contr		
6	Energy Department	\$2.3 billion	5	↓1	Facilities and	#7	

Moderna Inc.

Headquarters: Cambridge, MA, United States

Type: Public

Total revenue: \$803.4 million Market cap: \$52.7 billion

2020 federal contracts: \$2.2 billion

Prior BGOV200 rank:

Moderna Inc. operates as a clinical stage biotechnology company. The company focuses on the discovery and development of messenger RNA therapeutics and vaccines. Moderna develops mRNA medicines for infectious, immuno-oncology,

and cardiovascular diseases.

Age	Agency / Department Ranking	
37	Department of Defense	\$1.3 billion
13	Defense: Army	\$1.2 billion
6	Health and Human Services Department	\$954.9 million
14	Defense: Defense Advanced Research Projects Agency	\$30.7 million

Prior BGOV200 Rank Change		
n/a	n/a	

Category Ranking All Federal Contracts	
Medical	#8
Research & Development	#11

AmerisourceBergen Corp.

Headquarters: Chesterbrook, PA, United States

Type: Public

Total revenue: \$179.5 billion Market cap: \$18.7 billion

2020 federal contracts: \$2.1 billion

Prior BGOV200 rank: 33

AmerisourceBergen Corp. is a pharmaceutical services company that distributes brand name and generic pharmaceuticals, over-the-counter health care products, home health care supplies and equipment, and related services to a variety of health care providers.

Agency / Department Ranking		FY 2020 Contracts	F	
23	Department of Defense	\$2.1 billion	2	
3	Defense: Defense Logistics Agency	\$2.1 billion	3	
120	Health and Human Services Department	\$51.3 million	2	

Change	All F
No change	Medic
No change	
↑2,041	
	No change No change

Category Ranking All Federal Contra	
Medical	#5

Textron Inc.

Headquarters: Providence, RI, United States

Type: Public

Total revenue: \$13.9 billion Market cap: \$10.3 billion

2020 federal contracts: \$2.1 billion

Prior BGOV200 rank: 39

Textron Inc. is a global, multi-industry company with operations in aircraft, defense, industrial products, and finance. The company produces airplanes, helicopters, weapons, and automotive products. Textron's finance division offers asset-based lending, aviation, distribution, golf, and resort finance, as well as structured capital.

Age	ency / Department Ranking	FY 2020 Contracts
24	Department of Defense	\$2.1 billion
13	Defense: Navy	\$1.2 billion
33	Defense: Army	\$492.7 million
32	Defense: Air Force	\$272.7 million
75	Defense: Defense Logistics Agency	\$74.9 million
15	Defense: US Special Operations Command	\$56.3 million
85	Justice Department	\$17.4 million
263	Agriculture Department	\$7.5 million
299	Transportation Department	\$2.9 million

	BGOV200 Change
27	↑3
14	↑1
57	↑24
39	↑ 7
94	↑19
13	↓2
68	↓17
1761	↑1,498
417	↑118

Category Ranking All Federal Contracts		
Human Capital	#6	
Aircraft, Ships, Subs and Land Combat Vehicles	#11	
Sustainment Supplies and Equipment	#15	
Equipment-Related Services	#18	
Electronic and Comm Equipment	#20	
Weapons & Ammunition	#42	
Research & Development	#50	
Industrial Products and Services	#52	
Transportation and Logistics Services	#64	
Security and Protection	#220	
Miscellaneous Supplies and Equipment	#273	
Professional Services	#642	
Electronic Comm Services	#670	

DynCorp International Inc.

Headquarters: McLean, VA, United States

Type: Private

Total revenue: \$2.1 billion

Market cap: n/a

2020 federal contracts: \$2.1 billion

Prior BGOV200 rank: 36

DynCorp International Inc. provides global government services. The company delivers support solutions for defense, diplomacy, and international development. DynCorp International specializes in aviation, contingency operations, infrastructure, intelligence, international development, land systems, logistics, and training and mentoring.

Age	ency / Department Ranking	FY 2020 Contracts
25	Department of Defense	\$2 billion
12	Defense: Army	\$1.2 billion
30	Defense: Navy	\$419.1 million
45	Defense: Air Force	\$190.9 million
14	State Department	\$152 million
1	Defense: Defense Contract Management Agency	\$133.5 million
273	Homeland Security Department	\$12.1 million
350	Agriculture Department	\$5 million

	BGOV200 Change
29	↑ 4
13	↑1
37	↑ 7
23	↓22
13	↓1
1	No change
190	↓83
290	↓60

Category Ranking All Federal Contracts		
Equipment-Related Services	#7	
Transportation and Logistics Services	#7	
Human Capital	#62	
Facilities and Construction	#70	
Professional Services	#137	
Aircraft, Ships, Subs and Land Combat Vehicles	#238	
Information Technology	#290	

Dell Technologies Inc.

Headquarters: Round Rock, TX, United States

Type: Public

Total revenue: \$94.2 billion Market cap: \$66.4 billion

2020 federal contracts: \$2.0 billion

Prior BGOV200 rank: 61

Dell Technologies Inc. provides computer products. The company offers laptops, desktops, tablets, workstations, servers, monitors, printers, gateways, software, storage, and networking products. Dell Technologies serves customers worldwide.

Age	ncy / Department Ranking	FY 2020 Contracts		BGOV200 Change
39	Department of Defense	\$1.2 billion	83	↑44
32	Defense: Army	\$497.8 million	78	↑46
20	Defense: Air Force	\$449.6 million	41	↑21
9	Veterans Affairs Department	\$409.7 million	8	↓1
32	Homeland Security Department	\$125 million	23	↓9
4	Social Security Administration	\$118.5 million	3	↓1
1	Defense: Washington Headquarters Services	\$93.8 million	116	↑115
184	Defense: Navy	\$55.2 million	245	↑61
17	Commerce Department	\$54.8 million	12	↓ 5
34	Agriculture Department	\$53.1 million	25	↓9
122	Health and Human Services Department	\$51.2 million	90	↓32
28	Defense: Defense Health Agency	\$35.8 million	30	↑2
29	Transportation Department	\$32.4 million	29	No change
13	Interior Department	\$26 million	9	↓ 4
35	Treasury Department	\$21.8 million	228	↑193
43	Defense: Defense Information Systems Agency	\$20.6 million	522	↑479
27	Environmental Protection Agency	\$11.7 million	227	↑200
21	Defense: Defense Finance and Accounting Service	\$3.7 million	85	↑64
11	Nuclear Regulatory Commission	\$3.4 million	266	↑255
18	Smithsonian Institution	\$3.2 million	27	↑9
290	National Aeronautics and Space Administration	\$3.1 million	287	↓3
407	Justice Department	\$2.7 million	470	↑63
2	National Labor Relations Board	\$2.3 million	n/a	n/a
17	Defense: Defense Media Activity	\$1.7 million	n/a	n/a
441	State Department	\$1.4 million	393	↓48

Category Ranking All Federal Contracts		
Information Technology	#6	
Office Management	#210	
Research & Development	#313	
Electronic Comm Services	#354	
Electronic and Comm Equipment	#387	
Professional Services	#392	

Johns Hopkins Health System Corp.

Headquarters: Baltimore, MD, United States

Type: University

Total revenue: \$6.4 billion

Market cap: n/a

2020 federal contracts: \$2.0 billion

Prior BGOV200 rank: 43

Johns Hopkins University operates as a nonprofit institution that provides a variety of services. The university offers education and related services to students, research and related services to sponsoring organizations, and professional medical care to patients.

Johns Hopkins maintains facilities and operates education programs worldwide.

Age	ency / Department Ranking	FY 2020 Contracts
32	Department of Defense	\$1.7 billion
21	Defense: Navy	\$608.6 million
6	Defense: Defense Health Agency	\$418.4 million
13	National Aeronautics and Space Administration	\$279.8 million
9	Defense: Missile Defense Agency	\$167.3 million
100	Defense: Air Force	\$78.8 million
207	Defense: Army	\$61.1 million
11	Defense: Defense Advanced Research Projects Agency	\$51.8 million
121	Health and Human Services Department	\$51.3 million
112	Homeland Security Department	\$34.2 million
23	Defense: US Special Operations Command	\$33.2 million
63	Defense: Defense Information Systems Agency	\$13.1 million
86	Agency for International Development	\$7.8 million
51	Social Security Administration	\$6 million
184	Transportation Department	\$5.1 million
264	State Department	\$3.5 million
43	Defense: Washington Headquarters Services	\$2.7 million
94	Defense: Defense Threat Reduction Agency	\$1.2 million

BGOV200 Change
↑2
↑1
↓1
↑ 4
↓ 2
↓14
↑215
↓ 2
↓53
↑ 4
↑8
↑222
↑900
n/a
↑147
↓69
n/a
n/a

Category Ranking All Federal Contracts	
Research & Development	#9
Medical	#26
Professional Services	#55
Human Capital	#342
Information Technology	#928

Bell-Boeing Joint Project Office

Headquarters: St Louis, MO, United States

Type: Private
Total revenue: n/a
Market cap: n/a

2020 federal contracts: \$1.9 billion

Prior BGOV200 rank: 44

Bell-Boeing Joint Project Office's line of business includes the manufacturing or assembling of complete aircraft, including the V-22.

Agency / Department Ranking		FY 2020 Contracts
28	Department of Defense	\$2 billion
8	Defense: Navy	\$1.9 billion
177	Defense: Defense Logistics Agency	\$25.5 million

Prior BGOV200 Rank Change		
30	↑2	
10	↑2	
80	↓97	

Category Ranking All Federal Contracts		
Aircraft, Ships, Subs and Land Combat Vehicles	#10	
Sustainment Supplies and Equipment	#10	
Equipment-Related Services	#23	
Electronic and Comm Equipment	#126	
Miscellaneous Supplies and Equipment	#195	
Industrial Products and Services	#303	
Professional Services	#452	
Weapons & Ammunition	#737	

Sierra Nevada Corp.

Headquarters: Sparks, NV, United States

Type: Private

Total revenue: \$1.2 billion

Market cap: n/a

2020 federal contracts: \$1.9 billion

Prior BGOV200 rank: 49

Sierra Nevada Corp. is a prime systems integrator and electronic systems provider. The company is a high-tech electronics, engineering, and manufacturing corporation that provides products and services to the electronic, avionic, and communication industries.

Age	ency / Department Ranking	FY 2020 Contracts
34	Department of Defense	\$1.5 billion
8	Defense: Air Force	\$1.1 billion
12	National Aeronautics and Space Administration	\$345.1 million
8	Defense: US Special Operations Command	\$146.2 million
97	Defense: Army	\$138.5 million
47	Homeland Security Department	\$96.1 million
140	Defense: Navy	\$72.4 million
46	Defense: Defense Advanced Research Projects Agency	\$8.9 million
5	Defense: National Security Agency	\$7.2 million
91	Defense: Defense Threat Reduction Agency	\$1.3 million

	BGOV200 Change
37	↑3
9	↑1
25	↑13
11	↑ 3
222	↑125
46	↓1
194	↑54
42	↓ 4
5	No change
97	↑ 6

Category Ranking All Federal Contract	ts
Transportation and Logistics Services	#6
Electronic and Comm Equipment	#11
Aircraft, Ships, Subs and Land Combat Vehicles	#15
Sustainment Supplies and Equipment	#22
Research & Development	#44
Human Capital	#47
Information Technology	#84
Equipment-Related Services	#86
Professional Services	#131

Merck & Co. Inc.

Headquarters: Kenilworth, NJ, United States

Type: Public

Total revenue: \$42.2 billion Market cap: \$229 billion

2020 federal contracts: \$1.8 billion

Prior BGOV200 rank: 50

Merck & Co. Inc. is a global health care company that delivers health solutions through its prescription medicines, vaccines, biologic therapies, animal health, and consumer care products, which it markets directly and through its joint ventures. The company has operations in pharmaceuticals, animal health, and consumer care.

Age	ency / Department Ranking	FY 2020 Contracts
1	Health and Human Services Department	\$1.9 billion
424	Interior Department	\$1.6 million

Prior BGOV200 Rank Change		Category Ranking All Federal Contracts		
1	No change	Medical		
374	↓50	Research & Development	#1	

#6

#151

MITRE Corp.

Headquarters: Bedford, MA, United States

Type: Private

Total revenue: \$1.3 billion

Market cap: n/a

2020 federal contracts: \$1.7 billion

Prior BGOV200 rank: 47

MITRE Corp. operates as a nonprofit organization. The company focuses on systems engineering, research and development, and enterprise modernization information technology, and manages federally funded research and development centers.

Age	ncy / Department Ranking	FY 2020 Contracts	_	BGOV200 Change
48	Department of Defense	\$986.2 million	48	No change
22	Defense: Air Force	\$412.5 million	26	↑ 4
31	Health and Human Services Department	\$253.2 million	22	↓ 9
88	Defense: Army	\$150 million	91	↑3
27	Homeland Security Department	\$148.5 million	27	No change
7	Transportation Department	\$147 million	6	↓1
96	Defense: Navy	\$113.4 million	81	↓15
54	Veterans Affairs Department	\$64.4 million	51	↓3
21	Treasury Department	\$61 million	19	↓ 2
14	Defense: Missile Defense Agency	\$56.2 million	11	↓3
33	Justice Department	\$52.4 million	33	No change
19	Commerce Department	\$51.8 million	18	↓1
31	Defense: Defense Information Systems Agency	\$29.7 million	n/a	n/a
5	Defense: Washington Headquarters Services	\$29.3 million	n/a	n/a
1	Defense: National Security Agency	\$28.2 million	2	↑1
47	Defense: Defense Health Agency	\$18.9 million	39	↓8
84	Energy Department	\$12 million	185	↑101
5	Federal Communications Commission	\$10.2 million	3	↓ 2
40	Defense: Defense Advanced Research Projects Agency	\$10.1 million	39	↓1
7	Defense: National Geospatial-Intelligence Agency	\$7.4 million	n/a	n/a
5	Defense: Defense Security Cooperation Agency	\$6.2 million	8	↑3
268	State Department	\$3.5 million	551	↑283
47	Securities and Exchange Commission	\$2.6 million	n/a	n/a
122	Defense: US Special Operations Command	\$2.3 million	n/a	n/a
42	Defense: Defense Human Resources Activity	\$1.6 million	n/a	n/a

Category Ranking All Federal Contracts		
Research & Development	#12	
Professional Services	#13	
Information Technology	#160	
Human Capital	#578	

Leonardo SpA

Headquarters: Rome, Italy

Type: Public

Total revenue: \$14.4 billion Market cap: \$7 billion

2020 federal contracts: \$1.7 billion

Prior BGOV200 rank: 45

Leonardo SpA designs, develops, and produces a complete line of commercial and military aircraft, space systems, air defense systems, and air and traffic control equipment. The company also designs and constructs nuclear power plants, rail transportation systems, process control systems, and microprocessors.

Age	ency / Department Ranking	FY 2020 Contracts
30	Department of Defense	\$1.7 billion
22	Defense: Army	\$795.4 million
19	Defense: Navy	\$730.7 million
9	Defense: US Special Operations Command	\$140.5 million
116	Defense: Air Force	\$67.3 million
165	Homeland Security Department	\$22 million
288	Defense: Defense Logistics Agency	\$14.1 million
245	National Aeronautics and Space Administration	\$4.1 million
385	Transportation Department	\$2.1 million
478	Justice Department	\$2 million
170	Agency for International Development	\$1.7 million
174	Defense: Defense Advanced Research Projects Agency	\$1.4 million

Prior	BGOV200
	Change
32	↑2
15	↓ 7
25	↑ 6
8	↓1
99	↓17
2355	↑2,190
260	↓28
261	↑16
431	↑46
367	↓111
221	↑51
40	↓134

Category Ranking All Federal Contract	ts
Electronic and Comm Equipment	#6
Weapons & Ammunition	#10
Aircraft, Ships, Subs and Land Combat Vehicles	#18
ndustrial Products and Services	#28
nformation Technology	#28
Equipment-Related Services	#40
Sustainment Supplies and Equipment	#55
Professional Services	#107
Research & Development	#119
Fransportation and ∟ogistics Services	#234
Facilities and Construction	#289
Security and Protection	#413

Vectrus Inc.

Headquarters: Colorado Springs, CO, United States

Type: Public

Total revenue: \$1.2 billion Market cap: \$654.1 million

2020 federal contracts: \$1.6 billion

Prior BGOV200 rank: 58

Vectrus Inc. supplies infrastructure asset management, logistics, and supply chain management services, as well as information technology and network communication services. The company serves U.S. government customers worldwide.

Ago	ency / Department Ranking	FY 2020 Contracts
31	Department of Defense	\$1.7 billion
14	Defense: Army	\$1.2 billion
33	Defense: Air Force	\$259.4 million
60	Defense: Navy	\$193 million
36	Defense: Defense Information Systems Agency	\$23.7 million
198	Transportation Department	\$4.7 million
148	Treasury Department	\$4.3 million
434	National Aeronautics and Space Administration	\$1.6 million
23	Defense: Defense Security Cooperation Agency	\$1.2 million

Prior BGOV200 Rank Change			
39	↑8		
20	↑ 6		
35	↑2		
160	↑100		
25	↓11		
144	↓54		
87	↓61		
n/a	n/a		
n/a	n/a		

Category Ranking All Federal Contracts		
Facilities and Construction	#18	
Transportation and Logistics Services	#32	
Miscellaneous Supplies and Equipment	#36	
Equipment-Related Services	#39	
Information Technology	#47	
Security and Protection	#84	
Professional Services	#123	
Sustainment Supplies and Equipment	#343	

PAE Inc.

Headquarters: Falls Church, VA, United States

Type: Public

Total revenue: \$2.7 billion Market cap: \$842.1 million

2020 federal contracts: \$1.6 billion

Prior BGOV200 rank: 38

PAE Inc. operates as a defense and government services contractor. The company provides operational support, analysis and training, intelligence analysis support, infrastructure operations, management and maintenance, logistics and material support, security, maintenance repair and overhaul, and information optimization services. PAE serves customers worldwide.

Age	ency / Department Ranking	FY 2020 Contracts
1	State Department	\$659.3 million
77	Department of Defense	\$520.3 million
42	Defense: Navy	\$274.1 million
15	Homeland Security Department	\$266.5 million
69	Defense: Army	\$180.1 million
26	Justice Department	\$56.4 million
47	National Aeronautics and Space Administration	\$54.2 million
23	Agency for International Development	\$39.2 million
11	Defense: Defense Threat Reduction Agency	\$33.1 million
26	Defense: US Special Operations Command	\$29.5 million
45	Commerce Department	\$19.6 million
196	Treasury Department	\$2.9 million
34	Defense: Defense Counterintelligence and Security	\$2 million
178	Defense: Defense Advanced Research Projects Agency	\$1.3 million

BGOV200 Change
↑1
↓30
↓9
↓ 7
↓42
↑79
↓10
↓9
↑3
↓ 7
↑ 5
n/a
n/a
n/a

Category Ranking All Federal Contracts		
Human Capital	#12	
Equipment-Related Services	#15	
Facilities and Construction	#30	
Professional Services	#42	
Security and Protection	#46	
Transportation and Logistics Services	#46	
Electronic and Comm Equipment	#59	
Research & Development	#71	
Medical	#258	
Information Technology	#327	
Sustainment Supplies and Equipment	#660	

Savannah River Nuclear Solutions LLC

Headquarters: Aiken, SC, United States

Type: Private
Total revenue: n/a
Market cap: n/a

2020 federal contracts: \$1.6 billion

Prior BGOV200 rank: 53

Savannah River Nuclear Solutions LLC, a joint venture between Fluor Corp., Huntington Ingalls Industries, and Honeywell International Inc., manages the nuclear weapons stockpile, nuclear materials, and the environment at the Savannah River Site and the Savannah River National Laboratory for the Energy Department.

Ag	gency / Department Ranking	FY 2020 Contracts		or BGOV200 nk Change	Category Ranking All Federal Contract	:ts
8	Energy Department	\$1.6 billion	7	↓1	Facilities and Construction	#8

Federal Resources Supply Co.

Headquarters: Stevensville, MD, United States

Type: Private

Total revenue: \$43.1 million

Market cap: n/a

2020 federal contracts: \$1.5 billion

Prior BGOV200 rank: 169

Federal Resources Supply Co. provides mission critical solutions for military personnel and first responders. The company distributes maritime, fire safety, law enforcement, military, and industrial supplies. Federal Resources Supply operates in the United States.

Age	ency / Department Ranking	FY 2020 Contracts
33	Department of Defense	\$1.5 billion
4	Defense: Defense Logistics Agency	\$1.4 billion
184	Defense: Army	\$68.2 million
271	Justice Department	\$4.4 million
120	Defense: US Special Operations Command	\$2.4 million

Prior BGOV200 Rank Change		
104	↑71	
19	↑15	
486	↑302	
350	↑79	
295	175	

Category Ranking All Federal Contracts		
Medical	#10	
Sustainment Supplies and Equipment	#14	
Industrial Products and Services	#19	
Miscellaneous Supplies and Equipment	#43	
Security and Protection	#148	
Office Management	#169	
Weapons & Ammunition	#244	
Clothing, Textiles and Subsistence	#279	
Electronic Comm Services	#309	
Electronic and Comm Equipment	#657	

United Launch Alliance LLC

Headquarters: Centennial, CO, United States

Type: Private

Total revenue: \$1.8 billion

Market cap: n/a

2020 federal contracts: \$1.3 billion

Prior BGOV200 rank: 41

United Launch Alliance LLC is a joint venture between Lockheed Martin Corp. and Boeing Co. that provides spacecraft launch services.

Agency / Department Ranking		FY 2020 Contracts
7	Defense: Air Force	\$1.1 billion
43	Department of Defense	\$1.1 billion
14	National Aeronautics and Space Administration	\$275.8 million

Prior BGOV200 Rank Change		
6	↓1	
31	↓12	
13	↓1	

Category Ranking All Federal Contracts		
Transportation and Logistics Services	#1	
Research & Development	#78	

University of California

Headquarters: Oakland, CA, United States

Type: University

Total revenue: \$32.5 billion

Market cap: n/a

2020 federal contracts: \$1.3 billion

Prior BGOV200 rank: 54

The University of California is a public university system with campuses in Berkeley, Davis, Irvine, Los Angeles, Merced, Riverside, San Diego, San Francisco, Santa Barbara, and Santa Cruz. The university also boasts national labs, medical centers, museums, art galleries, concert halls, observatories, and more.

Agency / Department Ranking		FY 2020 Contracts
9	Energy Department	\$1.2 billion
28	National Aeronautics and Space Administration	\$103 million
406	Defense: Navy	\$22.6 million
303	Health and Human Services Department	\$16.5 million
32	Defense: Defense Advanced Research Projects Agency	\$14.3 million
328	Veterans Affairs Department	\$9.5 million
244	Transportation Department	\$3.6 million
364	Interior Department	\$2 million
123	Environmental Protection Agency	\$1.6 million

	BGOV200 Change
8	↓1
30	↑2
850	↑444
298	↓ 5
23	↓9
323	↓ 5
577	↑333
113	↓251
80	↓43

Category Ranking All Federal Contracts	
Facilities and Construction	#13
Research & Development	#52
Sustainment Supplies and Equipment	#159
Human Capital	#266
Medical	#323

Arctic Slope Regional Corp.

Headquarters: Anchorage, AK, United States

Type: Private

Total revenue: \$2.2 billion

Market cap: n/a

2020 federal contracts: \$1.3 billion

Prior BGOV200 rank: 51

Arctic Slope Regional Corp., through its subsidiaries, offers engineering services, financial management, oil and gas support services, petroleum refining and distribution, civil construction, and communications.

Age	ncy / Department Ranking	FY 2020 Contracts	_	BGOV200 Change
70	Department of Defense	\$574.8 million	59	↓11
11	National Aeronautics and Space Administration	\$377.7 million	10	↓1
38	Defense: Air Force	\$222.2 million	50	↑12
119	Defense: Army	\$120.2 million	55	↓64
55	Defense: Defense Logistics Agency	\$96.7 million	41	↓14
13	Transportation Department	\$62.5 million	12	↓1
71	Homeland Security Department	\$59.3 million	47	↓24
24	Justice Department	\$59.2 million	195	↑171
18	Commerce Department	\$52.2 million	10	↓8
16	Defense: Missile Defense Agency	\$43 million	19	↑3
9	Environmental Protection Agency	\$41.4 million	2	↓ 7
49	Agriculture Department	\$39.9 million	9	↓ 40
168	Health and Human Services Department	\$34.6 million	429	↑261
34	Defense: Defense Health Agency	\$29.1 million	21	↓13
6	Defense: Defense Counterintelligence and Security	\$27 million	n/a	n/a
425	Defense: Navy	\$21.5 million	424	↓1
24	Labor Department	\$17.5 million	14	↓10
91	State Department	\$16.8 million	1026	↑935
68	Defense: Defense Information Systems Agency	\$11.9 million	110	↑42
65	Treasury Department	\$11.5 million	63	↓ 2
72	Interior Department	\$8.2 million	309	↑237
128	Energy Department	\$5 million	81	↓47
42	Housing and Urban Development Department	\$4.8 million	46	↑ 4
8	Nuclear Regulatory Commission	\$4.2 million	n/a	n/a

Category Ranking All Federal Contrac
Professional Services
Information Technology
Transportation and Logistics Services
Facilities and Construction
Research & Development
Human Capital
Travel and Lodging

I Contracts

#24

#42

#44

#48

#73

#84

#121

GlaxoSmithKline PLC

Headquarters: Middlesex, United Kingdom

Type: Public

Total revenue: \$41.1 billion Market cap: \$119.6 billion

2020 federal contracts: \$1.2 billion

Prior BGOV200 rank: 71

GlaxoSmithKline Plc is a research-based pharmaceutical company. The company develops, manufactures, and markets vaccines, prescription and over-the-counter medicines, as well as health-related consumer products. GlaxoSmithKline provides products for infections, depression, skin conditions, asthma, heart and circulatory disease, and cancer.

Agency / Department Ranking		FY 2020 Contracts
7	Health and Human Services Department	\$948.4 million
113	Department of Defense	\$342.4 million
43	Defense: Army	\$342.2 million
447	Veterans Affairs Department	\$6.8 million

Prior BGOV200 Rank Change		
5	↓ 2	
8292	↑8,179	
5396	↑5,353	
344	↓103	

Category Ranking All Federal Contracts	
Medical	#7
Research & Development	#193

Verizon Communications Inc.

Headquarters: New York, NY, United States

Type: Public

Total revenue: \$130.8 billion Market cap: \$250 billion

2020 federal contracts: \$1.2 billion

Prior BGOV200 rank: 76

Verizon Communications Inc. is an integrated telecommunications company that provides wireline voice and data services, wireless services, internet services, and published directory information. The company also provides network services for the federal government, including business phone lines, data services, telecommunications equipment, and pay phones.

Age	ncy / Department Ranking	FY 2020 Contracts		BGOV200 Change
55	Department of Defense	\$789.1 million	64	↑9
28	Defense: Army	\$557.1 million	141	↑113
2	Social Security Administration	\$193.6 million	21	↑19
95	Health and Human Services Department	\$74.5 million	96	↑1
11	Defense: Defense Information Systems Agency	\$71.5 million	2	↓9
172	Defense: Navy	\$57.8 million	163	↓ 9
37	Justice Department	\$47.8 million	48	↑11
174	Defense: Air Force	\$42.6 million	180	↑ 6
24	Treasury Department	\$38.7 million	20	↓ 4
118	Homeland Security Department	\$32.3 million	91	↓27
25	Interior Department	\$17.5 million	13	↓12
147	Agriculture Department	\$16.6 million	253	↑106
212	Veterans Affairs Department	\$14.8 million	488	↑276
4	Defense: Defense Contract Management Agency	\$12.3 million	18	↑14
93	Transportation Department	\$10.5 million	80	↓13
14	Defense: Department of Defense Education Activity	\$9.1 million	69	↑55
101	Commerce Department	\$8.4 million	116	↑15
62	Labor Department	\$6.3 million	55	↓ 7
4	Legislative Branch	\$4.4 million	5	↑1
10	Nuclear Regulatory Commission	\$3.9 million	156	↑146
80	Environmental Protection Agency	\$3 million	61	↓19
6	Commodity Futures Trading Commission	\$3 million	15	↑ 9
33	Small Business Administration	\$2.8 million	21	↓12
185	Energy Department	\$2.6 million	192	↑7
212	Defense: Defense Health Agency	\$2.3 million	338	↑126

Category Ranking All Federal Contrac	ts
Information Technology	#12
Research & Development	#205
Electronic and Comm Equipment	#793

Emergent BioSolutions Inc.

Headquarters: Gaithersburg, MD, United States

Type: Public

Total revenue: \$782.4 million Market cap: \$2.9 billion

2020 federal contracts: \$1.2 billion

Prior BGOV200 rank: 90

Emergent BioSolutions Inc. is a global specialty biopharmaceutical company. The company develops, manufactures, and delivers a portfolio of medical countermeasures for biological and chemical threats as well as emerging infectious diseases. Emergent also develops and commercializes therapeutics and other specialty products for hospitals and clinics.

Agency / Department Ranking		FY 2020 Contracts
3	Health and Human Services Department	\$1.2 billion
339	Defense: Army	\$34.6 million
326	Veterans Affairs Department	\$9.5 million

	GOV200 Change
6	↑ 3
1297	↑958
301	↓25

Category Ranki All Federal Con	
Research & Development	#17
Medical	#21
Facilities and	#295

Parsons Corp.

Headquarters: Centreville, VA, United States

Type: Public

Total revenue: \$3.5 billion Market cap: \$4.2 billion

2020 federal contracts: \$1.2 billion

Prior BGOV200 rank: 57

Parsons is a leading disruptive technology provider in the global defense, intelligence, and critical infrastructure markets, with capabilities across cybersecurity, missile defense, space, connected infrastructure, and smart cities.

Age	ncy / Department Ranking	FY 2020 Contracts
50	Department of Defense	\$927.2 million
6	Defense: Missile Defense Agency	\$275.8 million
54	Defense: Army	\$249.1 million
43	Defense: Air Force	\$193.5 million
69	Defense: Navy	\$168.3 million
8	Transportation Department	\$138.2 million
28	Energy Department	\$137.9 million
153	Homeland Security Department	\$24.7 million
18	Labor Department	\$20.6 million
17	Defense: Defense Threat Reduction Agency	\$20 million
5	Defense: Virginia Contracting Activity	\$8.2 million
129	General Services Administration	\$7.4 million
113	Defense: US Special Operations Command	\$2.6 million
27	Smithsonian Institution	\$1.9 million
496	Defense: USACE - Civilian Programs	\$1.1 million

	BGOV200 Change
45	↓ 5
5	↓1
37	↓17
82	↑39
63	↓ 6
4	↓ 4
26	↓ 2
226	↑73
18	No change
15	↓2
2	↓ 3
251	↑122
25	↓88
22	↓ 5
284	↓212

Category Ranking All Federal Contract	ts
Professional Services	#29
Research & Development	#30
Electronic and Comm Equipment	#38
Weapons & Ammunition	#38
Facilities and Construction	#41
Security and Protection	#401
Industrial Products and Services	#546
Information Technology	#574

Maximus Inc.

Headquarters: Reston, VA, United States

Type: Public

Total revenue: \$2.8 billion Market cap: \$4.7 billion

2020 federal contracts: \$1.2 billion

Prior BGOV200 rank: 164

Maximus Inc. provides program management and consulting services to state and local governments throughout the U.S. The company's services are designed to make government operations more efficient and cost effective while improving the quality of the services provided to program beneficiaries.

Age	ency / Department Ranking	FY 2020 Contracts		BGOV200 Change
11	Health and Human Services Department	\$662.7 million	41	↑30
5	Commerce Department	\$180 million	24	↑19
13	Treasury Department	\$123.2 million	16	↑ 3
6	Education Department	\$112.7 million	8	↑2
2	Securities and Exchange Commission	\$38 million	n/a	n/a
128	Homeland Security Department	\$30.8 million	n/a	n/a
52	Energy Department	\$26.6 million	n/a	n/a
485	Defense: Army	\$21.9 million	n/a	n/a
31	Social Security Administration	\$11 million	26	↓ 5
30	Environmental Protection Agency	\$10.4 million	n/a	n/a
2	Consumer Financial Protection Bureau	\$8.9 million	n/a	n/a
89	Defense: Defense Information Systems Agency	\$8.3 million	n/a	n/a
55	Labor Department	\$8 million	11	↓44
496	Agriculture Department	\$2.8 million	n/a	n/a
192	Defense: Defense Health Agency	\$2.8 million	234	↑42
35	Office of Personnel Management	\$2.6 million	164	↑129

Category Ranking All Federal Contracts		
Professional Services	#17	
Information Technology	#23	

62 Bfbc LLC

Headquarters: Bozeman, MT, United States

Type: Private Total revenue: n/a Market cap: n/a

2020 federal contracts: \$1.2 billion

Prior BGOV200 rank: 135

Bfbc LLC was founded in 2018. The company's line of business includes the operation of nonclassifiable establishments.

Agency / Department Ranking		FY 2020 Contracts
11	Defense: Army	\$1.3 billion
38	Department of Defense	\$1.3 billion

Prior BGOV200 Rank Change			
28	↑17		
79	<u>†</u> 41		

Category Rank All Federal Con	
Facilities and Construction	#10

63 Akima LLC

Headquarters: Kotzebue, AK, United States

Type: Private

Total revenue: \$1.1 billion

Market cap: n/a

2020 federal contracts: \$1.2 billion

Prior BGOV200 rank: 85

Akima LLC, the holding company for NANA's federal group, provides mission-essential services, products and solutions in six core areas: information technology, systems engineering, base operations and logistics, aviation, protective services and detention management, and construction.

Age	ncy / Department Ranking	FY 2020 Contracts		BGOV200 Change
73	Department of Defense	\$537.7 million	112	↑39
60	Defense: Army	\$219.7 million	79	↑19
3	Justice Department	\$206.8 million	16	↑13
57	Defense: Air Force	\$146.9 million	77	↑20
33	Homeland Security Department	\$122.6 million	24	↓9
20	State Department	\$97.2 million	80	↑60
87	Health and Human Services Department	\$78.5 million	63	↓24
214	Defense: Navy	\$49.9 million	373	↑159
57	National Aeronautics and Space Administration	\$39.8 million	68	↑11
31	Defense: Defense Health Agency	\$32.4 million	59	↑28
40	Commerce Department	\$24.9 million	42	↑2
46	Transportation Department	\$20.5 million	224	↑178
2	Federal Communications Commission	\$20.3 million	n/a	n/a
8	Defense: Defense Counterintelligence and Security	\$18.7 million	15	↑7
43	Treasury Department	\$17.9 million	90	↑47
41	Defense: US Special Operations Command	\$15.6 million	58	↑17
69	Energy Department	\$15.3 million	168	↑99
161	Agriculture Department	\$14.8 million	79	↓82
33	Interior Department	\$13.6 million	31	↓2
5	Defense: US Transportation Command	\$12.2 million	16	↑11
327	Defense: Defense Logistics Agency	\$11.8 million	410	↑83
75	Agency for International Development	\$11 million	54	↓21
13	Office of Personnel Management	\$6.7 million	89	↑76
44	Social Security Administration	\$6.7 million	66	↑22
9	Defense: Defense Technical Information Center	\$6.6 million	n/a	n/a

Category Ranking All Federal Contrac	ts
Office Management	#1
Security and Protection	#19
Information Technology	#25
Professional Services	#62
Transportation and Logistics Services	#66
Weapons & Ammunition	#70
Equipment-Related Services	#99
Facilities and Construction	#110
Human Capital	#248
Electronic Comm Services	#270
Electronic and Comm Equipment	#315
Travel and Lodging	#350
Research & Development	#374
Industrial Products and Services	#544

Rolls-Royce Holdings PLC

Headquarters: London, United Kingdom

Type: Public

Total revenue: \$20.9 billion Market cap: \$16.5 billion

2020 federal contracts: \$1.1 billion

Prior BGOV200 rank: 59

Rolls-Royce Holdings Plc manufactures aero, marine, and industrial gas turbines for civil and military aircraft. The group designs, constructs, and installs power generation systems, transmission and distribution systems, and equipment for the marine propulsion, oil and gas pumping, and defense markets.

Age	ency / Department Ranking	FY 2020 Contracts
40	Department of Defense	\$1.1 billion
20	Defense: Navy	\$664.4 million
25	Defense: Air Force	\$393.3 million
64	Defense: Defense Logistics Agency	\$89.1 million
96	Homeland Security Department	\$40 million
499	National Aeronautics and Space Administration	\$1.2 million

	BGOV200 Change
40	No change
18	↓2
27	↑2
34	↓30
105	↑ 9
1466	↑967

Category Ranking All Federal Contract	ts
Sustainment Supplies and Equipment	#9
Equipment-Related Services	#13
Industrial Products and Services	#44
Aircraft, Ships, Subs and Land Combat Vehicles	#71
Professional Services	#74
Electronic and Comm Equipment	#205
Research & Development	#369
Transportation and Logistics Services	#628
Human Capital	#769

Carahsoft Technology Corp.

Headquarters: Reston, VA, United States

Type: Private

Total revenue: \$5.4 billion

Market cap: n/a

2020 federal contracts: \$1.1 billion

Prior BGOV200 rank: 84

Carahsoft Technology Corp. is a software company. The company provides information technology solutions, offering hardware, software, and support solutions to federal, state, and local government agencies.

Age	ncy / Department Ranking	FY 2020 Contracts		BGOV200 Change
69	Department of Defense	\$577.1 million	118	↑49
76	Defense: Army	\$172.5 million	101	↑25
52	Health and Human Services Department	\$153.5 million	51	↓1
67	Defense: Air Force	\$126.2 million	146	<u></u> †79
12	Agriculture Department	\$102.7 million	13	↑1
60	Defense: Defense Logistics Agency	\$92.3 million	501	↑441
125	Defense: Navy	\$79.7 million	101	↓24
26	State Department	\$75.4 million	27	↑1
13	Defense: Defense Information Systems Agency	\$70 million	58	↑45
39	Justice Department	\$47.3 million	37	↓ 2
11	Social Security Administration	\$41.2 million	10	↓1
23	Treasury Department	\$39.2 million	22	↓1
56	Energy Department	\$23 million	66	↑10
199	Homeland Security Department	\$17 million	276	↑77
36	Interior Department	\$12.4 million	37	↑1
80	General Services Administration	\$12 million	56	↓24
36	Labor Department	\$10.7 million	35	↓1
86	Commerce Department	\$10.5 million	84	↓ 2
88	Defense: Defense Health Agency	\$9.4 million	23	↓65
33	Housing and Urban Development Department	\$6.1 million	30	↓ 3
8	Consumer Financial Protection Bureau	\$5.5 million	2	↓ 6
187	Transportation Department	\$5.1 million	248	<u></u> †61
11	Defense: Defense Contract Management Agency	\$4.6 million	36	↑25
234	National Aeronautics and Space Administration	\$4.5 million	232	↓ 2

\$4.3 million

117

No change

Category Ranking All Federal Contrac	ts
Information Technology	#15
Professional Services	#134
Human Capital	#159
Electronic and Comm Equipment	#563
Electronic Comm Services	#637
Medical	#639
Office Management	#654
Research & Development	#884

117 Agency for International Development

FedEx Corp.

Headquarters: Memphis, TN, United States

Type: Public

Total revenue: \$69.6 billion Market cap: \$41.1 billion

2020 federal contracts: \$1.1 billion

Prior BGOV200 rank: 60

FedEx Corp. delivers packages and freight to multiple countries and territories through an integrated global network. The company provides worldwide express delivery, ground small-parcel delivery, less-than-truckload freight delivery, supply chain management services, customs-brokerage services, and trade facilitation and electronic commerce solutions.

Age	ency / Department Ranking	FY 2020 Contracts
53	Department of Defense	\$812.6 million
17	Defense: Air Force	\$609.7 million
11	Veterans Affairs Department	\$251.4 million
74	Health and Human Services Department	\$95.7 million
347	Defense: Defense Logistics Agency	\$11 million
143	Justice Department	\$8.7 million
410	Agriculture Department	\$3.8 million
257	Transportation Department	\$3.5 million
24	Defense: US Transportation Command	\$1.2 million

	BGOV200 Change
44	↓ 9
17	No change
10	↓1
1183	↑1,109
457	↑110
104	↓39
352	↓58
2412	↑2,155
17	↓ 7

Category Ranking All Federal Contracts	
Travel and Lodging	#3
Transportation and Logistics Services	#5
Office Management	#754

67 Pfizer Inc.

Headquarters: New York, NY, United States

Type: Public

Total revenue: \$53.6 billion Market cap: \$223.2 billion

2020 federal contracts: \$1.1 billion

Prior BGOV200 rank: 69

Pfizer Inc. is a research-based, global pharmaceutical company that discovers, develops, manufactures, and markets medicines for humans and animals. The company's products include prescription pharmaceuticals, nonprescription self-medications, and animal health products such as anti-infective medicines and vaccines.

Ag	gency / Department Ranking	FY 2020 Contracts		or BGOV200 nk Change	Category Ranking All Federal Contract	:ts
4	Health and Human Services Department	\$1.2 billion	4	No change	Medical	#9
					Industrial Products and Services	#115
					Research & Development	#493

AT&T Inc.

Headquarters: Dallas, TX, United States

Type: Public

Total revenue: \$170.7 billion Market cap: \$281.8 billion

2020 federal contracts: \$1.1 billion

Prior BGOV200 rank: 78

AT&T Inc. is a communications holding company. The company, through its subsidiaries and affiliates, provides local and long-distance phone service, wireless and data communications, internet access and messaging, IP-based and satellite television, security services, telecommunications equipment, and directory advertising and publishing.

Age	ncy / Department Ranking	FY 2020 Contracts	_	BGOV200 Change
89	Department of Defense	\$452.8 million	162	↑73
12	Veterans Affairs Department	\$248 million	12	No change
90	Defense: Army	\$144.5 million	237	↑147
86	Defense: Navy	\$130.5 million	157	↑71
14	Treasury Department	\$122.7 million	10	↓ 4
45	Homeland Security Department	\$99.6 million	55	↑10
90	Defense: Air Force	\$87.7 million	93	↑ 3
27	State Department	\$71.9 million	21	↓ 6
17	Defense: Defense Information Systems Agency	\$60.6 million	22	↑ 5
43	Justice Department	\$41.4 million	98	↑55
10	Housing and Urban Development Department	\$28.3 million	8	↓ 2
242	Health and Human Services Department	\$22.7 million	100	↓142
87	Transportation Department	\$11.1 million	231	↑144
82	Agency for International Development	\$9.3 million	82	No change
94	Defense: Defense Health Agency	\$8.8 million	884	↑790
54	Labor Department	\$8.2 million	150	↑96
46	Education Department	\$8 million	76	↑30
3	Agency for Global Media, U.S.	\$6.4 million	11	↑8
161	General Services Administration	\$5.5 million	266	↑105
130	Interior Department	\$5.5 million	173	↑43
15	Federal Communications Commission	\$4.1 million	13	↓ 2
203	Commerce Department	\$3.6 million	208	↑ 5
41	Securities and Exchange Commission	\$3.4 million	31	↓10
85	Social Security Administration	\$2.7 million	98	↑13
37	Office of Personnel Management	\$2.4 million	38	↑1

Category Ranking All Federal Contrac	ts
Information Technology	#13
Electronic and Comm Equipment	#191
Transportation and Logistics Services	#268
Research & Development	#312
Professional Services	#393
Electronic Comm Services	#822

Space Exploration Technologies Corp.

Headquarters: Hawthorne, CA, United States

Type: Private

Total revenue: \$2.5 billion

Market cap: n/a

2020 federal contracts: \$1.1 billion

Prior BGOV200 rank: 56

Space Exploration Technologies Corp. (SpaceX) designs and manufactures rockets and spacecraft. The company develops crew and cargo capsules; main and upper stage engines; cryogenic tank structure; avionics, guidance and control software; and group support equipment.

Agency / Department Ranking		FY 2020 Contracts
6	National Aeronautics and Space Administration	\$848 million
30	Defense: Air Force	\$304.7 million
129	Department of Defense	\$304.7 million

	GOV200 Change
6	No change
22	↓8
94	↓35

Category Ranking All Federal Contracts		
Transportation and Logistics Services	#3	
Research & Development	#41	

Aerospace Corp.

Headquarters: El Segundo, CA, United States

Type: Private

Total revenue: \$916.6 million

Market cap: n/a

2020 federal contracts: \$1.1 billion

Prior BGOV200 rank: 66

Aerospace Corp. provides technical and scientific research to national security space programs. The company offers systems engineering, testing, analysis, development, acquisition support, launch readiness, certification, and anomaly resolution to commercial companies, universities, and some international organizations.

Age	ency / Department Ranking	FY 2020 Contracts
9	Defense: Air Force	\$1 billion
45	Department of Defense	\$1 billion
39	National Aeronautics and Space Administration	\$65.3 million
74	Energy Department	\$14.3 million
74	Commerce Department	\$12.4 million
247	Interior Department	\$3 million

	GOV200 Change
10	↑1
43	↓ 2
39	No change
n/a	n/a
69	↓ 5
439	192

Category Ranking All Federal Contracts		
Professional Services	#11	
Research & Development	#107	

Massachusetts Institute of Technology

Headquarters: Cambridge, MA, United States

Type: University

Total revenue: \$3.9 billion

Market cap: n/a

2020 federal contracts: \$1.1 billion

Prior BGOV200 rank: 63

The Massachusetts Institute of Technology is an educational institution. The school offers both undergraduate and graduate degrees in science and technology, and conducts research for government clients.

Age	ency / Department Ranking	FY 2020 Contracts
44	Department of Defense	\$1.1 billion
13	Defense: Air Force	\$837.9 million
10	Defense: Defense Advanced Research Projects Agency	\$53.1 million
15	Defense: Missile Defense Agency	\$48.4 million
359	Defense: Navy	\$26 million
2	Defense: National Security Agency	\$23.6 million
84	National Aeronautics and Space Administration	\$23.6 million
83	Defense: Defense Threat Reduction Agency	\$1.5 million
18	Defense: Virginia Contracting Activity	\$1.1 million

	BGOV200 Change
41	↓ 3
11	↓2
24	↑14
27	↑12
136	↓223
7	↑ 5
79	↓ 5
n/a	n/a
n/a	n/a

Category Ranking All Federal Contracts		
Research & Development	#10	
Aircraft, Ships, Subs and Land Combat Vehicles	#63	
Human Capital	#194	
Professional Services	#521	

Environmental Chemical Corp.

Headquarters: Burlingame, CA, United States

Type: Private
Total revenue: n/a
Market cap: n/a

2020 federal contracts: \$1.1 billion

Prior BGOV200 rank: 136

Environmental Chemical Corp. offers environmental support and consulting services to its clients. The company provides services including design-build, construction, remediation, engineering, emergency response, hazardous waste removal, transportation, and disposal services. Environmental Chemical Corp. contracts with various federal agencies with offices worldwide.

Ago	ency / Department Ranking	FY 2020 Contracts
41	Department of Defense	\$1.1 billion
14	Defense: Navy	\$1.1 billion

	GOV200 Change
81	↑40
21	↑ 7

Category Ranking All Federal Contracts		
Facilities and Construction	#16	
Transportation and Logistics Services	#451	

International Business Machines Corp.

Headquarters: Armonk, NY, United States

Type: Public

Total revenue: \$77.1 billion Market cap: \$123.2 billion

2020 federal contracts: \$1.1 billion

Prior BGOV200 rank: 64

International Business Machines Corp. (IBM) provides computer solutions through the use of advanced information technology. The company's solutions include technologies, systems, products, services, software, and financing. IBM offers its products through its global sales and distribution organization, as well as through a variety of third-party distributors and resellers.

Age	ncy / Department Ranking	FY 2020 Contracts	_	BGOV200 Change
81	Department of Defense	\$481.2 million	76	↓ 5
56	Defense: Army	\$244.7 million	56	No change
29	Homeland Security Department	\$132.2 million	22	↓ 7
5	Social Security Administration	\$114.7 million	5	No change
116	Defense: Navy	\$89.7 million	112	↓ 4
85	Health and Human Services Department	\$79.4 million	50	↓35
18	Treasury Department	\$76.7 million	12	↓ 6
16	Defense: Defense Information Systems Agency	\$65.1 million	10	↓ 6
62	Veterans Affairs Department	\$54.6 million	95	↑33
19	General Services Administration	\$43.4 million	25	↑6
27	Commerce Department	\$34.2 million	14	↓13
63	Justice Department	\$24.5 million	87	↑24
2	Defense: Defense Microelectronics Activity	\$22.5 million	3	↑1
359	Defense: Air Force	\$19.2 million	449	↑90
12	Housing and Urban Development Department	\$17 million	18	↑6
33	Education Department	\$14.7 million	42	↑9
193	Agriculture Department	\$11.1 million	78	↓115
398	Defense: Defense Logistics Agency	\$9 million	218	↓180
11	Office of Personnel Management	\$7.2 million	14	↑3
29	Securities and Exchange Commission	\$5.1 million	7	↓22
79	Defense: Defense Advanced Research Projects Agency	\$5.1 million	31	↓48
6	National Archives and Records Administration	\$4.2 million	4	↓ 2
18	Federal Communications Commission	\$2.8 million	4	↓14
276	Interior Department	\$2.8 million	66	↓210
227	Defense: Defense Health Agency	\$2.1 million	250	↑23

Category Ranking All Federal Contracts		
Information Technology	#17	
Professional Services	#63	
Human Capital	#126	
Research & Development	#180	

Southwest Valley Constructors Co.

Headquarters: Albequerque, NM, United States

Type: Private

Total revenue: \$9 billion

Market cap: n/a

2020 federal contracts: \$1.1 billion

Prior BGOV200 rank: 46

Southwest Valley Constructors Co. was founded in 2017. The company's line of business includes the construction of industrial buildings and warehouses.

Agency / Department Ranking		FY 2020 Contracts
42	Department of Defense	\$1.1 billion
15	Defense: Army	\$1.1 billion
17	Defense: National Geospatial-Intelligence Agency	\$2.2 million

Prior BGOV200 Rank Change				
33	↓9			
9	↓ 6			
n/a	n/a			

Category Ranki All Federal Con	
Facilities and Construction	#15

Cerner Corp.

Headquarters: North Kansas City, MO, United States

Type: Public

Total revenue: \$5.3 billion Market cap: \$23.8 billion

2020 federal contracts: \$1.1 billion

Prior BGOV200 rank: 79

Cerner Corporation is a worldwide supplier of health care solutions and services. The company's solutions are designed to optimize clinical and financial outcomes for health care organizations ranging from single-doctor practices, to health systems, to entire countries, for the pharmaceutical and medical device industries, and for the health care commerce system.

Agency / Department Ranking		FY 2020 Contracts
3	Veterans Affairs Department	\$1.1 billion
330	Defense: Navy	\$28.1 million
157	Defense: Defense Health Agency	\$3.9 million

Prior BGOV200 Rank Change				
↑1				
↑150				
↓42				

Category Ranking All Federal Contracts		
Information Technology	#14	
Professional Services	#794	

ManTech International Corp.

Headquarters: Fairfax, VA, United States

Type: Public

Total revenue: \$1.9 billion Market cap: \$3.2 billion

2020 federal contracts: \$1.0 billion

Prior BGOV200 rank: 67

ManTech International Corp. delivers a variety of information technology and technical services to U.S. federal government customers. The company focuses on critical national defense programs for the intelligence community and Defense Department. ManTech designs, develops, and operates enterprise information technology and communication systems and infrastructures.

Age	ency / Department Ranking	FY 2020 Contracts	
64	Department of Defense	\$642 million	
47	Defense: Army	\$293.3 million	
19	Homeland Security Department	\$209.8 million	
74	Defense: Navy	\$158.5 million	
21	State Department	\$90.9 million	
87	Defense: Air Force	\$89.2 million	
14	Justice Department	\$88.7 million	
19	Defense: Defense Information Systems Agency	\$51.1 million	
154	Health and Human Services Department	\$39.8 million	
40	Defense: Defense Health Agency	\$24 million	
22	Defense: Defense Threat Reduction Agency	\$11.2 million	
43	Defense: Defense Advanced Research Projects Agency	\$9.5 million	
434	Veterans Affairs Department	\$6.9 million	
55	Defense: Missile Defense Agency	\$5.7 million	
9	Consumer Financial Protection Bureau	\$5.4 million	
18	National Science Foundation	\$3 million	

_	BGOV200 Change
60	↓ 4
84	↑37
12	↓ 7
74	No change
17	↓ 4
66	↓21
19	↑ 5
17	↓2
116	↓38
35	↓ 5
20	↓2
26	↓17
265	↓169
35	↓20
13	↑ 4
19	↑1

Category Ranking All Federal Contracts		
Professional Services	#20	
Information Technology	#36	
Research & Development	#59	
Equipment-Related Services	#163	

UChicago Argonne LLC

Headquarters: Chicago, IL, United States

Type: Private

Total revenue: \$3.5 billion

Market cap: n/a

2020 federal contracts: \$1.0 billion

Prior BGOV200 rank: 70

UChicago Argonne LLC is a joint venture of the University of Chicago and Jacobs Engineering Group that manages the Energy Department's Argonne National Laboratory. The joint venture conducts research in basic science, energy, and environmental science, computation biosciences, and national security.

Agency / Department Ranking	FY 2020 Contracts		or BGOV200 nk Change	Category Rankin	
11 Energy Department	\$1.1 billion	9	↓ 2	Facilities and Construction	#17

Serco Group PLC

Headquarters: Hook, United Kingdom

Type: Public

Total revenue: \$3.7 billion Market cap: \$2.6 billion

2020 federal contracts: \$1.0 billion

Prior BGOV200 rank: 86

Serco Group Plc provides outsourcing services to governments, international agencies, and companies worldwide. The company manages facilities, projects, and information technology systems. Serco runs scientific establishments, provides critical information to manage traffic, maintains buildings, and operates railways.

Age	ency / Department Ranking	FY 2020 Contracts
67	Department of Defense	\$616.6 million
26	Defense: Navy	\$511 million
45	Health and Human Services Department	\$202.2 million
40	Homeland Security Department	\$112.4 million
180	Defense: Air Force	\$41.2 million
24	Transportation Department	\$35.7 million
142	Defense: Defense Logistics Agency	\$34.4 million
414	Defense: Army	\$28 million
15	Labor Department	\$26.7 million
3	Pension Benefit Guaranty Corporation	\$24.7 million
92	Commerce Department	\$9.3 million
6	Legislative Branch	\$2.4 million
155	Defense: Defense Advanced Research Projects Agency	\$1.8 million

Prior BGOV200 Rank Change 92 ↑25 35 †9 25 ↓20 33 **↓7** 164 ↓16 26 ↑2 171 ↑29 462 ↑48 94 ↑79 5 ↑2 140 **↑48** 11 **↑**5 n/a

Category Ranking All Federal Contract	ts
Professional Services	#19
Electronic Comm Services	#26
Aircraft, Ships, Subs and Land Combat Vehicles	#68
Information Technology	#73
Facilities and Construction	#77
Equipment-Related Services	#131
Human Capital	#185
Transportation and Logistics Services	#197
Security and Protection	#200
Research & Development	#481
Sustainment Supplies and Equipment	#782

CGI Group Inc.

Headquarters: Montreal, QC, Canada

Type: Public

Total revenue: \$9.1 billion Market cap: \$23.2 billion

2020 federal contracts: \$1.0 billion

Prior BGOV200 rank: 74

CGI Group Inc. provides information technology services. The company's services include management of information technology and business functions, systems integration, consulting, and business solutions. CGI operates in the financial services, telecommunications, manufacturing-to-retail value chain, government, health care, and public utilities sectors.

Age	ncy / Department Ranking	FY 2020 Contracts		BGOV200 Change
6	State Department	\$219.8 million	5	↓1
6	Justice Department	\$156.7 million	27	↑21
53	Health and Human Services Department	\$142.1 million	44	↓9
33	Veterans Affairs Department	\$110.5 million	62	↑29
54	Homeland Security Department	\$76.8 million	68	↑14
31	Agriculture Department	\$54.6 million	61	↑30
9	Social Security Administration	\$49.3 million	8	↓1
8	Environmental Protection Agency	\$46.8 million	25	↑17
24	Agency for International Development	\$29.9 million	50	↑26
31	Commerce Department	\$29.7 million	28	↓3
441	Defense: Navy	\$20.7 million	175	↓266
3	Nuclear Regulatory Commission	\$13.4 million	2	↓1
62	Interior Department	\$8.7 million	224	↑162
12	Defense: Defense Finance and Accounting Service	\$6.6 million	12	No change
16	Pension Benefit Guaranty Corporation	\$4.8 million	n/a	n/a
32	Securities and Exchange Commission	\$4.6 million	42	↑10
135	Defense: Defense Information Systems Agency	\$3.9 million	148	↑13
266	General Services Administration	\$3.4 million	40	↓226
6	Corporation for National and Community Service	\$3.1 million	5	↓1
13	Agency for Global Media, U.S.	\$2.7 million	20	↑7
21	Federal Communications Commission	\$2.5 million	12	↓9
231	Treasury Department	\$2.2 million	163	↓68
9	Legislative Branch	\$2.2 million	9	No change
352	Defense: USACE - Civilian Programs	\$1.9 million	361	↑9
4	Railroad Retirement Board	\$1.8 million	3	↓1

Category Ranking All Federal Contracts		
Information Technology	#19	
Professional Services	#56	
Facilities and Construction	#244	
Transportation and Logistics Services	#287	
Equipment-Related Services	#670	

Sanofi

Headquarters: Paris, France

Type: Public

Total revenue: \$42.1 billion Market cap: \$125.1 billion

2020 federal contracts: \$1.0 billion

Prior BGOV200 rank: 98

Sanofi is a global pharmaceutical company that researches, develops, and manufactures prescription pharmaceuticals and vaccines. The company develops cardiovascular, thrombosis, metabolic disorder, central nervous system, internal medicine, and oncology drugs and vaccines.

Age	ency / Department Ranking	FY 2020 Contracts
5	Health and Human Services Department	\$992.7 million
366	Veterans Affairs Department	\$8.5 million

Prior BGOV200 Rank Change		
7	↑2	
2751	↑2,385	

Category Ranking All Federal Contracts		
Medical	#14	
Research & Development	#29	

M1 Support Services LP

Headquarters: Denton, TX, United States

Type: Private

Total revenue: \$27.8 million

Market cap: n/a

2020 federal contracts: \$986 million

Prior BGOV200 rank: 72

M1 Support Services LP provides logistics services. The company offers warehouse operations, inventory optimization, warranty management, and material handling equipment repair and support, as well as rendering aviation support, information technology, supply chain management, and engineering solutions.

Ag	ency / Department Ranking	FY 2020 Contracts
47	Department of Defense	\$986.3 million
29	Defense: Army	\$541.1 million
21	Defense: Air Force	\$434.2 million

Prior BGOV200 Rank Change			
46	↓1		
24	↓ 5		
30	↑9		

Category Ranking All Federal Contracts	
Equipment-Related Services	#8

Alion Science & Technology Corp.

Headquarters: McLean, VA, United States

Type: Private

Total revenue: \$804.8 million

Market cap: n/a

2020 federal contracts: \$985 million

Prior BGOV200 rank: 68

Alion Science & Technology Corp. provides engineering services. The company offers services such as naval architecture, marine engineering, defense operations, information management, and technology services.

Age	ency / Department Ranking	FY 2020 Contracts
49	Department of Defense	\$979.6 million
24	Defense: Air Force	\$394.2 million
34	Defense: Navy	\$367.8 million
2	Defense: Defense Technical Information Center	\$111.1 million
222	Defense: Army	\$56.8 million
34	Defense: Defense Threat Reduction Agency	\$5.9 million
116	Defense: Defense Information Systems Agency	\$5.5 million
33	Defense: Washington Headquarters Services	\$3.5 million
74	Defense: Missile Defense Agency	\$2.8 million
329	National Aeronautics and Space Administration	\$2.4 million
97	Environmental Protection Agency	\$2.3 million
23	Defense: National Geospatial-Intelligence Agency	\$1.4 million

	GOV200 Change
42	↓ 7
24	No change
26	↓8
n/a	n/a
129	↓93
32	↓ 2
230	↑114
n/a	n/a
37	↓37
529	↑200
97	No change
n/a	n/a

Category Ranking All Federal Contracts		
Research & Development	#22	
Transportation and Logistics Services	#45	
Professional Services	#51	
Information Technology	#360	
Sustainment Supplies and Equipment	#508	
Human Capital	#831	

Hensel Phelps Construction Co.

Headquarters: Greeley, CO, United States

Type: Private

Total revenue: \$3.1 billion

Market cap: n/a

2020 federal contracts: \$957 million

Prior BGOV200 rank: 81

Hensel Phelps Construction Co. provides construction and engineering services. The company offers construction and renovation of commercial and government buildings, work procurement, and safety, scheduling, accounting, and other pre-construction services.

Age	ency / Department Ranking	FY 2020 Contracts
65	Department of Defense	\$638.1 million
27	Defense: Army	\$557.9 million
3	General Services Administration	\$198.2 million
166	Defense: Navy	\$61 million
151	Health and Human Services Department	\$40.5 million
120	Homeland Security Department	\$32.1 million
16	Social Security Administration	\$23.2 million
1	Defense: Army/Air Force Exchange Service	\$19.2 million
85	Treasury Department	\$8.9 million
106	Commerce Department	\$8 million
186	State Department	\$6.2 million

Prior I	BGOV200
Rank	Change
124	↑59
49	↑22
61	↑58
137	↓29
5239	↑5,088
n/a	n/a
4	↓12
n/a	n/a
23	↓62
9	↓97
150	↓36

Category Ranking All Federal Contracts Facilities and Construction #19

Koninklijke Philips NV

Headquarters: Amsterdam, Netherlands

Type: Public

Total revenue: \$20 billion Market cap: \$36.9 billion

2020 federal contracts: \$912 million

Prior BGOV200 rank: 319

Koninklijke Philips NV is a health technology company focused on improving people's health across the health continuum from healthy living and prevention, to diagnosis, treatment, and home care. The company offers products and services in diagnostic imaging, imageguided therapy, patient monitoring, and health informatics, as well as in consumer health and home care.

Age	ency / Department Ranking	FY 2020 Contracts
10	Health and Human Services Department	\$684.3 million
20	Veterans Affairs Department	\$148 million
454	Department of Defense	\$79.4 million
94	Defense: Defense Logistics Agency	\$56.7 million
19	Defense: Defense Threat Reduction Agency	\$18.9 million
270	Defense: Defense Health Agency	\$1.7 million

	BGOV200 Change
107	↑97
29	↑ 9
1198	↑744
190	↑96
230	↑211
508	↑238

Category Ranking All Federal Contracts			
Medical	#12		
Research & Development	#259		
Industrial Products and Services	#325		
Information Technology	#762		
Equipment-Related Services	#827		

Geo Group Inc.

Headquarters: Boca Raton, FL, United States

Type: Public

Total revenue: \$2.3 billion Market cap: \$1.9 billion

2020 federal contracts: \$907 million

Prior BGOV200 rank: 77

The Geo Group Inc. operates private correctional facilities located mostly in the U.S., but also in Australia, Canada, New Zealand, and South Africa. The company offers educational programs, vocational training, and rehabilitation therapy services.

Agency / Department Ranking		FY 2020 Contracts
2	Homeland Security Department	\$518.4 million
1	Justice Department	\$388.4 million

Prior BGOV200 Rank Change				
3	↑1			
2	↑1			

Category Ranking All Federal Contrac	ts
Security and Protection	#3
Professional Services	#22
Facilities and Construction	#398

Saltchuk Resources Inc.

Headquarters: Seattle, WA, United States

Type: Private
Total revenue: n/a
Market cap: n/a

2020 federal contracts: \$866 million

Prior BGOV200 rank: 333

Saltchuk Resources Inc. provides transportation services. The company offers air cargo, marine transport, petroleum distribution, trucking, and marine transportation services. Saltchuk Resources serves customers worldwide.

Age	ency / Department Ranking	FY 2020 Contracts
2	Transportation Department	\$672.5 million
211	Department of Defense	\$193.5 million
76	Defense: Navy	\$152 million
27	Defense: Missile Defense Agency	\$21 million

Prior BGOV200 Rank Change				
68	↑66			
222	↑11			
83	↑ 7			
24	↓ 3			

Category Ranking All Federal Contracts		
Professional Services	#18	
Transportation and Logistics Services	#70	
Facilities and Construction	#122	

Washington River Protection Solutions LLC

Headquarters: Richland, WA, United States

Type: Private
Total revenue: n/a
Market cap: n/a

2020 federal contracts: \$857 million

Prior BGOV200 rank: 88

Washington River Protection Solutions LLC provides waste removal and management services in Hanford, Washington. The company removes radioactive and chemical waste in underground tanks and stores it in newer tanks for proper disposal.

Agency / Department Ranking	FY 2020 Contracts				Category Ranking All Federal Contracts	
12 Energy Department	\$856.7 million	11	↓1	Facilities and Construction	#20	

Tetra Tech Inc.

Headquarters: Pasadena, CA, United States

Type: Public

Total revenue: \$2.3 billion Market cap: \$4.8 billion

2020 federal contracts: \$850 million

Prior BGOV200 rank: 82

Tetra Tech Inc. provides specialized management consulting and technical services primarily in resource management, infrastructure, and communications. The company's clients include a diverse base of public- and private-sector organizations.

Age	ncy / Department Ranking	FY 2020 Contracts	7	BGOV200 Change
3	Agency for International Development	\$305.2 million	3	No change
130	Department of Defense	\$304.5 million	180	↑50
110	Defense: Navy	\$95.4 million	114	↑ 4
151	Defense: Army	\$84.5 million	187	↑36
108	Defense: Air Force	\$71.7 million	121	13↑
35	State Department	\$61.7 million	22	↓13
15	Transportation Department	\$59.1 million	14	↓1
7	Environmental Protection Agency	\$49.2 million	8	↑1
182	Homeland Security Department	\$19.6 million	90	↓92
67	Defense: USACE - Civilian Programs	\$16.4 million	116	↑49
54	Defense: Defense Information Systems Agency	\$16 million	n/a	n/a
120	National Aeronautics and Space Administration	\$13.9 million	129	↑9
82	Defense: Defense Health Agency	\$10 million	n/a	n/a
98	Energy Department	\$9.2 million	184	↑86
4	Millennium Challenge Corporation	\$7 million	7	↑3
152	Interior Department	\$4.8 million	379	↑227
276	General Services Administration	\$3.3 million	88	↓188
103	Defense: US Special Operations Command	\$3.1 million	n/a	n/a
13	Defense: Defense Security Cooperation Agency	\$2.1 million	3	↓10
314	Commerce Department	\$1.7 million	211	↓103
154	Labor Department	\$1.6 million	123	↓31

Category Ranking All Federal Contracts		
Professional Services	#38	
Facilities and Construction	#49	
Information Technology	#67	
Security and Protection	#172	
Research & Development	#565	
Human Capital	#699	

CDW Corp.

Headquarters: Vernon Hills, IL, United States

Type: Private

Total revenue: \$16.2 billion Market cap: \$19.5 billion

2020 federal contracts: \$834 million

Prior BGOV200 rank: 62

CDW Holdings LLC provides technology products and services. The company offers notebooks, mobile devices, data storage, video monitors, printers, servers, licensing management, and software solution services. CDW serves businesses, government agencies, and educational institutions.

Age	ncy / Department Ranking	FY 2020 Contracts		BGOV200 Change
111	Department of Defense	\$355.5 million	70	↓41
67	Defense: Army	\$188.9 million	72	↑ 5
6	Commerce Department	\$173 million	3	↓ 3
9	Transportation Department	\$116.8 million	8	↓1
22	State Department	\$86.8 million	18	↓ 4
95	Defense: Air Force	\$81.8 million	40	↓55
189	Defense: Navy	\$54.2 million	94	↓95
141	Health and Human Services Department	\$44.1 million	109	↓32
60	Justice Department	\$27.7 million	10	↓50
56	Defense: Defense Health Agency	\$14.8 million	69	↑13
28	Defense: Defense Threat Reduction Agency	\$8 million	75	↑47
91	Agency for International Development	\$7.4 million	85	↓ 6
8	Federal Communications Commission	\$5.9 million	31	↑23
19	Small Business Administration	\$5.2 million	36	↑17
12	Agency for Global Media, U.S.	\$2.8 million	10	↓ 2
33	Defense: Defense Finance and Accounting Service	\$2.5 million	63	↑30
17	National Archives and Records Administration	\$2.1 million	38	↑21
136	Labor Department	\$2.1 million	132	↓ 4
12	Export-Import Bank of the United States	\$1.2 million	n/a	n/a
458	Defense: USACE - Civilian Programs	\$1.2 million	656	↑198
245	Defense: Defense Information Systems Agency	\$1.1 million	152	↓93

Category Ranking All Federal Contracts		
Information Technology	#16	
Sustainment Supplies and Equipment	#162	
Office Management	#180	
Electronic and Comm Equipment	#221	
Miscellaneous Supplies and Equipment	#282	
Industrial Products and Services	#534	
Security and Protection	#653	

Fincantieri SpA

Headquarters: Trieste, Italy

Type: Public

Total revenue: \$6.6 billion Market cap: \$1.3 billion

2020 federal contracts: \$827 million

Prior BGOV200 rank: 1,312

Fincantieri SpA designs and builds merchant and naval vessels. The company builds cruise ships and ferries, naval vessels, marine systems, mega yachts, and special ships, and also offers ship repairs and conversion services. Fincantieri serves customers internationally.

Ago	ency / Department Ranking	FY 2020 Contracts
52	Department of Defense	\$822.1 million
18	Defense: Navy	\$819 million

Prior BGOV200			
Rank	Change		
903	↑851		
359	↑341		

Category Ranking All Federal Contracts		
Aircraft, Ships, Subs and Land Combat Vehicles	#12	
Equipment-Related Services	#121	
Sustainment Supplies and Equipment	#302	
Industrial Products and	#664	

Johnson & Johnson

Headquarters: New Brunswick, NJ, United States

Type: Public

Total revenue: \$76.4 billion Market cap: \$347.7 billion

2020 federal contracts: \$812 million

Prior BGOV200 rank: 473

Johnson & Johnson manufactures health care products and provides related services for the consumer, pharmaceutical, medical devices, and diagnostics markets. The company sells skin and hair care products, acetaminophen products, pharmaceuticals, diagnostic equipment, and surgical equipment in countries located around the world.

Age	ency / Department Ranking	FY 2020 Contracts
8	Health and Human Services Department	\$732.6 million
96	Defense: Defense Logistics Agency	\$56.2 million
222	Veterans Affairs Department	\$14.2 million

Prior BGOV200 Rank Change			
83	↑7 5		
112	↑16		
108	.1114		

Category Ranking All Federal Contracts		
Medical	#13	
Industrial Products and Services	#46	
Research & Development	#131	

Vertex Aerospace LLC

Headquarters: Madison, MS, United States

Type: Private

Total revenue: \$10.2 billion

Market cap: n/a

2020 federal contracts: \$812 million

Prior BGOV200 rank: 75

L-3 Communications Vertex Aerospace LLC provides airport development services. The company offers services such as flight operations, supply chain management, engineering, maintenance, repairs, and overhauls. L-3 Communications Vertex Aerospace operates in the United States.

Age	ency / Department Ranking	FY 2020 Contracts
56	Department of Defense	\$760.2 million
26	Defense: Air Force	\$363.4 million
37	Defense: Navy	\$335.5 million
2	Defense: Defense Contract Management Agency	\$87.6 million
46	Justice Department	\$39.1 million
133	National Aeronautics and Space Administration	\$12.6 million

	or BGOV200 nk Change
49	↓7
18	↓8
39	↑2
2	No change
46	No change
95	↓38

Category Ranking All Federal Contracts		
Equipment-Related Services	#9	
Transportation and Logistics Services	#148	
Sustainment Supplies and Equipment	#259	

UnitedHealth Group Inc.

Headquarters: Minneapolis, MN, United States

Type: Public

Total revenue: \$242.1 billion Market cap: \$284.7 billion

2020 federal contracts: \$811 million

Prior BGOV200 rank: 91

UnitedHealth Group Inc. owns and manages health systems in the U.S. and internationally. The company provides employers products and resources to plan and administer employee benefit programs. UnitedHealth also serves the health needs of older Americans, provides specialized care services, and provides health care information and research to providers and payers.

Age	ency / Department Ranking	FY 2020 Contracts
7	Veterans Affairs Department	\$446.8 million
210	Department of Defense	\$194.1 million
8	Defense: Defense Health Agency	\$185.8 million
49	Health and Human Services Department	\$155.1 million
34	Education Department	\$12.3 million

	BGOV200 Change
5	↓ 2
202	↓ 8
8	No change
30	↓19
47	13

Category Ranking All Federal Contracts		
Medical	#20	
Professional Services	#76	
Information Technology	#394	
Miscellaneous Supplies and Equipment	#793	
Human Capital	#935	

Constellis Holdings LLC

Headquarters: Moyock, NC, United States

Type: Private

Total revenue: \$939 million

Market cap: n/a

2020 federal contracts: \$811 million

Prior BGOV200 rank: 73

Constellis Holdings LLC operates as a holding company. The company, through its subsidiaries, provides security services such as risk and threat assessment, threat protection, situational awareness, medical, and integrated solutions, as well as offering training services. Constellis Holdings serves commercial and government sectors worldwide.

Age	ency / Department Ranking	FY 2020 Contracts		Pri Ra
13	Homeland Security Department	\$286.4 million	1	1
12	State Department	\$160.1 million	6	j
29	Energy Department	\$114.2 million	3	0
347	Department of Defense	\$111.9 million	3	45
2	Judicial Branch	\$110.3 million	4	
166	Defense: Army	\$75.4 million	1	74
487	Defense: Navy	\$18.8 million	4	40
407	Defense: Air Force	\$16 million	4	19
196	Justice Department	\$6.2 million	5	2
134	Interior Department	\$5.3 million	9	1
2	National Gallery of Art	\$4.9 million	n	/a
1	Court Services and Offender Supervision Agency for the	\$4.5 million	1	0
16	Federal Communications Commission	\$4 million	1	1
113	Social Security Administration	\$1.7 million	1	20
62	Defense: Department of Defense Education Activity	\$1.5 million	4	4

	BGOV200 Change
11	↓2
6	↓ 6
30	↑1
345	↓ 2
4	↑2
174	↑8
440	↓47
419	↑12
52	↓144
91	↓43
n/a	n/a
10	↑ 9
11	↓ 5
120	↑7
44	↓18

Category Ranking All Federal Contracts		
Security and Protection	#1	
Human Capital	#165	
Travel and Lodging	#184	
Professional Services	#351	
Facilities and Construction	#462	

95 AECOM

Headquarters: Los Angeles, CA, United States

Type: Public

Total revenue: \$20.1 billion Market cap: \$7.8 billion

2020 federal contracts: \$803 million

Prior BGOV200 rank: 19

AECOM provides professional technical services to government, agencies, and commercial customers. The company's services include consulting, planning, architecture, engineering, construction management, project management, assets management, environmental services, and design-build services.

Age	ency / Department Ranking	FY 2020 Contracts	Pri Ra
87	Department of Defense	\$464.4 million	26
23	Homeland Security Department	\$191.7 million	36
83	Defense: Army	\$163.5 million	23
5	Defense: USACE - Civilian Programs	\$140.9 million	2
94	Defense: Navy	\$118.7 million	20
20	Agency for International Development	\$47.2 million	17
186	Defense: Air Force	\$39 million	19
38	Transportation Department	\$24.4 million	92
85	National Aeronautics and Space Administration	\$23.4 million	19
64	General Services Administration	\$15 million	171
417	Health and Human Services Department	\$10.9 million	222
38	Environmental Protection Agency	\$7 million	19
316	Agriculture Department	\$5.7 million	150
7	Millennium Challenge Corporation	\$4.7 million	39
228	State Department	\$4.5 million	108

	BGOV200 Change
26	↓61
36	↑13
23	↓60
2	↓ 3
20	↓74
17	↓ 3
19	↓167
92	↑54
19	↓66
171	↑107
222	↓195
19	↓19
150	↓166
39	†32
108	↓120

Category Ranking All Federal Contracts	
Electronic Comm Services	#17
Facilities and Construction	#24
Professional Services	#121
Equipment-Related Services	#175

96 Sullivan Land Services Ltd.

Headquarters: Galveston, TX, United States

Type: Private Total revenue: n/a Market cap: n/a

2020 federal contracts: \$801 million

Prior BGOV200 rank: 55

Sullivan Land Services Ltd. is headquartered in the United States. The company's line of business includes providing various commercial services.

Agency / Department Ranking		FY 2020 Contracts
21	Defense: Army	\$800.8 million
54	Department of Defense	\$800.8 million

Prior BGOV200 Rank Change	
11	↓10
38	↓16

Category Ranking All Federal Contracts Facilities and #21 Construction

RER Solutions Inc.

Headquarters: Herndon, VA, United States

Type: Private
Total revenue: n/a
Market cap: n/a

2020 federal contracts: \$784 million

Prior BGOV200 rank: 1,639

RER Solutions Inc. provides professional solutions. The company offers due diligence, advisory, business, human capital consulting, administration, and financial services. RER Solutions serves clients in the United States.

Agency / Department Ranking		FY 2020 Contracts
1	Small Business Administration	\$760 million
189	Treasury Department	\$3 million
270	Energy Department	\$1.2 million

	BGOV200 Change	
1	No change	F
152	↓37	
279	↑ 9	

Category Ranking All Federal Contract	:ts
Professional Services	#16

Microsoft Corp.

Headquarters: Redmond, WA, United States

Type: Public

Total revenue: \$125.8 billion Market cap: \$1270.1 billion

2020 federal contracts: \$781 million

Prior BGOV200 rank: 87

Microsoft Corp. develops, manufactures, licenses, sells, and supports software products. The company offers operating system software, server application software, business and consumer applications software, software development tools, and internet and intranet software. Microsoft also develops video game consoles and digital music entertainment devices.

Agency / Department Ranking FY 2020 Contracts		Prior BGOV200 Rank Change		
58	Department of Defense	\$701.7 million	55	↓3
37	Defense: Army	\$389.7 million	30	↓ 7
98	Defense: Navy	\$111.1 million	229	↑131
73	Defense: Air Force	\$109.5 million	56	↓17
18	Defense: Defense Information Systems Agency	\$59.1 million	19	↑1
126	Homeland Security Department	\$31.2 million	87	↓39
75	State Department	\$21 million	48	↓27
91	Justice Department	\$16.5 million	102	↑11
2	Defense: Office of Inspector General	\$7.2 million	4	↑2
36	Defense: Defense Threat Reduction Agency	\$5.2 million	31	↓ 5
195	Defense: USACE - Civilian Programs	\$4.5 million	591	↑396
277	Transportation Department	\$3.2 million	347	↑70
179	Defense: Defense Health Agency	\$3.1 million	231	↑52
99	Social Security Administration	\$2.2 million	84	↓15
160	Agency for International Development	\$2.1 million	182	↑22
59	Defense: Department of Defense Education Activity	\$1.6 million	n/a	n/a

Category Ranking All Federal Contracts	
Information Technology	#31
Professional Services	#47
Research &	#170

Aerojet Rocketdyne Holdings Inc.

Headquarters: El Segundo, CA, United States

Type: Public

Total revenue: \$1.8 billion Market cap: \$4 billion

2020 federal contracts: \$775 million

Prior BGOV200 rank: 111

Aerojet Rocketdyne Holdings Inc. operates as a holding company. The company, through its subsidiaries, develops and manufactures propulsion systems for defense and space applications, as well as armaments for precision tactical and long-range weapon systems applications. Aerojet Rocketdyne Holdings also provides real estate services, including entitlement, sale, and leasing.

Agency / Department Ranking		FY 2020 Contracts
9	National Aeronautics and Space Administration	\$502.6 million
146	Department of Defense	\$272.6 million
10	Defense: Missile Defense Agency	\$144.2 million
214	Defense: Army	\$58.7 million
212	Defense: Air Force	\$33.8 million
16	Defense: Defense Advanced Research Projects Agency	\$28.2 million

	BGOV200 Change
9	No change
240	↑94
9	↓1
1196	↑982
536	↑324
17	↑1

Category Ranking All Federal Contracts	
Weapons & Ammunition	#14
Research & Development	#23
Sustainment Supplies and Equipment	#44
Equipment-Related Services	#269

Patriot Team

Headquarters: Tulsa, OK, United States

Type: Private
Total revenue: n/a
Market cap: n/a

2020 federal contracts: \$726 million

Prior BGOV200 rank: 89

Patriot Team operates in the aviation industry. The company provides international airlift services and is a joint venture between Omni Air International, ABX Air, United Continental Holdings, Sky Lease I, and Southern Air.

Ag	ency / Department Ranking	FY 2020 Contracts
15	Defense: Air Force	\$725.9 million
57	Department of Defense	\$725.9 million

Prior BGOV200 Rank Change		
14	↓1	
52	↓ 5	

Category Ranking All Federal Contracts	
Travel and Lodging	#1
Transportation and	#21

Whiting-Turner Contracting Co.

Headquarters: Baltimore, MD, United States

Type: Private

Total revenue: \$6.3 billion

Market cap: n/a

2020 federal contracts: \$707 million

Prior BGOV200 rank: 159

The Whiting-Turner Contracting Co. provides construction services. The company offers construction management, general contracting, pre-construction, site development, design-build, value engineering, and project management services.

Age	ency / Department Ranking	FY 2020 Contracts
83	Department of Defense	\$473.5 million
27	Defense: Navy	\$434.1 million
28	Homeland Security Department	\$140.4 million
16	Commerce Department	\$56.2 million
315	Defense: Army	\$37.4 million
71	Agriculture Department	\$31.9 million
364	Defense: USACE - Civilian Programs	\$1.8 million

	BGOV200 Change
143	↑60
44	↑17
143	↑115
n/a	n/a
284	↓31
n/a	n/a
627	↑263

Category Ranking All Federal Contracts	
Facilities and Construction	#22

Brookhaven Science Associates LLC

Headquarters: Upton, NY, United States

Type: Private

Total revenue: \$657 million

Market cap: n/a

2020 federal contracts: \$700 million

Prior BGOV200 rank: 103

Brookhaven Science Associates LLC is a partnership between Stony Brook University and Battelle Memorial Institute. The company manages and operates Brookhaven

National Laboratory.

Agency / Department Ranking	FY 2020 Contracts		r BGOV200 k Change	Category Rankir All Federal Cont	
13 Energy Department	\$699.9 million	12	↓1	Facilities and Construction	#23

Canadian Commercial Corp.

Headquarters: Ottawa, ON, Canada

Type: Private

Total revenue: \$1.3 billion

Market cap: n/a

2020 federal contracts: \$698 million

Prior BGOV200 rank: 104

Canadian Commercial Corp. was founded in 1946. The company's line of business includes the administration of general economic programs. The company serves as a prime contractor for Canadian companies doing business with the U.S. military.

Age	ency / Department Ranking	FY 2020 Contracts
59	Department of Defense	\$697.7 million
40	Defense: Army	\$358 million
79	Defense: Navy	\$135.5 million
66	Defense: Air Force	\$131.9 million
85	Defense: Defense Logistics Agency	\$64.1 million
103	Defense: Defense Advanced Research Projects Agency	\$3.6 million
16	Defense: Defense Contract Management Agency	\$2.5 million
323	Defense: USACE - Civilian Programs	\$2.2 million

	BGOV200 Change
61	↑2
53	↑13
51	↓28
79	↑13
71	↓14
57	↓46
9	↓ 7
263	↓60

Category Ranking All Federal Contract	ts
Electronic and Comm Equipment	#15
Weapons & Ammunition	#15
Aircraft, Ships, Subs and Land Combat Vehicles	#24
Sustainment Supplies and Equipment	#35
Travel and Lodging	#38
Industrial Products and Services	#67
Equipment-Related Services	#71
Information Technology	#93
Electronic Comm Services	#132
Medical	#191
Clothing, Textiles and Subsistence	#200
Transportation and Logistics Services	#312
Facilities and Construction	#484
Office Management	#542
Security and Protection	#575

Cardinal Health Inc.

Headquarters: Dublin, OH, United States

Type: Public

Total revenue: \$145.5 billion Market cap: \$15.7 billion

2020 federal contracts: \$697 million

Prior BGOV200 rank: 97

Cardinal Health Inc. provides products and services to health care providers and manufacturers. The company's services include pharmaceutical distribution; health care product manufacturing, distribution, and consulting services; drug delivery systems development; pharmaceutical packaging; automated dispensing systems manufacturing; and retail pharmacy franchising.

Agency / Department Ranking		FY 2020 Contracts	
71	Department of Defense	\$552.8 million	
9	Defense: Defense Logistics Agency	\$526.5 million	
22	Veterans Affairs Department	\$141.8 million	
102	Defense: Defense Information Systems Agency	\$6.6 million	

Prior BGOV200 Rank Change		
72	↑1	
8	↓1	
24	↑2	
180	↑78	

Category Ranking All Federal Contracts	
Medical	#16
Industrial Products and Services	#416
Information Technology	#638

TO5 Cigna Corp.

Headquarters: Bloomfield, CT, United States

Type: Public

Total revenue: \$160.4 billion Market cap: \$83.7 billion

2020 federal contracts: \$691 million

Prior BGOV200 rank: 95

Cigna Corporation operates as an insurance company. The company offers life, accident, disability, supplemental, Medicare, and dental insurance products and services. Cigna serves individuals, families, and businesses worldwide.

Age	ency / Department Ranking	FY 2020 Contracts
60	Department of Defense	\$680.2 million
3	Defense: Defense Health Agency	\$678.9 million

Prior BGOV200 Rank Change			
56	↓ 4		
4	↑1		

Category Ranking All Federal Contracts	
Medical	#15

Viasat Inc.

Headquarters: Carlsbad, CA, United States

Type: Public

Total revenue: \$2 billion Market cap: \$4.3 billion

2020 federal contracts: \$687 million

Prior BGOV200 rank: 121

Viasat Inc. provides advanced broadband digital satellite communications and other wireless networking and signal processing equipment and services. The company's defense products include satellite communications products consisting of modems, terminals, and network control systems, advanced multifunction information distribution systems, and simulation test equipment.

Age	ency / Department Ranking	FY 2020 Contracts
61	Department of Defense	\$679.2 million
35	Defense: Navy	\$362.5 million
56	Defense: Air Force	\$149.2 million
93	Defense: Army	\$142.2 million
67	Defense: US Special Operations Command	\$7.8 million
57	Defense: Defense Advanced Research Projects Agency	\$7.3 million
128	Defense: Defense Information Systems Agency	\$4.5 million
375	State Department	\$2 million

	BGOV200 Change
69	↑8
42	↑ 7
71	↑15
178	↑85
10	↓57
132	↑75
270	↑142
644	↑269

Category Ranking All Federal Contracts		
Information Technology	#20	
Human Capital	#81	
Aircraft, Ships, Subs and Land Combat Vehicles	#94	
Electronic and Comm Equipment	#163	
Sustainment Supplies and Equipment	#418	
Research & Development	#420	

General Motors Co.

Headquarters: Detroit, MI, United States

Type: Public

Total revenue: \$145.5 billion Market cap: \$54.6 billion

2020 federal contracts: \$674 million

Prior BGOV200 rank: 218

General Motors Co. manufactures and markets new cars and trucks. The company offers features for special-needs drivers, OnStar vehicle protection, service, parts, accessories, maintenance, XM satellite radio, features for commercial owners, and more.

Age	ency / Department Ranking	FY 2020 Contracts
18	Health and Human Services Department	\$476.3 million
5	General Services Administration	\$180.1 million
486	Homeland Security Department	\$6.1 million
60	Pension Benefit Guaranty Corporation	\$1.2 million

	Change
2196	↑2,178
3	↓ 2
303	↓183
60	No change

Category Ranking All Federal Contracts		
Medical	#25	
Transportation and Logistics Services	#40	
Aircraft, Ships, Subs and Land Combat Vehicles	#44	
Sustainment Supplies and Equipment	#222	

Vigor Industrial LLC

Headquarters: Portland, OR, United States

Type: Private

Total revenue: \$2.1 billion

Market cap: n/a

2020 federal contracts: \$661 million

Prior BGOV200 rank: 110

Vigor Industrial LLC operates as a shipbuilding company. The company builds fishing boats, tugs, ferries, barges, fireboats, combatant crafts, and aluminum workboats. Vigor Industrial serves customers in the United States.

Age	ency / Department Ranking	FY 2020 Contracts
62	Department of Defense	\$658.7 million
22	Defense: Navy	\$586.6 million
410	Defense: Army	\$28.8 million
34	Defense: USACE - Civilian Programs	\$26.7 million
37	Defense: US Special Operations Command	\$16.6 million

Prior BGOV200 Rank Change			
66	↑ 4		
23	↑1		
380	↓30		
184	↑150		
27	↓10		

Category Ranking All Federal Contracts		
Equipment-Related Services	#10	
Sustainment Supplies and Equipment	#43	
Aircraft, Ships, Subs and Land Combat Vehicles	#120	
Transportation and Logistics Services	#917	

BL Harbert International LLC

Headquarters: Birmingham, AL, United States

Type: Private

Total revenue: \$1.3 billion

Market cap: n/a

2020 federal contracts: \$659 million

Prior BGOV200 rank: 65

BL Harbert International LLC offers construction services to its clients. The company provides planning, analysis, general contracting, construction management and project-related professional services. BL Harbert also provides logistics support and mechanical, electrical, and plumbing engineering services for international projects.

Age	ency / Department Ranking	FY 2020 Contracts
2	State Department	\$563.6 million
403	Department of Defense	\$91.8 million
225	Defense: Navy	\$46.7 million
268	Defense: Army	\$45.3 million
451	Justice Department	\$2.2 million

	BGOV200 Change
1	↓1
204	↓199
142	↓83
126	↓142
51	↓400

TTO BP PLC

Headquarters: London, United Kingdom

Type: Public

Total revenue: \$298.7 billion Market cap: \$129.3 billion

2020 federal contracts: \$655 million

Prior BGOV200 rank: 83

BP Plc is an oil and petrochemicals company. The company explores for and produces oil and natural gas; refines, markets, and supplies petroleum products; generates solar energy; and manufactures and markets chemicals.

Age	ency / Department Ranking	FY 2020 Contracts
63	Department of Defense	\$654.8 million
6	Defense: Defense Logistics Agency	\$654.8 million

Prior BGOV200 Rank Change			
51	↓12		
4	↓2		

Category Ranking All Federal Contract	S
Transportation and Logistics Services	#8

Mission Support and Test Services LLC

Headquarters: Olathe, KS, United States

Type: Private
Total revenue: n/a
Market cap: n/a

2020 federal contracts: \$650 million

Prior BGOV200 rank: 117

Mission Support and Test Services LLC was founded in 2015. The company's line of business includes providing facilities support management and consulting services.

Agency / Department Ranking	FY 2020 Contracts	_	r BGOV200 k Change	Category Rankii All Federal Cont	
15 Energy Department	\$650.2 million	15	No change	Facilities and	#26

Georgia Tech Research Corp.

Headquarters: Atlanta, GA, United States

Type: Private
Total revenue: n/a
Market cap: n/a

2020 federal contracts: \$641 million

Prior BGOV200 rank: 123

Georgia Tech Research Corp. (GTRC) operates as a nonprofit organization. The organization promotes research and technological advancement at the Georgia Institute of Technology. GTRC oversees various research program finances and is responsible for appropriating funding.

Age	ency / Department Ranking	FY 2020 Contracts
66	Department of Defense	\$622.7 million
36	Defense: Air Force	\$234.2 million
89	Defense: Navy	\$129 million
107	Defense: Army	\$126.8 million
13	Defense: Defense Advanced Research Projects Agency	\$31.7 million
31	Defense: Missile Defense Agency	\$17.7 million
58	Defense: Defense Information Systems Agency	\$15.3 million
130	National Aeronautics and Space Administration	\$13 million
7	Defense: Defense Technical Information Center	\$9.3 million
20	Defense: Defense Counterintelligence and Security	\$4.8 million
7	Defense: National Security Agency	\$3.4 million
93	Defense: Defense Threat Reduction Agency	\$1.2 million

GOV200 Change ↑7 ↑18
↑18
↓13
↑4 5
↑ 9
↓ 5
↓14
↓22
n/a
↑ 4
↑16
n/a

Category Ranking All Federal Contrac	ts
Research & Development	#19
Electronic and Comm Equipment	#31
Professional Services	#229

Regeneron Pharmaceuticals Inc.

Headquarters: Tarrytown, NY, United States

Type: Public

Total revenue: \$8.4 billion Market cap: \$50.4 billion

2020 federal contracts: \$638 million

Prior BGOV200 rank: 346

Regeneron Pharmaceuticals Inc. is a biopharmaceutical company. The company discovers, develops, and commercializes pharmaceutical products for the treatment of serious medical conditions. Regeneron Pharmaceuticals serves the health care sector in the United States.

Ag	ency / Department Ranking	FY 2020 Contracts	_	r BGOV200 k Change	Category Rankin All Federal Cont	
12	Health and Human Services Department	\$638.4 million	27	↑15	Research & Development	#18

Fermi Research Alliance LLC

Headquarters: Batavia, IL, United States

Type: Private

Total revenue: \$373.6 million

Market cap: n/a

2020 federal contracts: \$631 million

Prior BGOV200 rank: 106

Fermi Research Alliance LLC, a partnership of Universities Research Association and the University of Chicago, manages and operates the Fermi National Accelerator Laboratory, where scientists research high-energy physics.

Agency / Department Ranking	FY 2020 Contracts		r BGOV200 k Change	Category Rankii All Federal Cont	
16 Energy Department	\$630.8 million	13	↓3	Facilities and	#28

Coins 'N Things Inc.

Headquarters: Bridgewater, MA, United States

Type: Private
Total revenue: n/a
Market cap: n/a

2020 federal contracts: \$629 million

Prior BGOV200 rank: 337

Coins 'N Things Inc. is a wholesaler. The company provides precious metals such as silver, gold, and platinum to customers throughout the U.S., Canada, and Mexico.

Agency / Department Ranking		FY 2020	Prior BGOV200		Category Ranking	
		Contracts	Rank Change		All Federal Contracts	
1	Treasury Department	\$629 million	5	↑4	Industrial Products and Services	#1

WS Darley & Co.

Headquarters: Itasca, IL, United States

Type: Private
Total revenue: n/a
Market cap: n/a

2020 federal contracts: \$617 million

Prior BGOV200 rank: 131

WS Darley & Company manufactures fire and emergency products. The company provides fire trucks, pumps, and fire fighting equipment for the fire industry.

Agency / Department Ranking		FY 2020 Contracts	
68	Department of Defense	\$616 million	
7	Defense: Defense Logistics Agency	\$600.9 million	

_	BGOV200 Change
78	↑10
10	↑ 3

Category Ranking All Federal Contract	ts
Sustainment Supplies and Equipment	#11
Industrial Products and Services	#48
Medical	#80
Aircraft, Ships, Subs and Land Combat Vehicles	#153
Electronic Comm Services	#180
Miscellaneous Supplies and Equipment	#245
Weapons & Ammunition	#274
Clothing, Textiles and Subsistence	#286
Office Management	#670

Day & Zimmermann Group Inc.

Headquarters: Philadelphia, PA, United States

Type: Private

Total revenue: \$2.8 billion

Market cap: n/a

2020 federal contracts: \$616 million

Prior BGOV200 rank: 100

The Day & Zimmermann Group Inc. provides diversified commercial services. The company offers architecture, engineering, procurement, maintenance, staffing, defense, and construction services.

Agency / Department Ranking		FY 2020 Contracts
110	Department of Defense	\$355.8 million
41	Defense: Army	\$353.3 million
7	State Department	\$212.5 million
38	Energy Department	\$47.5 million

Prior BGOV200 Rank Change				
91	↓19			
31	↓10			
10	↑3			
40	↑2			

Category Ranking All Federal Contracts		
Security and Protection	#5	
Weapons & Ammunition	#13	
Facilities and	#100	

Lumen Technologies Inc.

Headquarters: Monroe, LA, United States

Type: Public

Total revenue: \$20.7 billion Market cap: \$15 billion

2020 federal contracts: \$614 million

Prior BGOV200 rank: 213

Lumen Technologies Inc. provides digital solutions for home and business premises.
The company offers communications, network security, cloud solutions, voice, and managed services. Lumen Technologies serves customers worldwide.

Age	ncy / Department Ranking	FY 2020 Contracts	_	BGOV200 Change
101	Department of Defense	\$398.7 million	230	↑129
5	Defense: Defense Information Systems Agency	\$125.8 million	5	No change
35	Veterans Affairs Department	\$98.2 million	44	↑ 9
135	Defense: Navy	\$76.2 million	1276	↑1,141
106	Defense: Air Force	\$73.1 million	2918	↑2,812
186	Defense: Army	\$66.9 million	265	↑ 79
12	Social Security Administration	\$39.8 million	22	↑10
20	Interior Department	\$20.2 million	146	↑126
48	Defense: Defense Health Agency	\$18.2 million	137	↑89
10	Defense: Department of Defense Education Activity	\$12.5 million	283	↑273
357	Homeland Security Department	\$8.9 million	6517	↑6,160
500	Health and Human Services Department	\$8.5 million	364	↓136
109	Treasury Department	\$6 million	117	↑8
17	Pension Benefit Guaranty Corporation	\$4.8 million	47	↑30
16	Defense: Defense Finance and Accounting Service	\$4.7 million	198	↑182
211	Transportation Department	\$4.2 million	895	↑684
12	Consumer Financial Protection Bureau	\$3.8 million	10	↓ 2
29	Small Business Administration	\$3.7 million	16	↓13
32	Defense: Defense Human Resources Activity	\$2.2 million	111	↑79
4	National Labor Relations Board	\$2.1 million	3	↓1
3	Railroad Retirement Board	\$2 million	4	↑1
387	National Aeronautics and Space Administration	\$1.9 million	692	↑305
11	Legislative Branch	\$1.8 million	12	↑1
98	Defense: Missile Defense Agency	\$1.8 million	190	↑92
2	Federal Election Commission	\$1.7 million	2	No change

Category Ranking All Federal Contracts			
Information Technology	#21		
Professional Services	#706		

Chenega Corp.

Headquarters: Anchorage, AK, United States

Type: Private

Total revenue: \$881.6 million

Market cap: n/a

2020 federal contracts: \$614 million

Prior BGOV200 rank: 119

Chenega Corp. offers diversified services. The company provides information technology, security, logistics, military operations, military base support services, training, environmental management, and light manufacturing. Chenega serves the U.S. government and commercial customers.

Age	ency / Department Ranking	FY 2020 Contracts		BGOV200 Change
137	Department of Defense	\$295.1 million	144	↑ 7
87	Defense: Army	\$153.9 million	74	↓13
102	Health and Human Services Department	\$63.7 million	72	↓30
68	Homeland Security Department	\$61.8 million	57	↓11
144	Defense: Air Force	\$52.3 million	181	↑37
289	Defense: Navy	\$34.6 million	329	↑40
64	National Aeronautics and Space Administration	\$33.8 million	63	↓1
5	Securities and Exchange Commission	\$24.8 million	18	↑13
1	Federal Communications Commission	\$24.7 million	n/a	n/a
65	Justice Department	\$24.4 million	43	↓22
39	Agency for International Development	\$21.4 million	65	↑26
27	Defense: Defense Advanced Research Projects Agency	\$18.7 million	59	↑32
21	Environmental Protection Agency	\$16 million	26	↑ 5
108	State Department	\$12.5 million	93	↓15
35	Defense: Missile Defense Agency	\$11.7 million	32	↓3
57	Interior Department	\$9.3 million	58	↑1
99	Defense: Defense Health Agency	\$7.7 million	147	↑48
143	General Services Administration	\$6.6 million	469	↑326
110	Energy Department	\$6.1 million	79	↓31
19	Defense: Defense Finance and Accounting Service	\$4 million	28	↑ 9
198	Commerce Department	\$3.8 million	432	↑234
34	Defense: Washington Headquarters Services	\$3.4 million	35	↑1
12	Nuclear Regulatory Commission	\$2.9 million	62	↑50
52	Defense: Defense Threat Reduction Agency	\$2.9 million	40	↓12
219	Treasury Department	\$2.4 million	369	↑150

Category Ranking All Federal Contracts		
Security and Protection	#10	
Professional Services	#79	
Travel and Lodging	#95	
Information Technology	#102	
Transportation and Logistics Services	#115	
Medical	#142	
Facilities and Construction	#182	
Human Capital	#191	
Electronic and Comm Equipment	#269	
Equipment-Related Services	#335	
Office Management	#375	
Industrial Products and Services	#659	

Cherokee Nation

Headquarters: Tahlequah, OK, United States

Type: Private
Total revenue: n/a
Market cap: n/a

2020 federal contracts: \$609 million

Prior BGOV200 rank: 856

The Cherokee Nation provides commercial services. The company offers services such as community, commerce, health, education, housing, natural resources, and real estate.

Age	ency / Department Ranking	FY 2020 Contracts
142	Department of Defense	\$283.4 million
16	State Department	\$143.3 million
140	Defense: Army	\$94.1 million
17	Defense: Defense Health Agency	\$66.6 million
120	Defense: Air Force	\$64.3 million
25	Commerce Department	\$37.1 million
11	Interior Department	\$29.4 million
79	Agriculture Department	\$28.2 million
346	Defense: Navy	\$26.8 million
226	Health and Human Services Department	\$24.6 million
172	Homeland Security Department	\$20.8 million
102	Justice Department	\$15.1 million
21	Defense: Defense Threat Reduction Agency	\$12.3 million
36	Defense: Missile Defense Agency	\$10.4 million
79	Treasury Department	\$9.9 million
99	Energy Department	\$8.4 million
34	Small Business Administration	\$2.7 million
328	Transportation Department	\$2.6 million
28	Defense: Defense Human Resources Activity	\$2.4 million
171	Labor Department	\$1.3 million

	GOV200 Change
965	↑823
n/a	n/a
549	↑409
143	126
2199	↑2,079
79	↑54
550	↑539
391	↑312
11512	↑11,166
5795	↑5,569
n/a	n/a
588	↑486
n/a	n/a
42	↑ 6
191	↑112
n/a	n/a
n/a	n/a
n/a	n/a
27	↓1
37	↓134

Category Ranking All Federal Contracts		
Professional Services	#39	
Transportation and Logistics Services	#99	
Security and Protection	#110	
Equipment-Related Services	#116	
Human Capital	#175	
Industrial Products and Services	#180	
Medical	#187	
Facilities and Construction	#194	
Information Technology	#209	
Research & Development	#210	
Electronic and Comm Equipment	#251	
Sustainment Supplies and Equipment	#426	

Securitas AB

Headquarters: Stockholm, Sweden

Type: Public

Total revenue: \$11.6 billion Market cap: \$6.1 billion

2020 federal contracts: \$603 million

Prior BGOV200 rank: 102

Securitas AB sells products and services for the protection of homes, workplaces, and the community. The company's services include specialized guarding and mobile services, monitoring, consulting, and investigations.

ency / Department Ranking	FY 2020 Contracts
Homeland Security Department	\$405 million
Judicial Branch	\$104 million
Defense: Defense Counterintelligence and Security	\$32.2 million
Health and Human Services Department	\$29.8 million
Justice Department	\$28.2 million
Defense: US Special Operations Command	\$1.2 million
	Homeland Security Department Judicial Branch Defense: Defense Counterintelligence and Security Health and Human Services Department Justice Department

	BGOV200 Change
5	↓ 2
3	No change
3	↓ 2
148	↓45
162	↑103
160	↓19

Category Ranking All Federal Contracts		
Security and Protection	#2	
Professional Services	#259	

Parkdale Advanced Materials Inc.

Headquarters: Gastonia, NC, United States

Type: Private

Total revenue: \$0 million Market cap: \$0 million

2020 federal contracts: \$599 million

Prior BGOV200 rank:

Parkdale Advanced Materials Inc. provides fiber and yarn products.

Agency / Department Ranking		FY 2020 Contracts
1	Homeland Security Department	\$544.2 million
114	Health and Human Services Department	\$55.3 million

	r BGOV200 k Change	Cate All F
n/a	n/a	Medica
n/a	n/a	

Category Ranking
All Federal Contracts

Medical #18

Hamilton Medical Inc.

Headquarters: Reno, NV, United States

Type: Private
Total revenue: n/a
Market cap: n/a

2020 federal contracts: \$590 million

Prior BGOV200 rank: 8,478

Hamilton Medical Inc. was founded in 1984. The company's line of business includes the retail sale of specialized lines of merchandise.

Agency / Department Ranking		FY 2020 Contracts
14	Health and Human Services Department	\$525.4 million
87	Defense: Defense Logistics Agency	\$61.4 million

_	BGOV200 Change	Categ All Fe
2904	↑2,890	Medical
905	↑818	

Category Ranking
All Federal Contracts

Medical #19

WPP PLC

Headquarters: London, United Kingdom

Type: Public

Total revenue: \$20.8 billion Market cap: \$16.6 billion

2020 federal contracts: \$586 million

Prior BGOV200 rank: 134

WPP plc operates a communications services group. The company's operations encompass advertising, media investment management, consultancy, public relations, health care and specialist communications, and branding and identity services.

Age	ency / Department Ranking	FY 2020 Contracts
3	Commerce Department	\$356 million
56	Defense: Navy	\$200.4 million
198	Department of Defense	\$200.4 million
232	Homeland Security Department	\$15 million
438	Health and Human Services Department	\$10.1 million
135	Agency for International Development	\$3.2 million

Prior BGOV200 Rank Change		
5	↑2	
64	↑8	
259	<u></u> †61	
225	↓ 7	
482	↑44	
252	↑117	

Category Ranking All Federal Contracts	
Professional Services	#21
Electronic Comm Services	#42

Thermo Fisher Scientific Inc.

Headquarters: Waltham, MA, United States

Type: Public

Total revenue: \$32.2 billion Market cap: \$177.1 billion

2020 federal contracts: \$585 million

Prior BGOV200 rank: 380

Thermo Fisher Scientific Inc. manufactures scientific instruments, consumables, and chemicals. The company offers analytical instruments, laboratory equipment, software, services, consumables, reagents, chemicals, and supplies to pharmaceutical and biotech companies, hospitals and clinical diagnostic labs, universities, research institutions, and government agencies.

Agency / Department Ranking		FY 2020 Contracts
16	Health and Human Services Department	\$484.7 million
129	Defense: Defense Logistics Agency	\$37.2 million
252	Veterans Affairs Department	\$12.5 million
278	Homeland Security Department	\$11.8 million
225	Agriculture Department	\$9.1 million
71	Environmental Protection Agency	\$3.6 million
270	Commerce Department	\$2.3 million
487	Justice Department	\$2 million
494	National Aeronautics and Space Administration	\$1.3 million

Prior BGOV200 Rank Change		
Kank	Change	
67	<u></u> †51	
211	↑82	
345	↑93	
119	↓159	
272	↑47	
56	↓15	
177	↓93	
250	↓237	
598	↑104	

Category Ranking All Federal Contracts	
Industrial Products and Services	#4
Electronic Comm Services	#67
Medical	#112
Research & Development	#300
Office Management	#514
Transportation and Logistics Services	#556
Security and Protection	#737
Electronic and Comm Equipment	#867
Equipment-Related Services	#881

Alliance for Sustainable Energy LLC

Headquarters: Golden, CO, United States

Type: Private
Total revenue: n/a
Market cap: n/a

2020 federal contracts: \$575 million

Prior BGOV200 rank: 128

Alliance for Sustainable Energy LLC is a partnership between Battelle Memorial Institute and MRIGlobal. The company manages and operates the National Renewable Energy Laboratory, under contract to the Energy Department.

Agency / Department Ranking		FY 2020 Contracts
17	Energy Department	\$554.3 million
109	Agency for International Development	\$5.3 million

Prior BGOV200 Rank Change		
18	↑1	
133	↑24	

Category Ranking
All Federal Contracts
Facilities and
Construction #29

T27 FCN Inc.

Headquarters: Rockville, MD, United States

Type: Private

Total revenue: \$223.5 million

Market cap: n/a

2020 federal contracts: \$567 million

Prior BGOV200 rank: 127

FCN Inc. provides information technology services. The company offers engineering, networking, storage solutions, IT disaster recovery solutions, enterprise application development consultation services, and enterprise architecture design. FCN serves clients globally.

Age	ncy / Department Ranking	FY 2020 Contracts		BGOV200
		Contracts	Kank	Change
8	Treasury Department	\$173.5 million	8	No change
261	Department of Defense	\$158.5 million	234	↓27
39	Homeland Security Department	\$113 million	78	↑39
138	Defense: Air Force	\$54.3 million	183	↑45
52	Agriculture Department	\$39.2 million	33	↓19
335	Defense: Navy	\$27.6 million	227	↓108
214	Health and Human Services Department	\$26.2 million	193	↓21
40	Defense: Defense Information Systems Agency	\$22 million	56	↑16
54	Defense: Defense Health Agency	\$16.2 million	40	↓14
7	Defense: Department of Defense Education Activity	\$16.1 million	1	↓ 6
102	State Department	\$13.9 million	66	↓36
394	Defense: Defense Logistics Agency	\$9 million	1541	↑1,147
72	Defense: US Special Operations Command	\$6.9 million	72	No change
21	Securities and Exchange Commission	\$6 million	13	↓8
149	Commerce Department	\$5.5 million	133	↓16
233	National Aeronautics and Space Administration	\$4.5 million	292	↑59
267	Justice Department	\$4.5 million	72	↓195
14	Consumer Financial Protection Bureau	\$3.7 million	14	No change
224	Interior Department	\$3.4 million	195	↓29
305	Transportation Department	\$2.8 million	n/a	n/a
12	Defense: Defense Media Activity	\$2.7 million	18	↑ 6
103	Environmental Protection Agency	\$2.1 million	99	↓ 4
105	Social Security Administration	\$2 million	89	↓16
226	Energy Department	\$1.6 million	245	↑19
20	Defense: Defense Contract Management Agency	\$1.2 million	15	↓ 5

Category Ranking All Federal Contracts		
Information Technology	#22	
Electronic Comm Services	#586	
Electronic and Comm Equipment	#642	
Human Capital	#70 8	

ICF International Inc.

Headquarters: Fairfax, VA, United States

Type: Public

Total revenue: \$1.3 billion Market cap: \$1.7 billion

2020 federal contracts: \$566 million

Prior BGOV200 rank: 115

ICF International Inc. provides management, technology, policy consulting, and implementation services primarily to the federal government, as well as to other government, commercial, and international clients.

Age	ncy / Department Ranking	FY 2020 Contracts	_	BGOV200 Change
29	Health and Human Services Department	\$264.3 million	20	↓ 9
13	Agency for International Development	\$77 million	18	↑ 5
10	Environmental Protection Agency	\$38.2 million	10	No change
322	Defense: Army	\$36.8 million	243	↓ 79
3	Federal Communications Commission	\$18.5 million	1	↓ 2
69	Transportation Department	\$15.2 million	44	↓25
103	Justice Department	\$14.9 million	78	↓25
73	Energy Department	\$14.5 million	95	↑22
103	General Services Administration	\$9.6 million	78	↓25
143	State Department	\$8.9 million	169	↑26
368	Homeland Security Department	\$8.6 million	331	↓37
41	Social Security Administration	\$7.3 million	38	↓3
121	Commerce Department	\$7 million	106	↓15
139	Defense: Defense Health Agency	\$4.5 million	74	↓65
81	Labor Department	\$4.4 million	78	↓3
40	Securities and Exchange Commission	\$3.4 million	99	↑59
24	Defense: Defense Counterintelligence and Security	\$3.2 million	16	↓8
4	White House/Executive Office of the President	\$3 million	17	↑13
297	National Aeronautics and Space Administration	\$2.9 million	193	↓104
19	Consumer Financial Protection Bureau	\$2.6 million	29	↑10
243	Treasury Department	\$2.1 million	167	↓76
9	Corporation for National and Community Service	\$1.8 million	30	↑21
33	National Science Foundation	\$1.6 million	31	⊥2

Category Ranking All Federal Contracts		
Human Capital	#24	
Professional Services	#37	
Information Technology	#83	
Research & Development	#160	
Security and Protection	#779	

Sunshine Minting Inc.

Headquarters: Coeur d'Alene, ID, United States

Type: Private
Total revenue: n/a
Market cap: n/a

2020 federal contracts: \$559 million

Prior BGOV200 rank: 255

Sunshine Minting Inc. is a metal manufacturer. The company produces and supplies precious and base metal mint products such as blanks, coins, bars, bullion products, and medallions to financial institutions, private corporations, and government mints.

Ag	gency / Department Ranking	FY 2020 Contracts		r BGOV200 k Change	Category Ranking All Federal Contract	s
2	Treasury Department	\$559.2 million	2	No change	Industrial Products and Services	#2

3M Co.

Headquarters: St. Paul, MN, United States

Type: Public

Total revenue: \$32.1 billion Market cap: \$106 billion

2020 federal contracts: \$557 million

Prior BGOV200 rank: 491

3M Co. conducts operations in electronics, telecommunications, industrial, consumer and office, health care, safety, and other markets. The company businesses share technologies, manufacturing operations, marketing channels, and other resources.

3M serves customers worldwide.

Agency / Department Ranking		FY 2020 Contracts
203	Department of Defense	\$198.6 million
47	Health and Human Services Department	\$184.4 million
42	Homeland Security Department	\$104.8 million
88	Defense: Air Force	\$88.3 million
65	Defense: Defense Logistics Agency	\$85.5 million
53	Veterans Affairs Department	\$66.5 million
61	Defense: Defense Health Agency	\$13.7 million

	BGOV200 Change
325	↑122
747	↑700
3335	↑3,293
4108	↑4,020
137	↑72
771	<u></u> †718
53	↓8

Category Ranking All Federal Contracts		
Medical	#27	
Miscellaneous Supplies and Equipment	#28	
Industrial Products and Services	#71	
Clothing, Textiles and Subsistence	#78	
Electronic and Comm Equipment	#79	
Sustainment Supplies and Equipment	#480	
Information Technology	#522	

A-Mark Precious Metals Inc.

Headquarters: El Segundo, CA, United States

Type: Public

Total revenue: \$6.9 billion Market cap: \$86.2 million

2020 federal contracts: \$556 million

Prior BGOV200 rank: 295

A-Mark Precious Metals Inc. operates as a full-service metals trading company. The company is a distributor for government mints throughout the world. Its products include gold, silver, platinum, and palladium in the form of bars, plates, powder, wafers, grain, ingots, and coins.

Ag	ency / Department Ranking	FY 2020 Contracts		r BGOV200 k Change	Category Ranking All Federal Contract	S
3	Treasury Department	\$555.9 million	3	No change	Industrial Products and Services	#3

Crowley Maritime Corp.

Headquarters: Jacksonville, FL, United States

Type: Private

Total revenue: \$2.3 billion

Market cap: n/a

2020 federal contracts: \$555 million

Prior BGOV200 rank: 94

Crowley Maritime Corp. provides marine transportation services. The company offers liner container shipping, logistics, fuel sales and distribution, petroleum and chemical transportation, harbor ship assist and tanker escort, project logistics and global freight management, and liquefied natural gas services.

Age	ency / Department Ranking	FY 2020 Contracts
72	Department of Defense	\$548.1 million
39	Defense: Navy	\$301.1 million
1	Defense: US Transportation Command	\$216.2 million
165	Defense: Defense Logistics Agency	\$27.8 million
426	Homeland Security Department	\$7.3 million

Prior BGOV200 Rank Change			
54	↓18		
34	↓ 5		
1	No change		
347	↑182		
2842	↑2,416		

Category Ranking All Federal Contracts		
Transportation and Logistics Services	#14	
Facilities and Construction	#205	

Mythics Inc.

Headquarters: Virginia Beach, VA, United States

Type: Private
Total revenue: n/a
Market cap: n/a

2020 federal contracts: \$544 million

Prior BGOV200 rank: 120

Mythics Inc. provides full-range end-to-end information system solutions. The company's services include professional services, financing, support, and training.

Age	ncy / Department Ranking	FY 2020 Contracts		BGOV200 Change
194	Department of Defense	\$202.7 million	179	↓15
85	Defense: Air Force	\$91.1 million	76	↓9
33	State Department	\$64 million	20	↓13
56	Veterans Affairs Department	\$62 million	105	↑49
80	Homeland Security Department	\$52.1 million	136	↑56
178	Health and Human Services Department	\$32.4 million	82	↓96
171	Defense: Defense Logistics Agency	\$26.9 million	208	↑37
31	Treasury Department	\$25.4 million	33	↑2
39	Defense: Defense Health Agency	\$24.8 million	29	↓10
466	Defense: Army	\$23.1 million	402	↓64
48	Commerce Department	\$18.6 million	40	↓8
8	Defense: Defense Human Resources Activity	\$18.3 million	10	↑2
25	Social Security Administration	\$14.6 million	27	↑2
20	Housing and Urban Development Department	\$11.3 million	20	No change
45	Interior Department	\$10.9 million	38	↓ 7
96	General Services Administration	\$10.6 million	102	↑6
40	Education Department	\$10 million	53	↑13
140	Justice Department	\$8.8 million	1015	↑875
95	Defense: Defense Information Systems Agency	\$7.4 million	35	↓60
19	Office of Personnel Management	\$4.7 million	19	No change
200	Defense: USACE - Civilian Programs	\$4.4 million	n/a	n/a
43	Pension Benefit Guaranty Corporation	\$2.3 million	41	↓2
67	Defense: Defense Threat Reduction Agency	\$2.1 million	51	↓16
169	Agency for International Development	\$1.8 million	142	↓27
19	National Archives and Records Administration	\$1.8 million	18	↓1

Category Ranking All Federal Contracts Information Technology #24 Electronic and Comm Equipment #56

AP Moeller - Maersk A/S

Headquarters: Copenhagen K, Denmark

Type: Public

Total revenue: \$30.9 billion Market cap: \$31.2 billion

2020 federal contracts: \$534 million

Prior BGOV200 rank: 116

AP Moeller - Maersk A/S is a conglomerate with diversified holdings. The company's fleet includes container vessels, tankers, supply ships, special vessels, and oil drilling rigs. AP Moeller - Maersk also operates industrial and supermarket businesses, and explores for and produces oil and gas.

Age	ency / Department Ranking	FY 2020 Contracts
75	Department of Defense	\$527.5 million
48	Defense: Army	\$291.4 million
48	Defense: Navy	\$236.1 million
95	Agency for International Development	\$7 million

Prior BGOV200 Rank Change		
67	↓ 8	
35	↓13	
55	↑ 7	
73	↓22	

Category Ranking All Federal Contracts	
Transportation and Logistics Services	#12
Professional Services	#986

Torch Technologies Inc.

Headquarters: Huntsville, AL, United States

Type: Private

Total revenue: \$125.3 million

Market cap: n/a

2020 federal contracts: \$532 million

Prior BGOV200 rank: 122

Torch Technologies Inc. provides research, development, and engineering services. The company offers information technology, logistics, modeling and simulation, program support, software development, systems engineering, technology development and prototyping, and test and evaluation services.

Age	ency / Department Ranking	FY 2020 Contracts
74	Department of Defense	\$530.6 million
52	Defense: Army	\$263.8 million
7	Defense: Missile Defense Agency	\$181.2 million
111	Defense: Air Force	\$69.7 million

Prior BGOV200 Rank Change		
68	↓ 6	
50	↓ 2	
6	↓1	
132	↑21	

Category Ranking All Federal Contracts	
Professional Services	#30
Research & Development	#141

Asahi Kasei Corp.

Headquarters: Tokyo, Japan

Type: Public

Total revenue: \$19.7 billion Market cap: \$15.9 billion

2020 federal contracts: \$529 million

Prior BGOV200 rank: 673

Asahi Kasei Corp. manufactures and distributes synthetic fibers and other industrial chemical materials. The company produces cupra fiber, polyurethane fiber, styrene monomer, acrylonitrile, polyethylene, synthetic rubber, engineering resin, and more. Asahi Kasei also engages in real estate and health care businesses.

Age	ency / Department Ranking	FY 2020 Contracts
23	Health and Human Services Department	\$366.4 million
276	Department of Defense	\$147.8 million
37	Defense: Defense Logistics Agency	\$146.9 million
235	Veterans Affairs Department	\$13.7 million

_	BGOV200 Change	Category Rank All Federal Cor	
705	↑682	Medical	
434	↑158		
76	↑39		
2062	↑1,827		

#22

BAH-ICMJV

Headquarters: Doha, Qatar

Type: Private

Total revenue: \$0 million Market cap: \$0 million

2020 federal contracts: \$524 million

Prior BGOV200 rank:

BAH-ICM JV is a nonresidential building construction company.

Age	ency / Department Ranking	FY 2020 Contracts
30	Defense: Army	\$524.4 million
76	Department of Defense	\$524.4 million

	BGOV200 Change	Catego All Fed
n/a	n/a	Facilities a
n/a	n/a	Construct

Category Ranking All Federal Contracts		
	Facilities and Construction	#31

T-Rex Solutions LLC

Headquarters: Greenbelt, MD, United States

Type: Private
Total revenue: n/a
Market cap: n/a

2020 federal contracts: \$524 million

Prior BGOV200 rank: 148

T-Rex Solutions LLC operates as an IT company. The company specializes in system integration and development, cloud adoption and infrastructure optimization, cybersecurity, data engineering and analytics, as well as mission critical services. T-Rex Solutions serves clients in the State of Maryland.

Ag	ency / Department Ranking	FY 2020 Contracts		or BGOV200 nk Change	Category Ranking All Federal Contract	:ts
2	Commerce Department	\$523.6 million	1	↓1	Professional Services	#27

Hanesbrands Inc.

Headquarters: Winston Salem, NC, United States

Type: Public

Total revenue: \$6.6 billion Market cap: \$6.9 billion

2020 federal contracts: \$523 million

Prior BGOV200 rank:

Hanesbrands Inc. manufactures apparel and clothing products. The company produces underwear, t-shirts, sport shirts, socks, bras, thermals, sweatshirts, sleepwear, and shoes for men, women, and children. Hanesbrands serves clients in the State of North Carolina.

Ag	ency / Department Ranking	FY 2020 Contracts
25	Health and Human Services Department	\$346.5 million
25	Homeland Security Department	\$175 million

	r BGOV200 k Change	Categ All Fe
n/a	n/a	Medical
n/a	n/a	Industria

Category Ranking All Federal Contrac	ts
Medical	#24
Industrial Products and Services	#79

Veterans Eva Services Inc.

Veterans Evaluation

Headquarters: Houston, TX, United States

Type: Private Total revenue: n/a Market cap: n/a

2020 federal contracts: \$521 million

Prior BGOV200 rank: 187

Veterans Evaluation Services Inc. specializes in medicine and surgery for various licensed practitioners. The company provides diagnostics testing such as labs, X-rays, UGI, peripheral blood pressure, echocardiogram, and EKG. Veterans Evaluation Services serves customers in the State of Texas.

Ag	gency / Department Ranking	FY 2020 Contracts		or BGOV200 nk Change	Category Rar All Federal C	
5	Veterans Affairs Department	\$521.1 million	7	↑2	Medical	#23

ThunderCat ThunderCat Technology LLC

Headquarters: Reston, VA, United States

Type: Private

Total revenue: \$387.4 million

Market cap: n/a

2020 federal contracts: \$516 million

Prior BGOV200 rank: 154

ThunderCat Technology LLC provides information technology solutions. The company offers data storage, network security, modeling, data center automation, virtualization, and enterprise application development services. ThunderCat Technology serves companies and federal government agencies.

Age	ncy / Department Ranking	FY 2020 Contracts		BGOV200 Change
31	Veterans Affairs Department	\$117.8 million	28	↓ 3
333	Department of Defense	\$116.5 million	577	↑244
51	Homeland Security Department	\$85.9 million	44	↓ 7
38	Justice Department	\$47.5 million	42	↑ 4
171	Health and Human Services Department	\$33.8 million	263	↑92
34	Commerce Department	\$27 million	65	↑31
387	Defense: Navy	\$23.6 million	592	↑205
77	State Department	\$20.5 million	223	↑146
45	Defense: Defense Information Systems Agency	\$20.5 million	45	No change
31	Defense: US Special Operations Command	\$20.2 million	105	↑74
118	National Aeronautics and Space Administration	\$14.6 million	131	↑13
287	Defense: Defense Logistics Agency	\$14.3 million	557	↑270
55	Treasury Department	\$14.1 million	75	↑20
471	Defense: Air Force	\$13.9 million	1048	↑577
64	Defense: Defense Health Agency	\$13.7 million	108	↑44
188	Agriculture Department	\$11.3 million	180	↓8
73	Labor Department	\$5.1 million	110	↑37
22	Office of Personnel Management	\$4.2 million	22	No change
13	Defense: Defense Contract Management Agency	\$3.8 million	13	No change
213	Interior Department	\$3.5 million	206	↓ 7
30	Defense: Defense Finance and Accounting Service	\$2.8 million	42	↑12
315	General Services Administration	\$2.8 million	723	↑408
22	National Science Foundation	\$2.6 million	18	↓ 4
59	Securities and Exchange Commission	\$1.6 million	35	↓24
55	Small Business Administration	\$1.3 million	37	↓18

Electronic and Comm Equipment Miscellaneous Supplies and Equipment Office Management Medical	#116 #126 #167
and Equipment Office Management	
Ü	#167
Madical	
Medical	#484
Security and Protection	#545
Industrial Products and Services	#661
Weapons & Ammunition	#944

Ford Motor Co.

Headquarters: Dearborn, MI, United States

Type: Public

Total revenue: \$160.3 billion Market cap: \$36.5 billion

2020 federal contracts: \$511 million

Prior BGOV200 rank: 152

Ford Motor Co. designs, manufactures, and services cars and trucks. The company also provides vehicle-related financing, leasing, and insurance through its subsidiary.

Age	ency / Department Ranking	FY 2020 Contracts
1	General Services Administration	\$502.6 million
491	Health and Human Services Department	\$8.7 million

Prior BGOV200 Rank Change			
1	No change	-	
5345	↑4,854		

Category Ranking All Federal Contra	
Transportation and Logistics Services	#13
Medical	#367

ASGN Inc.

Headquarters: Glen Allen, VA, United States

Type: Public

Total revenue: \$3.3 billion Market cap: \$3.6 billion

2020 federal contracts: \$507 million

Prior BGOV200 rank: 138

ASGN Inc. provides talent management and consultancy solutions. The company offers IT and professional services in the digital, health care technology, engineering, life sciences, and government sectors. ASGN serves customers in the United States.

Age	ency / Department Ranking	FY 2020 Contracts		BGOV200 Change
118	Department of Defense	\$327.4 million	135	↑17
154	Defense: Army	\$83.8 million	305	↑151
57	Homeland Security Department	\$74.4 million	180	↑123
190	Defense: Navy	\$54 million	178	↓12
30	Justice Department	\$53 million	22	↓8
24	Defense: Defense Information Systems Agency	\$39.4 million	176	↑152
208	Defense: Air Force	\$34.6 million	379	↑171
3	Defense: Defense Finance and Accounting Service	\$29 million	67	↑64
18	Defense: Defense Advanced Research Projects Agency	\$25.8 million	19	↑1
38	Commerce Department	\$25.5 million	41	↑3
49	Treasury Department	\$16.8 million	34	↓15
3	Defense: Virginia Contracting Activity	\$13.7 million	17	↑14
7	Legislative Branch	\$2.4 million	10	↑3
124	Labor Department	\$2.4 million	60	↓64
22	Defense: US Transportation Command	\$2.2 million	6	↓16

Category Ranking All Federal Contracts			
Research & Development	#56		
Information Technology	#62		
Professional Services	#90		
Human Capital	#107		

AM General LLC

Headquarters: South Bend, IN, United States

Type: Private

Total revenue: \$1.4 billion

Market cap: n/a

2020 federal contracts: \$505 million

Prior BGOV200 rank: 80

MacAndrews & Forbes Incorporated operates as a private equity firm. The company invests in consumer products, banking, media, e-commerce, life sciences, entertainment, cosmetics, security, and bio-technology industries. MacAndrews & Forbes serves customers in the State of New York.

Age	ency / Department Ranking	FY 2020 Contracts
78	Department of Defense	\$504.6 million
34	Defense: Army	\$486.3 million
240	Defense: Defense Logistics Agency	\$18.2 million

Prior BGOV200 Rank Change		
50	↓28	
22	↓12	
185	155	

Category Ranking All Federal Contracts		
Aircraft, Ships, Subs and Land Combat Vehicles	#21	
Transportation and Logistics Services	#23	
Sustainment Supplies and Equipment	#48	
Industrial Products and Services	#333	
Professional Services	#420	
Electronic and Comm Equipment	#500	

Cubic Corp.

Headquarters: San Diego, CA, United States

Type: Public

Total revenue: \$1.4 billion Market cap: \$2.1 billion

2020 federal contracts: \$504 million

Prior BGOV200 rank: 105

Cubic Corp. provides instrumented air and ground combat training systems, battle command training, and simulation support for military forces. The company also produces avionics, data links, and communications products. Cubic's transportation group provides intermodal ticketing systems for public transit projects worldwide.

Agency / Department Ranking		FY 2020 Contracts
79	Department of Defense	\$504.2 million
51	Defense: Army	\$264.7 million
84	Defense: Navy	\$130.9 million
149	Defense: Air Force	\$51.1 million
15	Defense: Defense Threat Reduction Agency	\$25.2 million
55	Defense: Defense Information Systems Agency	\$16 million
36	Defense: Defense Advanced Research Projects Agency	\$12.5 million

	BGOV200 Change
63	↓16
38	↓13
89	↑ 5
110	↓39
7	↓8
55	No change
32	↓ 4

Category Ranking All Federal Contracts		
Human Capital	#4	
Electronic and Comm Equipment	#14	
Aircraft, Ships, Subs and Land Combat Vehicles	#48	
Equipment-Related Services	#54	
Professional Services	#116	
Research & Development	#126	
Information Technology	#249	
Sustainment Supplies and Equipment	#257	

Guidehouse LLP

Headquarters: Falls Church, VA, United States

Type: Private

Total revenue: \$1.3 billion

Market cap: n/a

2020 federal contracts: \$503 million

Prior BGOV200 rank: 166

Guidehouse LLP provides consultancy services. The company offers strategy, management, navigation, technology, and risk management consulting services. Guidehouse serves health care, energy, and financial services industries in the United States.

Age	ency / Department Ranking	FY 2020 Contracts		BGOV200 Change
73	Health and Human Services Department	\$96.5 million	58	↓15
55	Homeland Security Department	\$76.6 million	60	↑ 5
28	State Department	\$68.9 million	44	↑16
58	Veterans Affairs Department	\$60.6 million	68	↑10
42	Justice Department	\$43.8 million	53	↑11
7	Small Business Administration	\$38.2 million	231	↑224
57	Energy Department	\$22.9 million	60	↑3
79	Transportation Department	\$12.9 million	69	↓10
17	Housing and Urban Development Department	\$12.4 million	24	↑7
16	Defense: Washington Headquarters Services	\$11.5 million	5	↓11
9	Defense: US Transportation Command	\$8.4 million	7	↓ 2
84	Agency for International Development	\$8.1 million	63	↓21
291	General Services Administration	\$3.1 million	222	↓69
16	Consumer Financial Protection Bureau	\$3.1 million	21	↑ 5
43	Defense: Department of Defense Education Activity	\$2.5 million	n/a	n/a
269	Treasury Department	\$1.8 million	197	↓72
434	Interior Department	\$1.6 million	973	↑539
40	National Science Foundation	\$1.3 million	58	↑18
109	Education Department	\$1.3 million	99	↓10

Category Ranking All Federal Contracts		
Professional Services	#33	
Information Technology	#156	
Transportation and Logistics Services	#428	

Technology LLC

Headquarters: Chantilly, VA, United States

Type: Private

Total revenue: \$189.5 million

Market cap: n/a

2020 federal contracts: \$501 million

Prior BGOV200 rank: 190

Four Points Technology LLC provides information technology products and services. The company offers hardware and software solutions, maintenance, help desk and call center management, network administration, engineering and design, acquisition support, and IT consulting services.

Age	ncy / Department Ranking	FY 2020 Contracts	Prior E Rank	
10	Veterans Affairs Department	\$296.2 million	13	↑ 3
78	Homeland Security Department	\$52.8 million	98	↑20
201	Health and Human Services Department	\$28.6 million	185	↓16
66	Defense: Defense Health Agency	\$13.1 million	48	↓18
138	National Aeronautics and Space Administration	\$12 million	165	↑27
124	Justice Department	\$10.5 million	402	↑278
40	Defense: Missile Defense Agency	\$9.7 million	73	↑33
93	Commerce Department	\$9.3 million	119	↑26
86	Defense: Defense Information Systems Agency	\$8.4 million	97	111
134	Transportation Department	\$7.4 million	243	109
101	Treasury Department	\$6.7 million	47	↓54
170	General Services Administration	\$5.4 million	848	↑678
359	Agriculture Department	\$4.7 million	593	↑234
102	Defense: Defense Advanced Research Projects Agency	\$3.6 million	168	↑66
12	Defense: Defense Technical Information Center	\$3.5 million	n/a	n/a
39	Small Business Administration	\$2.6 million	47	↑8
131	Labor Department	\$2.2 million	189	↑58
6	Defense: Defense Prisoner of War/Missing Personnel	\$1.3 million	n/a	n/a
56	Defense: Defense Human Resources Activity	\$1 million	n/a	n/a

	BGOV200 Change
13	↑ 3
98	↑20
185	↓16
48	↓18
165	↑27
402	↑278
73	↑33
119	↑26
97	↑11
243	↑109
47	↓54
848	↑678
593	↑234
168	↑66
n/a	n/a
47	↑8
189	↑58
n/a	n/a
n/a	n/a

Category Ranking All Federal Contracts		
Information Technology	#30	
Office Management	#75	
Medical	#107	
Industrial Products and Services	#277	
Human Capital	#407	
Research & Development	#436	
Security and Protection	#580	
Electronic Comm Services	#798	
Miscellaneous Supplies and Equipment	#931	

Blue Cross & Blue Shield of South Carolina

Headquarters: Columbia, SC, United States

Type: Private
Total revenue: n/a
Market cap: n/a

2020 federal contracts: \$501 million

Prior BGOV200 rank: 140

Blue Cross & Blue Shield of South Carolina operates as an insurance firm. The company offers health insurance services.

Ag	ency / Department Ranking	FY 2020 Contracts
17	Health and Human Services Department	\$482.1 million
1	Railroad Retirement Board	\$19.2 million

Prior BGOV200 Rank Change		
9	↓ 8	
1	No change	

All Federal Contracts	
Professional Services	#34
Information Technology	#109

Eastern Shipbuilding Group Inc.

Headquarters: Panama City, FL, United States

Type: Private

Total revenue: \$147.8 million

Market cap: n/a

2020 federal contracts: \$501 million

Prior BGOV200 rank: 11,040

Eastern Shipbuilding Group Inc. operates as a marine vessels construction company. It specializes in commercial steel and aluminum vessel construction and repair. Eastern Shipbuilding Group is based in Panama City, Florida.

Ą	gency / Department Ranking	FY 2020 Contracts		BGOV200 Change	Category Ranking All Federal Contract	S
3	Homeland Security Department	\$500.7 million	754	↑751	Aircraft, Ships, Subs and Land Combat Vehicles	#13

AAR Corp.

Headquarters: Wood Dale, IL, United States

Type: Public

Total revenue: \$2 billion Market cap: \$1.5 billion

2020 federal contracts: \$500 million

Prior BGOV200 rank: 93

AAR Corp. supplies aftermarket products and services to the global aviation/aerospace industry. The company purchases, sells, and leases new and used commercial jet aircraft, as well as a variety of new, overhauled, and repaired engines and engine products for the aviation aftermarket.

Agency / Department Ranking		FY 2020 Contracts
133	Department of Defense	\$300.5 million
11	State Department	\$188.1 million
76	Defense: Air Force	\$108.5 million
54	Defense: Defense Logistics Agency	\$99.2 million
179	Defense: Navy	\$56 million
329	Defense: Army	\$35.9 million
118	Justice Department	\$11.4 million

	BGOV200 Change
82	↓51
8	↓ 3
62	↓14
58	↑ 4
56	↓123
353	↑24
164	↑46

Category Ranking All Federal Contracts		
Equipment-Related Services	#19	
Sustainment Supplies and Equipment	#28	
Aircraft, Ships, Subs and Land Combat Vehicles	#35	
Industrial Products and Services	#64	
Electronic and Comm Equipment	#104	
Transportation and Logistics Services	#111	
Electronic Comm Services	#220	
Miscellaneous Supplies and Equipment	#908	

AstraZeneca PLC

Headquarters: Cambridge, United Kingdom

Type: Public

Total revenue: \$26.6 billion Market cap: \$128.7 billion

2020 federal contracts: \$496 million

Prior BGOV200 rank: 4,996

AstraZeneca Plc operates as a holding company. The company, through its subsidiaries, researches, manufactures, and sells pharmaceutical and medical products. AstraZeneca focuses its operations on eight therapeutic areas, including gastrointestinal, oncology, cardiovascular, respiratory, central nervous system, pain control, anaesthesia, and infection.

Agency / Department Ranking		FY 2020 Contracts
19	Health and Human Services Department	\$465.7 million
394	Defense: Army	\$30 million

	GOV200 Change
405	↑386
n/a	n/a

Category Ranking All Federal Contracts	
Research & Development	#24
Medical	#79

Stanford University

Headquarters: Stanford, CA, United States

Type: University

Total revenue: \$5.8 billion

Market cap: n/a

2020 federal contracts: \$493 million

Prior BGOV200 rank: 112

Stanford University provides degrees in both undergraduate and graduate curricula. The university offers programs in business, earth sciences, education, engineering, humanities and sciences, law, and medicine.

Agency / Department Ranking		FY 2020 Contracts
20	Energy Department	\$439.5 million
98	National Aeronautics and Space Administration	\$18.9 million
278	Health and Human Services Department	\$18.2 million
460	Veterans Affairs Department	\$6.5 million
64	Defense: Defense Advanced Research Projects Agency	\$6.3 million
218	Commerce Department	\$3.3 million

	BGOV200 Change
14	↓ 6
117	↑19
708	↑430
545	↑85
203	↑139
n/a	n/a

Category Ranking All Federal Contracts		
Facilities and Construction	#35	
Research & Development	#139	
Medical	#647	
Human Capital	#767	

Great Lakes Dredge & Dock Corp.

Headquarters: Oak Brook, IL, United States

Type: Public

Total revenue: \$620.8 million Market cap: \$729.9 million

2020 federal contracts: \$490 million

Prior BGOV200 rank: 107

Great Lakes Dredge & Dock Corp. offers marine services. The company deepens and maintains waterways, shipping channels, and ports; creates and maintains beaches; excavates harbors; builds docks, terminals and piers; restores aquatic and wetland habitats; and excavates pipeline, cable, and tunnel trenches.

Age	ency / Department Ranking	FY 2020 Contracts
80	Department of Defense	\$490.5 million
2	Defense: USACE - Civilian Programs	\$305 million
81	Defense: Army	\$163.6 million
308	Defense: Air Force	\$21.9 million

	BGOV200 Change
65	↓15
1	↓1
77	↓ 4
174	↓134

Category Rank All Federal Con	
Facilities and Construction	#32

World Wide Technology Holding Co.

Headquarters: Saint Louis, MO, United States

Type: Private

Total revenue: \$7.4 billion

Market cap: n/a

2020 federal contracts: \$485 million

Prior BGOV200 rank: 109

World Wide Technology Holding Co. operates as a holding company. The company, through its subsidiaries, offers information technology, professional services, unified communications, wireless, and advanced technology center products.

Age	ncy / Department Ranking	FY 2020 Contracts
100	Department of Defense	\$401.4 million
68	Defense: Army	\$180.2 million
79	Defense: Air Force	\$105 million
12	Defense: Defense Information Systems Agency	\$70.7 million
36	Justice Department	\$49.7 million
489	Defense: Navy	\$18.8 million
95	State Department	\$15.6 million
60	Treasury Department	\$12.7 million
80	Defense: Defense Health Agency	\$10 million
168	Defense: USACE - Civilian Programs	\$5.5 million
21	Defense: Defense Commissary Agency	\$3.4 million
121	Defense: US Special Operations Command	\$2.4 million
212	Energy Department	\$1.8 million

	BGOV200 Change
74	↓26
67	↓1
49	↓30
11	↓1
21	↓15
298	↓191
1147	↑1,052
2054	↑1,994
75	↓ 5
359	↑191
18	↓ 3
n/a	n/a
118	↓94

Category Ranking All Federal Contracts		
Information Technology	#29	
Miscellaneous Supplies and Equipment	#41	
Electronic and Comm Equipment	#54	
Industrial Products and Services	#159	
Office Management	#344	
Electronic Comm Services	#759	

V3Gate LLC

Headquarters: Colorado Springs, CO, United States

Type: Private
Total revenue: n/a
Market cap: n/a

2020 federal contracts: \$483 million

Prior BGOV200 rank: 291

V3Gate LLC provides IT services. The company offers data management, identity management, virtualization, and audio visual solutions. V3Gate serves clients in the United States.

Age	ency / Department Ranking	FY 2020 Contracts
8	Veterans Affairs Department	\$423.6 million
92	Justice Department	\$16.5 million
7	Defense: Defense Media Activity	\$4.1 million
82	Social Security Administration	\$2.8 million
364	State Department	\$2.1 million
241	Treasury Department	\$2.1 million
268	Defense: Defense Health Agency	\$1.7 million

	BGOV200 Change
16	↑8
81	↓11
73	↑66
1913	↑1,831
358	↓ 6
425	↑184
127	↓141

Category Ranking All Federal Contracts		
Information Technology	#27	
Electronic Comm Services	#518	
Electronic and Comm Equipment	#794	
Security and Protection	#986	

Airbus Group SE

Headquarters: Blagnac, France

Type: Public

Total revenue: \$75.2 billion Market cap: \$120.4 billion

2020 federal contracts: \$478 million

Prior BGOV200 rank: 141

Airbus SE manufactures airplanes and military equipment. The company produces military fighter aircraft, military and commercial helicopters, missiles, satellites, and telecommunications and defense systems, as well as offering military and commercial aircraft conversion and maintenance services.

Age	ency / Department Ranking	FY 2020 Contracts
94	Department of Defense	\$425.1 million
36	Defense: Army	\$398.3 million
85	Homeland Security Department	\$49.1 million
54	Defense: US Special Operations Command	\$11.6 million
329	State Department	\$2.5 million
209	Defense: Defense Information Systems Agency	\$1.6 million

	BGOV200 Change
96	↑2
36	No change
71	↓14
557	↑503
206	↓123
297	↑88

Category Ranking All Federal Contracts		
Equipment-Related Services	#17	
Aircraft, Ships, Subs and Land Combat Vehicles	#19	
Sustainment Supplies and Equipment	#71	
Industrial Products and Services	#155	
Electronic and Comm Equipment	#175	
Information Technology	#590	
Weapons & Ammunition	#824	

Defense Systems and Solutions

Headquarters: Huntsville, AL, United States

Type: Private
Total revenue: n/a
Market cap: n/a

2020 federal contracts: \$477 million

Prior BGOV200 rank: 196

Defense Systems and Solutions provides hardware integration solutions services. The company offers aircraft modifications, operations support, platform integration, field retrofits, supply chain management, rapid prototyping, circuit board fabrication, and plating services. Defense Systems and Solutions operates in the United States.

Age	ency / Department Ranking	FY 2020 Contracts
82	Department of Defense	\$477.1 million
38	Defense: Army	\$364.6 million
98	Defense: Air Force	\$79.8 million
307	Defense: Navy	\$31.2 million

Prior BGOV200 Rank Change		
†33		
↑ 6		
↑506		
↓36		

Category Ranking All Federal Contracts	
Aircraft, Ships, Subs and Land Combat Vehicles	#14
Equipment-Related Services	#180

Iron Bow Technologies LLC

Headquarters: Herndon, VA, United States

Type: Private

Total revenue: \$836.1 million

Market cap: n/a

2020 federal contracts: \$473 million

Prior BGOV200 rank: 129

Iron Bow Technologies LLC provides and resells information technology solutions to government and commercial customers. The company offers solutions in various practice disciplines such as cloud computing, collaboration, cybersecurity, data center, enterprise mobility, and networking. Iron Bow Technologies serves customers throughout the United States.

Age	ency / Department Ranking	FY 2020 Contracts
14	Veterans Affairs Department	\$210 million
237	Department of Defense	\$172.9 million
153	Defense: Army	\$83.9 million
153	Defense: Air Force	\$49.6 million
52	Justice Department	\$34.8 million
2	Defense: Virginia Contracting Activity	\$29.4 million
54	Transportation Department	\$18 million
134	State Department	\$9.6 million
147	Commerce Department	\$5.6 million
71	Labor Department	\$5.5 million
143	Defense: Defense Information Systems Agency	\$3.6 million
16	Smithsonian Institution	\$3.2 million
4	Equal Employment Opportunity Commission	\$2.7 million
226	Treasury Department	\$2.3 million
379	Defense: USACE - Civilian Programs	\$1.7 million
279	Energy Department	\$1.1 million

	BGOV200 Change
36	↑22
181	↓56
108	↓45
94	↓59
13	↓39
n/a	n/a
129	↑75
183	↑49
44	↓103
108	↑37
n/a	n/a
29	↑13
6	↑2
114	↓112
2332	↑1,953
289	↑10

Category Ranking All Federal Contracts		
Information Technology	#46	
Medical	#64	
Professional Services	#142	
Electronic Comm Services	#168	
Electronic and Comm Equipment	#206	
Office Management	#228	
Human Capital	#687	
Industrial Products and Services	#712	

Charles Stark Draper Laboratory Inc.

Headquarters: Cambridge, MA, United States

Type: Private

Total revenue: \$522 million

Market cap: n/a

2020 federal contracts: \$470 million

Prior BGOV200 rank: 139

The Charles Stark Draper Laboratory Inc. operates as a nonprofit research and development laboratory. The company focuses on the design, development, and deployment of technological solutions for the security, space exploration, health care, and energy sectors.

Age	ncy / Department Ranking	FY 2020 Contracts
86	Department of Defense	\$464.4 million
31	Defense: Navy	\$414.4 million
346	Defense: Air Force	\$19.7 million
52	Defense: Defense Advanced Research Projects Agency	\$8.4 million
50	Defense: Missile Defense Agency	\$6.3 million
209	National Aeronautics and Space Administration	\$5.3 million
46	Defense: Defense Threat Reduction Agency	\$3.4 million

	BGOV200 Change
85	↓1
30	↓1
676	↑330
33	↓19
39	↓11
208	↓1
49	↑3

Category Ranking All Federal Contracts	
Weapons & Ammunition	#12
Equipment-Related Services	#25
Research & Development	#76
Electronic and Comm Equipment	#360
Professional Services	#803

Clark Enterprises Inc.

Headquarters: Bethesda, MD, United States

Type: Private

Total revenue: \$5.5 billion

Market cap: n/a

2020 federal contracts: \$468 million

Prior BGOV200 rank: 137

Clark Enterprises Inc. operates as a holding company. The company, through its subsidiaries, invests in real estate, private equity, venture capital, financial market, and construction companies. Clark Enterprises serves investors throughout the United States.

Age	ency / Department Ranking	FY 2020 Contracts
162	Department of Defense	\$242.7 million
52	Defense: Navy	\$225.7 million
4	Justice Department	\$203.7 million
196	Homeland Security Department	\$17.6 million
300	General Services Administration	\$3 million

Prior BGOV200 Rank Change		
84	↓78	
41	↓11	
336	↑332	
n/a	n/a	
147	↓153	

Category Rank All Federal Co	
Facilities and Construction	#33
Construction	

Peraton Inc.

Headquarters: Herndon, VA, United States

Type: Private

Total revenue: \$1 billion

Market cap: n/a

2020 federal contracts: \$464 million

Prior BGOV200 rank: 108

Peraton Corp. offers technology-focused services and solutions. The company provides complex software and technology services and solutions as well as end-to-end mission operations abilities. Peraton extends its services to various federal government agencies, including space, intelligence, defense, civil, and health care.

Age	ency / Department Ranking	FY 2020 Contracts
219	Department of Defense	\$189.2 million
20	National Aeronautics and Space Administration	\$155.9 million
111	Defense: Navy	\$94 million
72	Homeland Security Department	\$58.4 million
159	Defense: Air Force	\$48 million
30	Defense: Defense Information Systems Agency	\$29.8 million
33	Commerce Department	\$27.3 million
84	State Department	\$18.9 million
189	Justice Department	\$6.5 million
32	Defense: Defense Threat Reduction Agency	\$6.4 million
162	Transportation Department	\$6 million
142	Defense: Defense Health Agency	\$4.4 million

	GOV200 Change
127	↓92
18	↓ 2
80	↓31
79	↑ 7
128	↓31
7	↓23
n/a	n/a
58	↓ 26
70	↓119
26	↓ 6
193	↑31
135	↓ 7

Category Ranking All Federal Contracts			
Information Technology	#45		
Professional Services	#106		
Equipment-Related Services	#107		
Research & Development	#140		
Electronic and Comm Equipment	#378		

Chugach Alaska Corp.

Headquarters: Anchorage, AK, United States

Type: Private

Total revenue: \$758.4 million

Market cap: n/a

2020 federal contracts: \$461 million

Prior BGOV200 rank: 118

Chugach Alaska Corp. provides business services. The company offers base operations, facilities maintenance, general construction and construction management, information technology, telecommunications, and employment services.

Agency / Department Ranking		FY 2020 Contracts
106	Department of Defense	\$366.2 million
65	Defense: Navy	\$184.6 million
111	Defense: Army	\$124.9 million
7	Labor Department	\$58.7 million
147	Defense: Air Force	\$51.8 million
100	National Aeronautics and Space Administration	\$18.9 million
330	Homeland Security Department	\$9.7 million
126	Interior Department	\$5.7 million
58	Defense: Defense Threat Reduction Agency	\$2.5 million
41	Defense: Defense Human Resources Activity	\$1.6 million

	BGOV200 Change
80	↓26
52	↓13
90	↓21
8	↑1
78	↓69
116	↑16
340	↑10
94	↓32
28	↓30
n/a	n/a

Category Ranking All Federal Contracts			
Facilities and Construction	#53		
Research & Development	#111		
Security and Protection	#112		
Professional Services	#165		
Information Technology	#357		
Transportation and Logistics Services	#547		
Human Capital	#558		

Research Triangle Institute

Headquarters: Research Triangle Park, NC, United States

Type: Private

Total revenue: \$957.7 million

Market cap: n/a

2020 federal contracts: \$461 million

Prior BGOV200 rank: 125

Research Triangle Institute (RTI) operates as a nonprofit research organization. The company provides drug discovery and development, education and training research, survey and statistics research, and technical advice to government, pharmaceutical, and education sectors.

Age	ency / Department Ranking	FY 2020 Contracts
27	Health and Human Services Department	\$278.4 million
8	Agency for International Development	\$93.7 million
19	Education Department	\$48.4 million
17	Environmental Protection Agency	\$21.7 million
150	Commerce Department	\$5.4 million
12	National Science Foundation	\$5.3 million
460	National Aeronautics and Space Administration	\$1.4 million

	BGOV200 Change
18	↓ 9
6	↓ 2
19	No change
21	↑4
215	↑65
12	No change
584	↑124

Category Ranking All Federal Contracts	
Professional Services	#35
Human Capital	#67
Research & Development	#153
Information Technology	#901

Phillips 66

Headquarters: Houston, TX, United States

Type: Public

Total revenue: \$89.3 billion Market cap: \$47.8 billion

2020 federal contracts: \$459 million

Prior BGOV200 rank: 234

Phillips 66 is a downstream energy company. The company's operations include oil refining, marketing, and transportation. Phillips 66's operations also include chemical manufacturing and power generation.

Ag	ency / Department Ranking	FY 2020 Contracts
11	Defense: Defense Logistics Agency	\$459.3 million
88	Department of Defense	\$459.3 million

Prior BGOV200		
Rank	Change	
25	↑14	
137	↑49	

Category Ranking All Federal Contra	
Transportation and Logistics Services	#15

Siemens AG

Headquarters: Munich, Germany

Type: Public

Total revenue: \$97.9 billion Market cap: \$110.2 billion

2020 federal contracts: \$458 million

Prior BGOV200 rank: 124

Siemens AG is an engineering and manufacturing company. The company focuses on three major business sectors: industrial, energy, and health care. Siemens AG provides engineering solutions in automation and control, power, transportation, medical, information and communication, and lighting.

Agency / Department Ranking		FY 2020 Contracts	Prior E Rank	
200	Department of Defense	\$199.6 million	185	
15	Veterans Affairs Department	\$183.6 million	9	
130	Defense: Army	\$103.6 million	118	
101	Defense: Defense Logistics Agency	\$54.1 million	97	
127	Health and Human Services Department	\$48.6 million	174	
281	Defense: Air Force	\$25.4 million	246	
141	General Services Administration	\$6.7 million	152	
75	Defense: Defense Advanced Research Projects Agency	\$5.3 million	96	
172	Interior Department	\$4.1 million	80	
12	Smithsonian Institution	\$4 million	33	
162	Defense: Defense Health Agency	\$3.6 million	273	
300	Commerce Department	\$1.9 million	536	
396	National Aeronautics and Space Administration	\$1.8 million	369	

Prior	BGOV200
Rank	Change
185	↓15
9	↓ 6
118	↓12
97	↓ 4
174	↑47
246	↓35
152	↑11
96	↑21
80	↓92
33	↑21
273	↑111
536	↑236
369	↓27

Category Ranking All Federal Contrac	ts
Electronic Comm Services	#27
Industrial Products and Services	#35
Medical	#38
Electronic and Comm Equipment	#87
Security and Protection	#96
Facilities and Construction	#198
Professional Services	#227
Research & Development	#277
Equipment-Related Services	#304
Weapons & Ammunition	#334
Information Technology	#411
Sustainment Supplies and Equipment	#877

Raytheon Lockheed Martin Javelin JV

Headquarters: Tucson, AZ, United States

Type: Private
Total revenue: n/a
Market cap: n/a

2020 federal contracts: \$448 million

Prior BGOV200 rank: 206

Raytheon Lockheed Martin Javelin JV develops and manufactures defense technology. The company produces the Javelin weapon system, which serves as a single-user portable anti-tank weapon system. Raytheon Lockheed Martin Javelin JV offers features including guided munition and surveillance technology.

Age	ency / Department Ranking	FY 2020 Contracts
35	Defense: Army	\$448.4 million
90	Department of Defense	\$448.4 million

Prior BGOV200 Rank Change		Category R All Federal
41	↑6	Weapons & A
120	↑30	Research &

Category Ranking All Federal Contracts	
Weapons & Ammunition	#8
Research & Development	#93
Professional Services	#252

Weeks Marine Inc.

Headquarters: Cranford, NJ, United States

Type: Private
Total revenue: n/a
Market cap: n/a

2020 federal contracts: \$448 million

Prior BGOV200 rank: 264

Weeks Marine Inc. provides marine construction and dredging services.
The company offers stevedoring, marine transportation, towing, heavy lift and salvage, equipment charter, and equipment rental services. Weeks Marine serves customers in North America.

Age	ency / Department Ranking	FY 2020 Contracts
96	Department of Defense	\$416.9 million
64	Defense: Army	\$199.6 million
4	Defense: USACE - Civilian Programs	\$150 million
148	Defense: Navy	\$67.3 million
10	Interior Department	\$30.8 million

	Change
164	↑68
115	<u></u> †51
4	No change
2699	↑2,551
n/a	n/a

AeroVironment Inc.

Headquarters: Simi Valley, CA, United States

Type: Public

Total revenue: \$367.2 million Market cap: \$2.8 billion

2020 federal contracts: \$444 million

Prior BGOV200 rank: 446

AeroVironment Inc. designs, develops, and produces small unmanned aircraft and fast charge systems for electric industrial vehicle batteries. The company offers long-range tracking antenna, sensors, and missile systems. AeroVironment markets its products in the United States.

Age	ency / Department Ranking	FY 2020 Contracts
91	Department of Defense	\$442.4 million
53	Defense: Navy	\$220.7 million
96	Defense: Army	\$139.5 million
12	Defense: US Special Operations Command	\$73.6 million
90	Defense: Defense Advanced Research Projects Agency	\$4.4 million
405	Transportation Department	\$1.9 million

Prior BGOV200 Rank Change 273 ↑182 5959 ↑5,906 99 ↑3 442 ↑430 47 ↓43 982 ↑577

Category Ranking All Federal Contract	ts
Weapons & Ammunition	#16
Equipment-Related Services	#29
Aircraft, Ships, Subs and Land Combat Vehicles	#32
Sustainment Supplies and Equipment	#65
Research & Development	#90
Electronic and Comm Equipment	#214
Professional Services	#719
Information Technology	#734

Afognak Native Corp.

Headquarters: Kodiak, AK, United States

Type: Private
Total revenue: n/a
Market cap: n/a

2020 federal contracts: \$440 million

Prior BGOV200 rank: 147

Afognak Native Corp. is a program development company. The company provides construction, facilities maintenance, and professional services while meeting economic, social, and cultural obligations to its shareholders.

Age	ncy / Department Ranking	FY 2020 Contracts
169	Department of Defense	\$235.1 million
19	State Department	\$115.5 million
78	Defense: Air Force	\$106.4 million
113	Defense: Navy	\$90.8 million
10	Labor Department	\$36.7 million
488	Defense: Army	\$21.8 million
106	National Aeronautics and Space Administration	\$17 million
83	Energy Department	\$12 million
324	Homeland Security Department	\$9.8 million
252	Agriculture Department	\$7.8 million
136	Defense: Defense Information Systems Agency	\$3.9 million
33	Defense: Department of Defense Education Activity	\$3.4 million
488	Justice Department	\$2 million
64	Defense: Washington Headquarters Services	\$1.3 million
26	Defense: Defense Security Cooperation Agency	\$1 million

	BGOV200 Change
159	↓10
28	↑ 9
67	↓11
95	↓18
9	↓1
499	↑11
115	∱9
84	↑1
132	↓192
289	↑37
99	↓37
14	↓19
191	↓297
51	↓13
29	↑ 3

Category Ranking All Federal Contrac	ts
Security and Protection	#37
Miscellaneous Supplies and Equipment	#59
Facilities and Construction	#66
Travel and Lodging	#116
Transportation and Logistics Services	#128
Professional Services	#136
Industrial Products and Services	#198
Electronic Comm Services	#292
Information Technology	#297
Human Capital	#333
Clothing, Textiles and Subsistence	#766

APTIM Feder Services LLC

APTIM Federal

Headquarters: Schenectady, NY, United States

Type: Private Total revenue: n/a Market cap: n/a

2020 federal contracts: \$435 million

Prior BGOV200 rank: 200

The company's line of business includes providing facilities support management and consulting services.

Age	ency / Department Ranking	FY 2020 Contracts
84	Department of Defense	\$471.6 million
43	Defense: Navy	\$273.3 million
123	Defense: Army	\$114.2 million
350	Defense: Army	\$33.7 million
70	Defense: Defense Logistics Agency	\$79 million
11	Environmental Protection Agency	\$35.6 million

	BGOV200 Change
149	↑65
65	↑22
394	↑271
426	↑76
79	↑ 9
12	↑1

Category Ranking All Federal Contracts			
Aircraft, Ships, Subs and Land Combat Vehicles	#20		
Facilities and Construction	#47		
Weapons & Ammunition	#281		

Development Alternatives Inc.

Headquarters: Bethesda, MD, United States

Type: Private

Total revenue: \$568 million

Market cap: n/a

2020 federal contracts: \$432 million

Prior BGOV200 rank: 142

Development Alternatives Inc. (DAI) provides consulting services. The company offers crisis mitigation, democratic governance and public sector management, agriculture and private sector development, economic development consulting, and natural resources management.

Agency / Department Ranking		FY 2020 Contracts	Prior BGOV200 Rank Change		Category Ranking All Federal Contracts	
2	Agency for International Development	\$432.1 million	2	No change	Professional Services	#36
					Human Capital	#179
				Research & Development	#225	
					Facilities and Construction	#538

US Foods Holding Corp.

Headquarters: Rosemont, IL, United States

Type: Public

Total revenue: \$24.1 billion Market cap: \$9.1 billion

2020 federal contracts: \$429 million

Prior BGOV200 rank: 133

US Foods Holding Corp. operates as a holding company. The company, through its subsidiaries, provides catering services. US Foods Holding serves health care, hospitality, educational, government facilities, and other sectors in the United States.

Age	ency / Department Ranking	FY 2020 Contracts
145	Department of Defense	\$279.2 million
20	Defense: Defense Logistics Agency	\$250.6 million
24	Veterans Affairs Department	\$138.8 million
499	Defense: Army	\$21.2 million
371	Agriculture Department	\$4.5 million
3	Armed Forces Retirement Home	\$3.5 million
236	Defense: Defense Health Agency	\$2 million

	GOV200 Change
139	↓ 6
26	↑ 6
14	↓10
490	↓9
189	↓182
3	No change
101	↓135

Category Ranking All Federal Contract	ts
Clothing, Textiles and Subsistence	#1
Office Management	#268

Highmark Health

Headquarters: Pittsburgh, PA, United States

Type: Private

Total revenue: \$18.2 billion

Market cap: n/a

2020 federal contracts: \$429 million

Prior BGOV200 rank: 149

Highmark Health provides health care services. The company offers health insurance, health care delivery, retail eyewear, dental services, and eye care services. Highmark Health serves clients in the State of Pennsylvania.

Age	ency / Department Ranking	FY 2020 Contracts
5	Defense: Defense Health Agency	\$429.1 million
93	Department of Defense	\$429.1 million

_	BGOV200 Change
6	↑1
89	↓ 4

Category Ranking All Federal Contr	
Medical	#28

Abbott Laboratories

Headquarters: Abbott Park, IL, United States

Type: Public

Total revenue: \$34.6 billion Market cap: \$206.8 billion

2020 federal contracts: \$423 million

Prior BGOV200 rank: 503

Abbott Laboratories discovers, develops, manufactures, and sells a broad and diversified line of health care products and services. The company's products include pharmaceuticals, nutritional, diagnostics, and vascular products. Abbott markets its products worldwide through affiliates and distributors.

Age	ency / Department Ranking	FY 2020 Contracts
42	Health and Human Services Department	\$207 million
30	Veterans Affairs Department	\$118.1 million
398	Department of Defense	\$93.7 million
84	Defense: Defense Logistics Agency	\$67 million

	BGOV200 Change
883	↑841
55	↑25
819	↑421
495	↑411

Category Ranking All Federal Contrac	ts
Industrial Products and Services	#6
Medical	#69
Research &	#429

Walsh Federal LLC

Headquarters: Chicago, IL, United States

Type: Private
Total revenue: n/a
Market cap: n/a

2020 federal contracts: \$420 million

Prior BGOV200 rank: 493

Walsh Federal LLC was founded in 2012. The company's line of business includes providing residential construction services.

Age	ency / Department Ranking	FY 2020 Contracts
95	Department of Defense	\$419.6 million
36	Defense: Navy	\$356.8 million
203	Defense: Army	\$61.9 million

7	BGOV200 Change
311	↑216
187	↑151
169	↓34

Category Ranki All Federal Cont	
Facilities and Construction	#37

Archer West Federal JV

Archer Western

Headquarters: Chicago, IL, United States

Type: Private Total revenue: n/a Market cap: n/a

2020 federal contracts: \$415 million

Prior BGOV200 rank: 1,134

Archer Western Federal JV was founded in 2012. The company's line of business includes the construction of nonresidential buildings.

Age	ency / Department Ranking	FY 2020 Contracts
97	Department of Defense	\$415.5 million
33	Defense: Navy	\$372.9 million
293	Defense: Army	\$41.2 million
424	Defense: USACE - Civilian Programs	\$1.4 million

	BGOV200 Change
681	↑584
221	↑188
3090	↑2,797
210	∣214

Category Rank All Federal Con	
Facilities and Construction	#38

Clairvest Group Inc.

Headquarters: Toronto, ON, Canada

Type: Public

Total revenue: \$97.2 million Market cap: \$762.4 million

2020 federal contracts: \$405 million

Prior BGOV200 rank: 1,409

Clairvest Group Inc. is a merchant bank that invests in both established and emerging companies. The company contributes financing and strategic support to accelerate the growth and development of its entrepreneur partners.

Age	ency / Department Ranking	FY 2020 Contracts
98	Department of Defense	\$404.2 million
49	Defense: Army	\$266.2 million
75	Defense: Air Force	\$108.9 million
397	Defense: Navy	\$23.1 million
7	Defense: Defense Security Cooperation Agency	\$5.8 million

	GOV200 Change
858	↑760
12349	12,300
331	↑256
475	↑78
n/a	n/a

Category Ranking All Federal Contract	ts
Professional Services	#45
Transportation and Logistics Services	#96
Aircraft, Ships, Subs and Land Combat Vehicles	#98
Human Capital	#264
Research & Development	#379

Consortium Management Group Inc.

Headquarters: Washington, DC, United States

Type: Private
Total revenue: n/a
Market cap: n/a

2020 federal contracts: \$402 million

Prior BGOV200 rank: 92

Consortium Management Group, Inc. was founded in 2014. The company's line of business includes providing management services on a contract and fee basis.

Age	ency / Department Ranking	FY 2020 Contracts
99	Department of Defense	\$402.4 million
58	Defense: Army	\$228.5 million
122	Defense: Navy	\$83.3 million
102	Defense: Air Force	\$75.7 million
11	Defense: Defense Security Cooperation Agency	\$2.4 million
5	Defense: Defense Contract Audit Agency	\$1.7 million

	BGOV200 Change
53	↓46
26	↓32
280	↑158
140	↑38
14	↑3
n/a	n/a

Category Ranking All Federal Contracts		
Research & Development	#28	
Electronic and Comm Equipment	#45	
Human Capital	#87	
Sustainment Supplies and Equipment	#196	
Professional Services	#385	
Information Technology	#568	

Minburn Technology Group LLC

Headquarters: Great Falls, VA, United States

Type: Private
Total revenue: n/a
Market cap: n/a

2020 federal contracts: \$399 million

Prior BGOV200 rank: 245

Minburn Technology Group was founded in 2011. The company's line of business includes the wholesale distribution of computers, computer peripheral equipment, and computer software.

Age	ency / Department Ranking	FY 2020 Contracts	Prio Rar
26	Veterans Affairs Department	\$130.2 million	33
387	Department of Defense	\$99.1 million	438
13	Justice Department	\$95.3 million	1922
13	Defense: US Special Operations Command	\$64.8 million	14
212	Defense: Defense Logistics Agency	\$20.5 million	n/a
8	Small Business Administration	\$18.1 million	5
15	Housing and Urban Development Department	\$13.1 million	22
11	Securities and Exchange Commission	\$11.3 million	38
93	Treasury Department	\$7.5 million	62
54	Education Department	\$5.4 million	61
3	White House/Executive Office of the President	\$4.8 million	6
229	National Aeronautics and Space Administration	\$4.6 million	77
151	Defense: Defense Health Agency	\$4.1 million	62
43	Defense: Defense Threat Reduction Agency	\$3.6 million	43
1	Equal Employment Opportunity Commission	\$3.1 million	4
7	Peace Corps	\$2.8 million	5
24	Consumer Financial Protection Bureau	\$1.9 million	22

Prior BGOV200		
Rank	Change	
33	↑ 7	
438	↑51	
1922	↑1,909	
14	↑1	
n/a	n/a	
5	↓ 3	
22	↑7	
38	↑27	
62	↓31	
61	↑7	
6	↑3	
77	↓152	
62	↓89	
43	No change	
4	↑3	
5	↓ 2	
22	↓2	

Category Ranking All Federal Contracts		
Information Technology	#34	
Medical	#276	
Office Management	#459	
Security and Protection	#502	

Gilbane Inc.

Headquarters: Providence, RI, United States

Type: Private
Total revenue: n/a
Market cap: n/a

2020 federal contracts: \$397 million

Prior BGOV200 rank: 365

Gilbane Inc. develops real estate and offers construction services. The company serves customers in the health care, education, government, sports, convention, recreation, life sciences, transportation, and criminal justice sectors.

Age	ency / Department Ranking	FY 2020 Contracts
109	Department of Defense	\$360.3 million
40	Defense: Air Force	\$215.3 million
122	Defense: Army	\$116.9 million
113	Homeland Security Department	\$34 million
208	Defense: Defense Logistics Agency	\$20.9 million
343	National Aeronautics and Space Administration	\$2.3 million
18	Defense: National Geospatial-Intelligence Agency	\$2.1 million

	BGOV200 Change
299	↑190
229	↑189
263	↑141
100	↓13
6849	↑6,641
358	↑15
n/a	n/a

Category Ranking All Federal Contracts	
Facilities and Construction	#39

Management & Training Corp.

Headquarters: Centerville, UT, United States

Type: Private

Total revenue: \$753.7 million

Market cap: n/a

2020 federal contracts: \$393 million

Prior BGOV200 rank: 227

Management & Training Corp. provides academic, vocational, career and technical training, social skills training, and medical services to government agencies and the public. The company also provides rehabilitative educational opportunities at privatized correctional facilities, operates job corps centers, and runs workforce development programs.

Age	ency / Department Ranking	FY 2020 Contracts
1	Labor Department	\$288.6 million
19	Justice Department	\$67.1 million
101	Homeland Security Department	\$37.5 million

Rank Change		
1	No change	
38	↑19	
327	↑226	

Category Ranking All Federal Contracts	
Security and Protection	#32
Human Capital	#44
Facilities and Construction	#55
Professional Services	#198

Caddell Construction Co. Inc.

Headquarters: Montgomery, AL, United States

Type: Private

Total revenue: \$382.4 million

Market cap: n/a

2020 federal contracts: \$392 million

Prior BGOV200 rank: 132

Caddell Construction Company, Inc. provides general contracting and construction services. The company offers diplomatic facilities, judicial complexes, hotels, prisons, military barracks, hospitals, airports, and manufacturing plants.

Age	ency / Department Ranking	FY 2020 Contracts
14	Homeland Security Department	\$275.5 million
29	State Department	\$67.9 million
272	Defense: Army	\$44.5 million
210	Defense: USACE - Civilian Programs	\$4.1 million

Prior BGOV200 Rank Change		
n/a	n/a	
7	↓22	
59	↓213	
228	↑18	

Category Ranking All Federal Contracts	
Facilities and Construction	#40

Abt Associates Inc.

Headquarters: Cambridge, MA, United States

Type: Private

Total revenue: \$562 million

Market cap: n/a

2020 federal contracts: \$391 million

Prior BGOV200 rank: 184

Abt Associates Inc. provides research, consulting, and technical assistance for social policy, clinical trials and registries issues, economic and health policy, and international development.

Age	ency / Department Ranking	FY 2020 Contracts		BGOV200 Change
4	Agency for International Development	\$276.4 million	4	No change
88	Health and Human Services Department	\$78.4 million	73	↓15
41	Education Department	\$9.2 million	50	↑ 9
41	Environmental Protection Agency	\$6.3 million	33	↓ 8
40	Housing and Urban Development Department	\$5.1 million	90	↑50
62	Social Security Administration	\$5 million	78	↑16
26	Consumer Financial Protection Bureau	\$1.8 million	38	↑12
398	Defense: USACE - Civilian Programs	\$1.6 million	188	↓210
168	Labor Department	\$1.3 million	249	↑81
396	Commerce Department	\$1.2 million	313	↓83

Category Ranking All Federal Contracts		
Professional Services	#40	
Research & Development	#186	

Vyaire Holding Co.

Headquarters: Lake Forest, IL, United States

Type: Private
Total revenue: n/a
Market cap: n/a

2020 federal contracts: \$391 million

Prior BGOV200 rank: 37,016

Vyaire Holding Company provides medical device services. The company offers respiratory care and anesthesia delivery devices for diagnostics, ventilation, and patient monitoring markets. Vyaire Holding serves customers in the United States.

Age	ency / Department Ranking	FY 2020 Contracts
22	Health and Human Services Department	\$382.8 million
379	Veterans Affairs Department	\$8.2 million

Prior BGOV200 Rank Change		Category All Federa
4114	↑4,092	Medical
8035	↑7,656	

Smartronix Inc.

Headquarters: Hollywood, MD, United States

Type: Private
Total revenue: n/a
Market cap: n/a

2020 federal contracts: \$387 million

Prior BGOV200 rank: 114

Smartronix, Inc. provides software solutions. The company develops, designs, and implements software for its clients, as well as offering messaging and collaboration, server and application virtualization, enterprise content management, data warehouse development, and service-oriented architecture design. Smartronix serves military, government, and other sectors.

Age	ency / Department Ranking	FY 2020 Contracts	Prior I Rank	
128	Department of Defense	\$304.9 million	71	↓57
85	Defense: Army	\$159.9 million	40	↓45
92	Defense: Navy	\$120 million	115	↑23
111	Veterans Affairs Department	\$29.1 million	101	↓10
341	Defense: Air Force	\$19.8 million	494	↑15
22	Interior Department	\$19.8 million	72	↑50
112	Justice Department	\$13 million	163	<u>↑</u> 51
3	Consumer Financial Protection Bureau	\$8.3 million	1	↓2
1	Council of the Inspectors General	\$5.8 million	n/a	n/a
12	Defense: US Transportation Command	\$5.2 million	n/a	n/a
5	Commodity Futures Trading Commission	\$3 million	8	↑ 3
340	Transportation Department	\$2.4 million	n/a	n/a

	GOV200 Change
71	↓57
40	↓45
115	↑23
101	↓10
494	↑153
72	↑50
163	<u>↑</u> 51
1	↓ 2
n/a	n/a
n/a	n/a
8	↑3
n/a	n/a

Category Ranking All Federal Contract	ts
Information Technology	#63
Professional Services	#73

DCS Corp.

Headquarters: Alexandria, VA, United States

Type: Private

Total revenue: \$149.2 million

Market cap: n/a

2020 federal contracts: \$387 million

Prior BGOV200 rank: 176

DCS Corporation offers advanced technology and management solutions. The company provides cybersecurity, systems development, and consulting services in advanced technology areas such as networks, signal deconfliction, and artificial intelligence. DCS serves military, coast guard, and homeland security throughout the United States.

Age	ency / Department Ranking	FY 2020 Contracts
102	Department of Defense	\$386.6 million
70	Defense: Army	\$179.7 million
68	Defense: Air Force	\$122.2 million
123	Defense: Navy	\$83.2 million

Prior BGOV200 Rank Change	
106	↑4
68	↓ 2
80	↑12
128	↑ 5

Category Ranking All Federal Contracts	
Equipment-Related Services	#48
Research & Development	#54
Professional Services	#83

Corrections Corp. of America

Headquarters: Nashville, TN, United States

Type: Public

Total revenue: \$1.8 billion Market cap: \$1.9 billion

2020 federal contracts: \$386 million

Prior BGOV200 rank: 113

Corrections Corporation of America provides corrections services to governmental agencies. The company owns correctional facilities in the U.S. and the UK. Services include design, construction, ownership, renovation, and management of new or existing jails and prisons, as well as long-distance inmate transportation services.

Agency / Department Ranking		FY 2020 Contracts
2	Justice Department	\$266.2 million
35	Homeland Security Department	\$119.3 million

Prior BGOV200 Rank Change	
1	↓1
26	↓ 9

Category Ranking All Federal Contrac	ts
Security and Protection	#12
Professional Services	#72
Research & Development	#209

Columbia Helicopters Inc.

Headquarters: Aurora, OR, United States

Type: Private
Total revenue: n/a
Market cap: n/a

2020 federal contracts: \$384 million

Prior BGOV200 rank: 223

Columbia Helicopters, Inc. provides commercial heavy-lift helicopter operations. The company offers commercial and military maintenance services, as well as flight operations services. Columbia Helicopters operates worldwide.

Agency / Department Ranking		FY 2020 Contracts
39	Defense: Army	\$360.5 million
108	Department of Defense	\$360.5 million
97	Agriculture Department	\$23.4 million

Prior BGOV200 Rank Change		
47	↑8	
141	↑33	
73	↓24	

Category Ranking All Federal Contracts	
Travel and Lodging	#2
Sustainment Supplies and Equipment	#107
Facilities and	#544

Manson Construction Co.

Headquarters: Seattle, WA, United States

Type: Private
Total revenue: n/a
Market cap: n/a

2020 federal contracts: \$378 million

Prior BGOV200 rank: 242

Manson Construction Co. is a shipbuilding and engineering company. The company builds small to medium-size ships including ferries as well as ferry landings, small bridges, and foundations.

Age	ency / Department Ranking	FY 2020 Contracts
103	Department of Defense	\$377.6 million
3	Defense: USACE - Civilian Programs	\$215 million
90	Defense: Navy	\$128.4 million
346	Defense: Army	\$34.2 million

	Change
147	↑44
3	No change
213	↑123
213	↓133

Category Rank All Federal Cor	
Facilities and Construction	#42

Martin's Point Health Care Inc.

Headquarters: Portland, ME, United States

Type: Private

Total revenue: \$571.8 million

Market cap: n/a

2020 federal contracts: \$375 million

Prior BGOV200 rank: 162

Martin's Point Health Care Inc. operates as a health care organization. The company's services include family practice, internal medicine, health plans, and health care centers.

Agency / Department Ranking	FY 2020 Contracts
104 Department of Defense	\$375.1 million
7 Defense: Defense Health Agency	\$348.9 million

	r BGOV200 k Change	Category All Fede
97	↓ 7	Medical
7	No change	

Category Ranking
All Federal Contracts

Medical #30

Palantir Technologies Inc.

Headquarters: Denver, CO, United States

Type: Public

Total revenue: \$1 billion Market cap: \$46.8 billion

2020 federal contracts: \$375 million

Prior BGOV200 rank: 348

Palantir Technologies Inc. develops software to analyze information. The company offers solutions support with many kinds of data including structured, unstructured, relational, temporal, and geospatial. Palantir Technologies serves customers worldwide.

Agency / Department Ranking		FY 2020 Contracts
160	Department of Defense	\$249.1 million
117	Defense: Army	\$122.2 million
14	Defense: US Special Operations Command	\$59.6 million
112	Health and Human Services Department	\$56.9 million
117	Homeland Security Department	\$32.8 million
36	Treasury Department	\$20.3 million
15	Securities and Exchange Commission	\$6.7 million
200	Justice Department	\$6.1 million

_	BGOV200 Change
366	↑206
339	↑222
15	↑1
484	↑372
127	↑10
31	↓ 5
11	↓ 4
84	↓116

Category Ranking All Federal Contract	ts
Research & Development	#49
Information Technology	#50

Cisco Systems Inc.

Headquarters: San Jose, CA, United States

Type: Public

Total revenue: \$49.3 billion Market cap: \$204.1 billion

2020 federal contracts: \$373 million

Prior BGOV200 rank: 195

Cisco Systems, Inc. provides information technology and networking services. The company offers enterprise network security, software development, data collaboration, cloud computing, and other related services. Cisco Systems serves customers in the United States.

Age	ncy / Department Ranking	FY 2020 Contracts
105	Department of Defense	\$373.1 million
121	Defense: Army	\$117.8 million
86	Defense: Air Force	\$90.5 million
134	Defense: Navy	\$76.4 million
14	Defense: Defense Information Systems Agency	\$67.9 million
333	Defense: Defense Logistics Agency	\$11.7 million
66	Defense: Defense Threat Reduction Agency	\$2.1 million
37	Defense: Defense Finance and Accounting Service	\$2.1 million
25	Defense: Defense Media Activity	\$1.2 million

	BGOV200 Change
114	↑ 9
92	↓29
111	↑25
150	↑16
15	↑1
344	↑11
61	↓ 5
65	↑28
22	↓ 3

Category Ranking All Federal Contract	ts
Information Technology	#35

Michael Baker International LLC

Headquarters: Pittsburgh, PA, United States

Type: Private
Total revenue: n/a
Market cap: n/a

2020 federal contracts: \$373 million

Prior BGOV200 rank: 216

Michael Baker International, LLC provides engineering, planning, and consulting services. The company offers services in global construction, base operations, security management, systems integration, and intelligence solutions. Michael Baker International serves customers in the United States.

Age	ency / Department Ranking	FY 2020 Contracts
114	Department of Defense	\$341.7 million
28	Defense: Air Force	\$325.2 million
142	Homeland Security Department	\$27.5 million
264	Transportation Department	\$3.4 million

Prior BGOV200 Rank Change			
142	↑28		
34	↑ 6		
123	↓19		
302	↑38		

Category Ranking All Federal Contracts		
Professional Services	#43	
Facilities and Construction	#449	
Human Capital	#468	

Danaher Corp.

Headquarters: Washington, DC, United States

Type: Public

Total revenue: \$18.3 billion Market cap: \$68.7 billion

2020 federal contracts: \$371 million

Prior BGOV200 rank: 276

Danaher Corp. designs, manufactures, and markets professional, medical, industrial, and commercial products and services, in the sectors of test and measurement, environmental, life sciences, dental, and industrial technologies.

Age	ency / Department Ranking	FY 2020 Contracts
254	Department of Defense	\$162.1 million
29	Veterans Affairs Department	\$123.8 million
157	Defense: Army	\$80.5 million
103	Health and Human Services Department	\$62.9 million
288	Defense: Navy	\$34.8 million
255	Defense: Air Force	\$28.5 million
284	Defense: Defense Logistics Agency	\$14.5 million
55	Interior Department	\$9.7 million
173	Commerce Department	\$4.6 million
257	Defense: Defense Health Agency	\$1.8 million
442	National Aeronautics and Space Administration	\$1.5 million
141	Environmental Protection Agency	\$1.4 million

Rank	BGOV200 Change
444	↑190
41	↑12
458	↑301
89	↓14
378	↑90
533	↑278
268	↓16
75	↑20
153	↓20
233	↓24
903	↑461
199	↑58

Category Ranking All Federal Contract	ts
Industrial Products and Services	#14
Weapons & Ammunition	#34
Medical	#63
Sustainment Supplies and Equipment	#153
Office Management	#595
Electronic Comm Services	#625
Research & Development	#671
Electronic and Comm Equipment	#816
Equipment-Related Services	#911
Miscellaneous Supplies and Equipment	#922

Global Medical Response Inc.

Headquarters: Greenwood Village, CO, United States

Type: Private
Total revenue: n/a
Market cap: n/a

2020 federal contracts: \$368 million

Prior BGOV200 rank: 576

Global Medical Response, Inc. operates as a medical transportation company. The company offers medical care for emergency and relocation services. Global Medical Response serves patients worldwide.

Age	ency / Department Ranking	FY 2020 Contracts
8	Homeland Security Department	\$355.7 million
358	Veterans Affairs Department	\$8.7 million

_	BGOV200 Change
35	↑27
314	↓44

Category Ranking All Federal Contracts	
Medical	#32
Travel and Lodging	#42

Ball Corp.

Headquarters: Broomfield, CO, United States

Type: Public

Total revenue: \$11.6 billion Market cap: \$22.4 billion

2020 federal contracts: \$366 million

Prior BGOV200 rank: 185

Ball Corporation provides metal packaging for beverages, foods, and household products. The company also supplies aerospace and other technologies and services to commercial and governmental customers. Ball serves customers worldwide.

Age	ency / Department Ranking	FY 2020 Contracts
173	Department of Defense	\$233.2 million
39	Defense: Air Force	\$220 million
29	National Aeronautics and Space Administration	\$102.4 million
30	Commerce Department	\$30.3 million

Prior BGOV200 Rank Change		
176	↑ 3	
47	↑8	
27	↓ 2	
190	160	

Category Ranking All Federal Contract	ts
Research & Development	#32
Aircraft, Ships, Subs and Land Combat Vehicles	#36
Sustainment Supplies and Equipment	#36
Electronic and Comm Equipment	#134
Equipment-Related Services	#596
Information Technology	#649

Anham FZCO

Headquarters: Dubai, United Arab Emirates

Type: Private Total revenue: n/a Market cap: n/a

2020 federal contracts: \$362 million

Prior BGOV200 rank: 130

Anham FZCO provides special trade contracting services such as project management, logistics, supply chain solutions, warehousing, fleet and asset management and maintenance, and facilities and life support.

Agency	r / Department Ranking	FY 2020 Contracts
12 De	fense: Defense Logistics Agency	\$362 million
107 De	partment of Defense	\$362 million

Prior BGOV200 Rank Change					
9	↓ 3				
77	↓30				

Category Ranking All Federal Contrac	ts
Clothing, Textiles and Subsistence	#2
Office Management	#127

New Tech Solutions Inc.

Headquarters: Fremont, CA, United States

Type: Private
Total revenue: n/a
Market cap: n/a

2020 federal contracts: \$361 million

Prior BGOV200 rank: 231

New Tech Solutions, Inc. provides computer services. The company offers performance tuning, network management, network security, and systems deployment services, as well as providing products such as rack mount servers, graphics and visualization systems, and blade servers. New Tech Solutions serves customers throughout the United States and Japan.

Age	ncy / Department Ranking	FY 2020 Contracts	_	BGOV200 Change
266	Department of Defense	\$153.1 million	327	↑61
37	Agriculture Department	\$51 million	203	↑166
41	State Department	\$49.7 million	34	↓ 7
220	Defense: Navy	\$48.7 million	158	↓62
164	Defense: Air Force	\$47.4 million	578	↑414
164	Health and Human Services Department	\$35 million	93	↓71
76	Justice Department	\$21.4 million	71	↓ 5
52	Defense: Defense Information Systems Agency	\$16.6 million	70	↑18
53	Defense: Defense Health Agency	\$16.5 million	49	↓ 4
52	Treasury Department	\$15.9 million	39	↓13
480	Homeland Security Department	\$6.2 million	411	↓69
84	Defense: US Special Operations Command	\$4.6 million	129	↑45
246	National Aeronautics and Space Administration	\$4.1 million	222	↓24
214	Commerce Department	\$3.3 million	191	↓23
311	Interior Department	\$2.4 million	290	↓21
6	Defense: Office of Inspector General	\$2 million	5	↓1
5	National Labor Relations Board	\$2 million	14	↑9
145	Labor Department	\$1.9 million	140	↓ 5
44	Defense: Defense Finance and Accounting Service	\$1.6 million	89	↑45
497	Transportation Department	\$1.4 million	448	↓49
27	National Archives and Records Administration	\$1.4 million	45	↑18
58	Small Business Administration	\$1.2 million	40	↓18
12	Legislative Branch	\$1.2 million	18	↑6
68	Securities and Exchange Commission	\$1.2 million	69	↑1

Category Ranking All Federal Contracts				
Information Technology	#38			
Electronic and Comm Equipment	#118			
Office Management	#200			
Miscellaneous Supplies and Equipment	#289			
Industrial Products and Services	#462			
Electronic Comm Services	#479			
Security and Protection	#509			

Phlow Corp.

Headquarters: Richmond, VA, United States

Type: Private
Total revenue: n/a
Market cap: n/a

2020 federal contracts: \$360 million

Prior BGOV200 rank:

Phlow Corp. was founded in 2020. The company's line of business includes the manufacturing, fabricating, and processing of drugs in pharmaceutical preparations for human and veterinary use.

Agency / Department Ranking		FY 2020 Contracts	7	BGOV200 Change	Category Ranki All Federal Cont		
24	Health and Human Services Department	\$360.3 million n/a	and Human Services Department \$360.3 million n/a	n/a n/a	ı/a n/a	Research & Development	#26
					Medical	#451	

200 Owens & Minor Inc.

Headquarters: Mechanicsville, VA, United States

Type: Public

Total revenue: \$9.3 billion Market cap: \$991.6 million

2020 federal contracts: \$359 million

Prior BGOV200 rank: 219

Owens & Minor, Inc. distributes medical and surgical supplies throughout the United States. The company's customers include hospitals, integrated health care systems, and group purchasing organizations. Owens & Minor also provides services in supply chain management, logistics, and technology.

Age	ency / Department Ranking	FY 2020 Contracts
152	Department of Defense	\$260.4 million
18	Defense: Defense Logistics Agency	\$260.3 million
76	Health and Human Services Department	\$92.6 million

Prior BGOV200 Rank Change		Category Ranking All Federal Contracts		
132	↓ 20	Medical	#31	
24	↑ 6			
4301	↑4,225			



About us.

Whether your focus is on sales, strategy, or business development, Bloomberg Government delivers the best-in-class information, tools, and analytics federal contractors need to maximize opportunities and grow business.

See it in action.

www.about.bgov.com

Follow us: 🄰 🛅 🔘 🧗







