
#### About Bloomberg Government

Bloomberg Government is a premium, subscription-based service that provides comprehensive information and analytics for professionals who interact with - or are affected by - the government. Delivering news, analytics, and data-driven decision tools, Bloomberg Government's digital workspace gives an intelligent edge to government affairs and contracting professionals.

For more information about Bloomberg Government, visit about.bgov.com/info.

### **Bloomberg Government**

© 2023 Bloomberg Industry Group, Inc. 0523 797250




# 2022



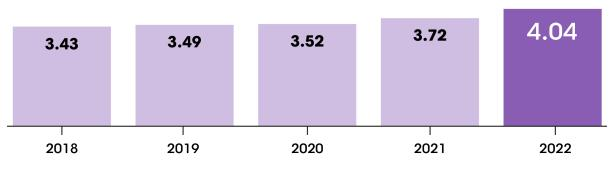
# **Top-Performing Lobbying Firms**

Bloomberg Government



## Lobbying Spending Reaches New Record in 2022

Reported federal lobbying spending (in USD billions)



Source: Bloomberg Government analysis Note: Amounts have been rounded

Lobbying spending in Washington reached a new high of \$4 billion in 2022, continuing a multiyear streak driven by a law aimed at climate change and inflation, plus measures steering tax money into highways and semiconductor manufacturing.

That extended a trend. Advocacy spending has been steadily climbing since the election year of 2016, when years of decline sent spending to a low point of \$3.13 billion.



## **Contents**

1 Executive Summar	y
--------------------	---

- High Performing Lobbying Firms of 2022 6 ..... (ranked in descending order)
- 17 ..... 2022 Lobbying Report: Behind the Data
- Firms With Perfect Short-Term 18 ..... **Client Rentention**
- 20 ..... Firms With Perfect Three-Year **Client Rentention**
- 21 ..... Alphabetical Lookup

Bloomberg Government analyzed Lobbying Disclosure Act reports from all 2,105 registered lobbying firms that filed with the Senate during 2022. This report focuses on 363 firms that reported \$1 million or more in revenue and lobbying activity in each quarter of the year.



## **Year-Over-Year Growth**

Lobbying firms of all sizes reported revenue gains in 2022, with No. 1 Brownstein Hyatt Farber Schreck growing its business by more than \$4 million.

The biggest lobbying shops continued to be Brownstein, Akin Gump Strauss Hauer & Feld, and Holland & Knight.

Rounding out the top 10: BGR Government Affairs, Invariant, Cornerstone Government Affairs, Thorn Run Partners, Capitol Counsel, Squire Patton Boggs US, and Forbes Tate.



Nadeam A. Elshami

Spent 25 years on Capitol Hill, including as chief of staff to former

Speaker Nancy Pelosi (D-Calif.). Coleads the firm's lobbying practice, which represents such clients as Apollo

Global Management and FedEx Corp.

Services

• Financial • Cannabis

## **Brownstein**

Brownstein Hyatt Farber Schreck LLP

## Revenue in USD Millions 60.8 56.6 2022

2021 Source: Bloomberg Government analysis



Firm Specialties:

Health

Care


Akin Akin Gump Strauss Hauer & Feld LLP

#### **Hunter Bates**

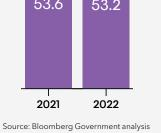
A former top aide to Senate Minority Leader Mitch McConnell (R-Ky.). Co-leader of the lobbying practice. The firm's biggest clients include the Gila River Indian Community and the Partnership to Address Global Emissions.

#### Firm Specialties:

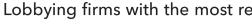
• Energy • Environmental • Trade Issues

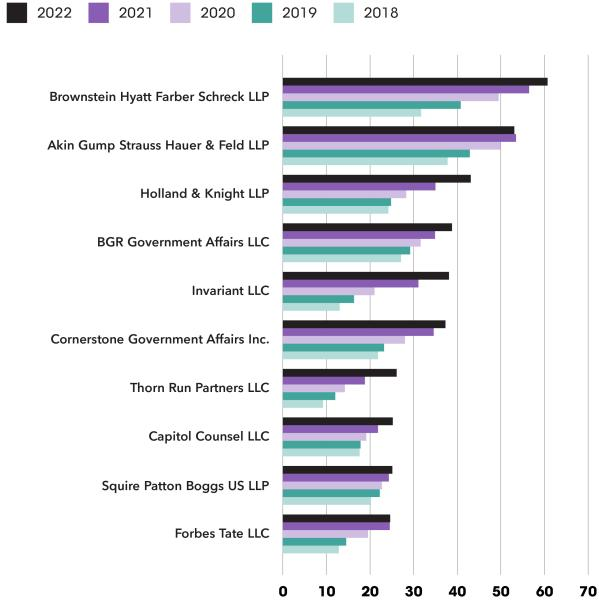


Revenue in USD Millions









Source: Bloomberg Government analysis Note: Amounts have been rounded




#### Lobbying firms with the most revenue, 2018 through 2022 (in USD millions)

## **Firms With Largest Increase in Revenue**

Year-over-year change in revenue (USD millions)

2021 revenue

2022 revenue % percent change in revenue



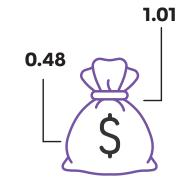
331%

Manatt Phelps & Phillips LLP




172%

Ice Miller LLP



110% Alb Solutions


2.3



2.88

93% **Pioneer Public Affairs** 

Source: Bloomberg Government analysis Note: Amounts have been rounded



87% VantageKnight Inc.



The BGOV analysis found that 82 of the 363 firms with \$1 million or more in revenue also achieved high scores on other metrics.

These standout firms retained 80% or more of their clients from 2021 and 60% or more of their clients over three years. They also posted figures showing revenueper-lobbyist of \$550,000 or more.

BGR Government Affairs hit all of those metrics and was one of the top-grossing lobbying shops of the year. Todd Strategy LLC made the list of standout firms for the sixth consecutive year. Bracewell LLP also is on the list for a sixth time.

On the list for the first time: 23 firms. The lobbying shops that met the standards for the "standout" designation are identified in the chart on the following 11 pages.



Holland

& Knight

 $\mathbb{X}$ 

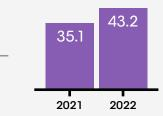
Holland & Knight LLP

#### **Beth Viola**

Leads some of the firm's fastest growing areas in energy and natural resources. She worked on Capitol Hill and in the Clinton administration where her roles included serving as an adviser to then-Vice President Al Gore onenvironmental policy.

- Health Care
- Finicial Services


Revenue in USD Millions



Source: Bloomberg Government analysis

**Bloomberg Government** 

#### **Standout Lobbying** Firm 2022



## **High-Performing Lobbying Firms of 2022**

## Lobbying firms that reported \$1 million or more in revenue in 2022, in descending order.

Check marks indicate those meeting all metrics described on Page 5.

Standout	Lobbying firm name	2022 Revenue
	Brownstein Hyatt Farber Schreck LLP	\$60.8M
	Akin Gump Strauss Hauer & Feld LLP	\$53.2M
	Holland & Knight LLP	\$43.2M
$\checkmark$	BGR Government Affairs LLC	\$38.9M
	Invariant LLC	\$38.2M
$\checkmark$	Cornerstone Government Affairs Inc.	\$37.4M
$\checkmark$	Thorn Run Partners LLC	\$26.2M
$\checkmark$	Capitol Counsel LLC	\$25.3M
	Squire Patton Boggs US LLP	\$25.2M
	Forbes Tate LLC	\$24.7M
$\checkmark$	Tiber Creek Group Inc.	\$24.7M
$\checkmark$	Mehlman Consulting Inc.	\$23.8M
$\checkmark$	Crossroads Strategies LLC	\$23.7M
	K&L Gates LLP	\$21.7M
	Cassidy & Associates Inc.	\$21.5M
$\checkmark$	Van Scoyoc Associates Inc.	\$20.0M
$\checkmark$	Elmendorf Strategies LLC	\$19.5M
	Alpine Group Inc.	\$18.1M
	Ballard Partners Inc.	\$18.OM
$\checkmark$	Tarplin Downs & Young LLC	\$15.2M
$\checkmark$	Williams & Jensen PLLC	\$15.1M
	Capitol Tax Partners LLP	\$14.6M
	Covington & Burling LLP	\$13.9M
$\checkmark$	Monument Advocacy	\$13.6M
	Fierce Government Relations LLC	\$12.7M
	DLA Piper LLP US	\$12.4M
$\checkmark$	Ogilvy Government Relations	\$12.4M
	Baker Donelson Bearman Caldwell & Berkowitz PC	\$12.3M
	S-3 Group LLC	\$12.3M

#### 2022 Top-Performing Lobbying Firms

Standout	Lobbying firm name	2022 Revenue
	Kountoupes Denham Carr & Reid LLC	\$11.6M
	ACG Advocacy LLC	\$11.4M
	Arnold & Porter Kaye Scholer LLP	\$11.4M
	Venable LLP	\$11.3M
	Hogan Lovells US LLP	\$11.2M
$\checkmark$	Strategic Marketing Innovations Inc.	\$10.8M
	FGS Global US LLC	\$10.5M
	Venn Strategies LLC	\$10.4M
	Vogel Group	\$10.0M
	Harbinger Strategies LLC	\$10.0M
$\checkmark$	Cypress Advocacy LLC	\$9.9M
	Alston & Bird LLP	\$9.8M
$\checkmark$	TheGROUP DC LLC	\$9.4M
$\checkmark$	Bracewell LLP	\$9.1M
	Miller Strategies LLC	\$8.7M
$\checkmark$	Avenue Solutions LLC	\$8.6M
	Steptoe & Johnson LLP	\$8.4M
	The Duberstein Group Inc.	\$8.3M
$\checkmark$	Todd Strategy LLC	\$7.8M
	Polaris Consulting LLC	\$7.7M
	Greenberg Traurig LLP	\$7.6M
	Prime Policy Group LLC	\$7.6M
	Nickles Group LLC	\$7.5M
$\checkmark$	JA Green & Co.	\$7.3M
$\checkmark$	Hannegan Landau Poersch & Rosenbaum Advocacy LLC	\$7.3M
	Cozen O'Connor Public Strategies	\$7.1M
	The Russell Group Inc.	\$7.1M
	Elevate Government Affairs LLC	\$7.1M
$\checkmark$	Rich Feuer Anderson	\$7.OM
$\checkmark$	The Ferguson Group LLC	\$6.9M
	Hobart Hallaway & Quayle Ventures LLC	\$6.9M
$\checkmark$	NVG LLC	\$6.9M
	Clark Hill PLC	\$6.8M
	Mercury Public Affairs LLC	\$6.8M

 $\checkmark$  These firms exceeded performance metrics based on the methodology listed on page 5.

#### 2022 Top-Performing Lobbying Firms

Boundary Stone Partners       \$6.7M         ✓       CGCN Group LLC       \$6.6M         Lewis-Burke Associates LLC       \$6.6M         ✓       Farragut Partners LLP       \$6.5M         ✓       Innovative Federal Strategies LLC       \$6.3M         ✓       Innovative Federal Strategies LLC       \$6.3M         ✓       Porterfield Fettig & Sears LLC       \$6.2M         ✓       American Defense International Inc.       \$6.1M         ✓       Nelson Mullins Riley & Scarborough LLP       \$5.9M         ✓       Nelson Mullins Riley & Scarborough LLP       \$5.9M         ✓       Washington Tax & Public Policy Group LLC       \$5.8M         ✓       Washington Tax & Public Policy Group LLC       \$5.8M         ✓       Madison Group Inc.       \$5.5M         Fulcrum Public Affairs LLC       \$5.8M         ✓       Neshert Global LLC       \$5.3M         ✓       Nebert Global LLC       \$5.3M         ✓       The McManus Group LLC       \$5.2M         ✓       The McManus	Standout	Lobbying firm name	2022 Revenue
Lewis-Burke Associates LLC\$6.6MFarragut Partners LLP\$6.5MFranklin Square Group LLC\$6.3M✓Innovative Federal Strategies LLC\$6.2MErvin Graves Strategy Group LLC\$6.2M✓American Defense International Inc.\$6.1MDentons US LLP\$6.0MKing & Spalding LLP\$6.0M✓Nelson Mullins Riley & Scarborough LLP\$5.8M✓Washington Tax & Public Policy Group LLC\$5.8M✓Washington Tax & Public Policy Group LLC\$5.8M✓Federal Hall Policy Advisors LLC\$5.6M✓Federal Hall Policy Advisors LLC\$5.6MFederal Hall Policy Advisors LLC\$5.6M✓Michael Best Strategies LLC\$5.5M✓Michael Best Strategies LLC\$5.3M✓Fulcrum Public Affairs LLC\$5.3M✓Michael Best Strategies LLC\$5.2M✓Fin Govennment Affairs\$6.1M✓Sternhell Group\$5.2M✓The McManus Group LLC\$5.2M✓Fin Government Affairs\$6.1M✓Sternhell Group\$5.0M✓Sternhell Group LLC\$5.0M✓Sternhell Group LLC\$5.0M✓Sternhell Group\$6.0M✓Wilmer Cutler Pickering Hale and Dorr LLP\$5.0MNavigators Global LLC\$4.9MBlank Rome Government Relations LLC\$4.8M✓Ferox Strategies LLC\$4.8M✓West Front Strategies LLC\$4.8M </td <th></th> <td>Boundary Stone Partners</td> <td>\$6.7M</td>		Boundary Stone Partners	\$6.7M
Image: Paragut Partners LLP     S6.5M       Franklin Square Group LLC     S6.4M       Innovative Federal Strategies LLC     S6.2M       Porterfield Fettig & Sears LLC     S6.2M       Ervin Graves Strategy Group LLC     S6.2M       American Defense International Inc.     S0.1M       Dentons US LLP     S0.0M       King & Spalding LLP     S0.0M       Nelson Mullins Riley & Scarborough LLP     S5.8M       V     Washington Tax & Public Policy Group LLC     S6.8M       Madison Group Inc.     S5.7M       Federal Hall Policy Advisors LLC     S6.6M       Madison Group Inc.     S5.5M       Federal Hall Policy Advisors LLC     S5.6M       Michael Best Strategies LLC     S5.5M       Michael Best Strategies LLC     S5.3M       Michael Best Strategies LLC     S5.2M       V     The McManus Group LLC     S6.0M       V     Startheli Group     S6.0M       V     The McManus Group LLC     S6.0M       V     The McManus Group LLC     S6.0M       V     Sternhell Group     S6.0M       V     Sternhell Group     S6.0M	$\checkmark$	CGCN Group LLC	\$6.7M
Franklin Square Group LLC       \$6.4M         ✓       Innovative Federal Strategies LLC       \$6.3M         ✓       Porterfield Fettig & Sears LLC       \$6.2M         Ervin Graves Strategy Group LLC       \$6.1M         ✓       American Defense International Inc.       \$6.1M         Dentons US LLP       \$6.0M         King & Spalding LLP       \$6.0M         Nelson Mullins Riley & Scarborough LLP       \$5.8M         ✓       Washington Tax & Public Policy Group LLC       \$5.8M         ✓       Washington Tax & Public Policy Group LLC       \$5.8M         ✓       Washington Tax & Public Policy Group LLC       \$5.8M         ✓       Washington Tax & Public Policy Group LLC       \$5.8M         ✓       Federal Hall Policy Advisors LLC       \$5.6M         ✓       Fulerum Public Affairs LLC       \$5.5M         ✓       Fulerum Public Affairs LLC       \$5.3M         ✓       Roberti Global LLC       \$5.2M         ✓       The McManus Group LLC       \$5.0M		Lewis-Burke Associates LLC	\$6.6M
✔Innovative Federal Strategies LLC\$6.3M✔Porterfield Fettig & Sears LLC\$6.2MErvin Graves Strategy Group LLC\$6.1M✔American Defense International Inc.\$6.1MDentons US LLP\$6.0MKing & Spalding LLP\$6.0MNelson Mullins Riley & Scarborough LLP\$5.9MThe Roosevelt Group LLC\$5.8M✔Washington Tax & Public Policy Group LLC\$5.8M✔Washington Tax & Public Policy Group LLC\$5.6MFederal Hall Policy Advisors LLC\$5.6MFederal Hall Policy Advisors LLC\$5.6MFulcrum Public Affairs LLC\$5.6MFulcrum Public Affairs LLC\$5.5MMichael Best Strategies LLC\$5.3MMichael Best Strategies LLC\$5.2MErnst & Young LLP\$5.2M✓The McManus Group LLC\$5.2M✓The McManus Group LLC\$5.2M✓Young LLP\$5.0M✓Sternhell Group\$5.0M✓Sternhell Group\$5.0M✓Wilmer Cutler Pickering Hale and Dorr LLP\$5.0M✓Wilmer Cutler Pickering Hale and Dorr LLP\$4.9MBlank Rome Government Relations LLC\$4.9M✓West Front Strategies LLC\$4.8M✓West Front Strategies LLC\$4.8M	$\checkmark$	Farragut Partners LLP	\$6.5M
Porterfield Fettig & Sears LLC\$6.2MErvin Graves Strategy Group LLC\$6.2M▲American Defense International Inc.\$6.1M▶Dentons US LLP\$6.0MKing & Spalding LLP\$6.0MNelson Mullins Riley & Scarborough LLP\$5.9MThe Roosevelt Group LLC\$5.8M✔Washington Tax & Public Policy Group LLC\$5.8M✔Washington Tax & Public Policy Group LLC\$5.6MFederal Hall Policy Advisors LLC\$5.6MFederal Hall Policy Advisors LLC\$5.6MFulcrum Public Affairs LLC\$5.6MThe Smith-Free Group LLC\$5.5MMichael Best Strategies LLC\$5.3MHusch Blackwell Strategies LLC\$5.2MCapitol Hill Consulting Group\$5.2M✔Sternhell Group\$5.0M✔Sternhell Group\$5.0M✔Sternhell Group\$5.0M✔Wilmer Cutler Pickering Hale and Dorr LLP\$5.0M✔Wilmer Guter Ricking LLC\$4.9M✔Wilmer Guter Ricking LLC\$4.9M✔Wilmer Guter Ricking LLC\$4.9M✔Wilmer Guter Ricking LLC\$4.9M✔Ferox Strategies LLC\$4.8M✔West Front Strategies LLC\$4.8M✔West Front Strategies LLC\$4.8M		Franklin Square Group LLC	\$6.4M
Ervin Graves Strategy Group LLC\$6.2M✓American Defense International Inc.\$6.1MDentons US LLP\$6.0MKing & Spalding LLP\$6.0MNelson Mullins Riley & Scarborough LLP\$5.9MThe Roosevelt Group LLC\$5.8M✓Washington Tax & Public Policy Group LLC\$5.8M✓Madison Group Inc.\$5.7MFederal Hall Policy Advisors LLC\$5.6MFulcrum Public Affairs LLC\$5.6MMichael Best Strategies LLC\$5.3MMichael Best Strategies LLC\$5.3M✓The McManus Group LLC\$5.2M✓The McManus Group LLC\$5.2M✓Sternhell Group\$5.2M✓The McManus Group LLC\$5.2M✓Sternhell Group\$5.0M✓Sternhell Group\$5.0M✓Sternhell Group\$5.0M✓Wilmer Cutter Pickering Hale and Dorr LLP\$5.0MMavigators Global LLC\$4.9MBlank Rome Government Relations LLC\$4.8M✓West Front Strategies LLC\$4.8M✓West Front Strategies LLC\$4.8M	$\checkmark$	Innovative Federal Strategies LLC	\$6.3M
✓American Defense International Inc.\$61MDentons US LLP\$6.0MKing & Spalding LLP\$6.0MNelson Mullins Riley & Scarborough LLP\$5.9M✓The Roosevelt Group LLC\$5.8M✓Washington Tax & Public Policy Group LLC\$5.8M✓Washington Tax & Public Policy Group LLC\$5.8M✓Madison Group Inc.\$5.7MFederal Hall Policy Advisors LLC\$5.6MFulcrum Public Affairs LLC\$5.6MThe Smith-Free Group LLC\$5.5MMichael Best Strategies LLC\$5.3MMichael Best Strategies LLC\$5.2MErnst & Young LLP\$5.2M✓The McManus Group LLC\$5.2M✓The McManus Group LLC\$5.2M✓The McManus Group LLC\$5.2M✓The McManus Group LLC\$5.2M✓Sternhell Group\$5.2M✓The McManus Group LLC\$5.2M✓Sternhell Group\$5.2M✓Yelley Austin LLP\$5.0M✓Sternhell Group\$5.0M✓Wilmer Cutter Pickering Hale and Dorr LLP\$5.0M✓Blank Rome Government Relations LLC\$4.9MØlank Rome Government Relations LLC\$4.8M✓West Front Strategies LLC\$4.8M	$\checkmark$	Porterfield Fettig & Sears LLC	\$6.2M
Dentons US LLP\$6.1MKing & Spalding LLP\$6.0MNelson Mullins Riley & Scarborough LLP\$5.9MImage: The Roosevelt Group LLC\$5.8M✓Washington Tax & Public Policy Group LLC\$5.8MMadison Group Inc.\$5.7MFederal Hall Policy Advisors LLC\$5.6MFulcrum Public Affairs LLC\$5.6MFulcrum Public Affairs LLC\$5.6MMichael Best Strategies LLC\$5.3MMichael Best Strategies LLC\$5.3MMusch Blackwell Strategies LLC\$5.2MCapitol Hill Consulting Group\$5.2M✓The McManus Group LLC\$5.2M✓The McManus Group LLC\$5.2M✓The McManus Group LLC\$5.2M✓Sternhell Group\$5.2M✓Sternhell Group\$5.0M✓Sternhell Group\$5.0M✓Wilmer Cutler Pickering Hale and Dorr LLP\$5.0MNavigators Global LLC\$4.9MBlank Rome Government Relations LLC\$4.9M✓West Front Strategies LLC\$4.8M✓West Front Strategies LLC\$4.8M		Ervin Graves Strategy Group LLC	\$6.2M
King & Spalding LLP\$6.0MNelson Mullins Riley & Scarborough LLP\$5.9M✓The Roosevelt Group LLC\$5.8M✓Washington Tax & Public Policy Group LLC\$5.8M✓Madison Group Inc.\$5.7MFederal Hall Policy Advisors LLC\$5.6MFulerum Public Affairs LLC\$5.6M✓Fulerum Public Affairs LLCMichael Best Strategies LLC\$5.3M✓Roberti Global LLC\$5.3M✓Kong LLP\$5.2M✓Ernst & Young LLP\$5.2M✓Capitol Hill Consulting Group\$5.2M✓The McManus Group LLC\$5.2M✓The McManus Group LLC\$5.2M✓The McManus Group LLC\$5.2M✓Sternhell Group\$5.2M✓Sternhell Group\$5.0M✓Sternhell Group\$5.0M✓Wilmer Cutler Pickering Hale and Dorr LLP\$5.0M✓Blank Rome Government Relations LLC\$4.9M✓Ferox Strategies LLC\$4.8M✓West Front Strategies LLC\$4.8M	$\checkmark$	American Defense International Inc.	\$6.1M
Nelson Mullins Riley & Scarborough LLP\$5.9MThe Roosevelt Group LLC\$5.8M✓Washington Tax & Public Policy Group LLC\$5.8MMadison Group Inc.\$5.7MFederal Hall Policy Advisors LLC\$5.6MFulcrum Public Affairs LLC\$5.6MFulcrum Public Affairs LLC\$5.6MMichael Best Strategies LLC\$5.3MMohenel Global LLC\$5.3MHusch Blackwell Strategies LLC\$5.2MErnst & Young LLP\$5.2M✓The McManus Group LLC\$5.2M✓The McManus Group LLC\$5.2M✓The McManus Group LLC\$5.2M✓The McManus Group LLC\$5.2M✓Sternhell Group\$5.2M✓Sternhell Group\$5.0M✓Wilmer Cutler Pickering Hale and Dorr LLP\$5.0M✓Wilmer Government Relations LLC\$4.9M✓Ferox Strategies LLC\$4.8M✓Vest Front Strategies LLC\$4.8M		Dentons US LLP	\$6.1M
The Roosevelt Group LLC\$5.8M✓Washington Tax & Public Policy Group LLC\$5.8MMadison Group Inc.\$5.7MFederal Hall Policy Advisors LLC\$5.6MFulcrum Public Affairs LLC\$5.6MFulcrum Public Affairs LLC\$5.6MMichael Best Strategies LLC\$5.3MMoberti Global LLC\$5.3MRoberti Global LLC\$5.2MFerst & Young LLP\$5.2MCapitol Hill Consulting Group\$5.2M✓The McManus Group LLC\$5.2M✓The McManus Group LLC\$5.2M✓Sternhell Group\$5.2M✓The McManus Group LLC\$5.2M✓Sternhell Group\$5.2M✓Sternhell Group\$5.0M✓Sternhell Group\$5.0M✓Wilmer Cutler Pickering Hale and Dorr LLP\$5.0M✓Wilmer Government Relations LLC\$4.9MØlank Rome Government Relations LLC\$4.8M✓Ferox Strategies LLC\$4.8M✓West Front Strategies LLC\$4.8M		King & Spalding LLP	\$6.0M
✔Washington Tax & Public Policy Group LLC\$5.8MMadison Group Inc.\$5.7MFederal Hall Policy Advisors LLC\$5.6MFulcrum Public Affairs LLC\$5.6MFulcrum Public Affairs LLC\$5.6MMichael Best Strategies LLC\$5.3MMichael Best Strategies LLC\$5.2MMichael Best Strategies LLC\$5.2MFunction Public Affairs\$5.2MCapitol Hill Consulting Group\$5.2M✓The McManus Group LLC\$5.2M✓The McManus Group LLC\$5.2M✓The McManus Group LLC\$5.2M✓Sternhell Group\$5.2M✓Sternhell Group\$5.0M✓Sternhell Group\$5.0M✓Wilmer Cutler Pickering Hale and Dorr LLP\$5.0M✓Wilmer Government Relations LLC\$4.9M✓Ferox Strategies LLC\$4.8M✓Ferox Strategies LLC\$4.8M✓West Front Strategies LLC\$4.8M		Nelson Mullins Riley & Scarborough LLP	\$5.9M
Madison Group Inc.\$5.7MFederal Hall Policy Advisors LLC\$6.6MFulcrum Public Affairs LLC\$5.6MThe Smith-Free Group LLC\$5.5MMichael Best Strategies LLC\$5.4MRoberti Global LLC\$5.2MHusch Blackwell Strategies LLC\$5.2MErnst & Young LLP\$5.2MCapitol Hill Consulting Group\$5.2M✓The McManus Group LLC✓\$5.0M✓Sternhell Group✓Sternhell Group✓\$5.0M✓Sidley Austin LLP✓\$5.0M✓Wilmer Cutler Pickering Hale and Dorr LLP✓\$5.0M✓Blank Rome Government Relations LLC✓\$4.8M✓Ferox Strategies LLC✓\$4.8M		The Roosevelt Group LLC	\$5.8M
Federal Hall Policy Advisors LLC\$5.6MFulcrum Public Affairs LLC\$5.6MThe Smith-Free Group LLC\$5.5MMichael Best Strategies LLC\$5.3MRoberti Global LLC\$5.3MHusch Blackwell Strategies LLC\$5.2MCapitol Hill Consulting Group\$5.2MCapitol Hill Consulting Group\$5.2MThe McManus Group LLC\$5.2MSternhell Group\$5.2MSternhell Group\$5.0MSternhell Group\$5.0MSidley Austin LLP\$5.0MMcDermott+Consulting LLC\$5.0MWilmer Cutler Pickering Hale and Dorr LLP\$5.0MNavigators Global LLC\$4.9MBlank Rome Government Relations LLC\$4.9MVWest Front Strategies LLC\$4.8MVWest Front Strategies LLC\$4.8M	$\checkmark$	Washington Tax & Public Policy Group LLC	\$5.8M
Fulcrum Public Affairs LLC\$5.6MThe Smith-Free Group LLC\$5.5MMichael Best Strategies LLC\$5.4MRoberti Global LLC\$5.3MHusch Blackwell Strategies LLC\$5.2MErnst & Young LLP\$5.2MCapitol Hill Consulting Group\$5.2M✓The McManus Group LLC\$5.2M✓FTI Government Affairs\$5.1M✓Sternhell Group\$5.0M✓Sternhell Group\$5.0M✓Sidley Austin LLP\$5.0M✓Wilner Cutler Pickering Hale and Dorr LLP\$5.0M✓Wilner Government Relations LLC\$4.9M✓Blank Rome Government Relations LLC\$4.8M✓Ferox Strategies LLC\$4.8M✓West Front Strategies LLC\$4.8M		Madison Group Inc.	\$5.7M
The Smith-Free Group LLC\$5.5MMichael Best Strategies LLC\$5.4MRoberti Global LLC\$5.3MHusch Blackwell Strategies LLC\$5.2MErnst & Young LLP\$5.2MCapitol Hill Consulting Group\$5.2M✓The McManus Group LLC\$5.2M✓The McManus Group LLC\$5.0M✓Sternhell Group\$5.0M✓Sternhell Group\$5.0M✓Sidley Austin LLP\$5.0M✓Wilmer Cutler Pickering Hale and Dorr LLP\$5.0M✓Wilmer Government Relations LLC\$4.9M✓Ferox Strategies LLC\$4.8M✓Kest Front Strategies LLC\$4.8M		Federal Hall Policy Advisors LLC	\$5.6M
Michael Best Strategies LLC\$5.4MRoberti Global LLC\$5.3MHusch Blackwell Strategies LLC\$5.2MErnst & Young LLP\$5.2MCapitol Hill Consulting Group\$5.2M✓The McManus Group LLC\$5.2M✓The McManus Group LLC\$5.3M✓Sternhell Group\$5.0M✓Sidley Austin LLP\$5.0M✓Wilmer Cutler Pickering Hale and Dorr LLP\$5.0M✓Wilmer Cutler Pickering Hale and Dorr LLP\$4.9M✓Ferox Strategies LLC\$4.9M✓Ferox Strategies LLC\$4.8M✓West Front Strategies LLC\$4.8M		Fulcrum Public Affairs LLC	\$5.6M
Roberti Global LLC\$5.3MHusch Blackwell Strategies LLC\$5.2MErnst & Young LLP\$5.2MCapitol Hill Consulting Group\$5.2M✓The McManus Group LLC\$5.2M✓The McManus Group LLC\$5.1M✓Sternhell Group\$5.0M✓Sternhell Group\$5.0M✓Sternhell Group\$5.0M✓Wilmer Cutler Pickering Hale and Dorr LLP\$5.0M✓Wilmer Cutler Pickering Hale and Dorr LLP\$4.9M✓Ferox Strategies LLC\$4.9M✓Ferox Strategies LLC\$4.8M✓West Front Strategies LLC\$4.8M		The Smith-Free Group LLC	\$5.5M
Husch Blackwell Strategies LLC\$5.2MErnst & Young LLP\$5.2MCapitol Hill Consulting Group\$5.2M✓The McManus Group LLC✓FTI Government Affairs✓Sternhell Group✓Sternhell Group✓Sternhell GroupSidley Austin LLP\$5.0M✓McDermott+Consulting LLC✓Wilmer Cutler Pickering Hale and Dorr LLP✓Navigators Global LLC✓\$4.9M✓Ferox Strategies LLC✓Kest Front Strategies LLC✓West Front Strategies LLC✓\$4.8M		Michael Best Strategies LLC	\$5.4M
Ernst & Young LLP\$5.2MCapitol Hill Consulting Group\$5.2M✓The McManus Group LLC✓The McManus Group LLC✓Sternhell Group✓Sternhell Group✓Sternhell GroupSidley Austin LLP\$5.0M✓McDermott+Consulting LLC✓Wilmer Cutler Pickering Hale and Dorr LLP✓StorM✓Storment Relations LLC✓\$4.9M✓Ferox Strategies LLC✓\$4.8M✓West Front Strategies LLC✓\$4.8M		Roberti Global LLC	\$5.3M
Capitol Hill Consulting Group\$5.2M✓The McManus Group LLC\$5.2M✓FTI Government Affairs\$5.1M✓Sternhell Group\$5.0M✓Sidley Austin LLP\$5.0M✓McDermott+Consulting LLC\$5.0M✓Wilmer Cutler Pickering Hale and Dorr LLP\$5.0M✓Navigators Global LLC\$4.9M✓Ferox Strategies LLC\$4.8M✓West Front Strategies LLC\$4.8M		Husch Blackwell Strategies LLC	\$5.2M
✓The McManus Group LLC\$5.2MFTI Government Affairs\$5.1M✓Sternhell Group\$5.0M✓Sternhell Group\$5.0MSidley Austin LLP\$5.0MMcDermott+Consulting LLC\$5.0M✓Wilmer Cutler Pickering Hale and Dorr LLP\$5.0M✓Navigators Global LLC\$4.9MBlank Rome Government Relations LLC\$4.9M✓Ferox Strategies LLC\$4.8M✓West Front Strategies LLC\$4.8M		Ernst & Young LLP	\$5.2M
FTI Government Affairs\$5.1M✓Sternhell Group\$5.0MSidley Austin LLP\$5.0MMcDermott+Consulting LLC\$5.0M✓Wilmer Cutler Pickering Hale and Dorr LLP\$5.0M✓Navigators Global LLC\$4.9MBlank Rome Government Relations LLC\$4.9M✓Ferox Strategies LLC\$4.8M✓West Front Strategies LLC\$4.8M		Capitol Hill Consulting Group	\$5.2M
✓Sternhell Group\$5.0MSidley Austin LLP\$5.0MMcDermott+Consulting LLC\$5.0M✓Wilmer Cutler Pickering Hale and Dorr LLP\$5.0MNavigators Global LLC\$4.9MBlank Rome Government Relations LLC\$4.9M✓Ferox Strategies LLC\$4.8M✓West Front Strategies LLC\$4.8M	$\checkmark$	The McManus Group LLC	\$5.2M
Sidley Austin LLP\$5.0MMcDermott+Consulting LLC\$5.0M✓Wilmer Cutler Pickering Hale and Dorr LLP\$5.0MNavigators Global LLC\$4.9MBlank Rome Government Relations LLC\$4.9M✓Ferox Strategies LLC\$4.8M✓West Front Strategies LLC\$4.8M		FTI Government Affairs	\$5.1M
McDermott+Consulting LLC\$5.0M✓Wilmer Cutler Pickering Hale and Dorr LLP\$5.0MNavigators Global LLC\$4.9MBlank Rome Government Relations LLC\$4.9M✓Ferox Strategies LLC\$4.8M✓West Front Strategies LLC\$4.8M	$\checkmark$	Sternhell Group	\$5.0M
✓Wilmer Cutler Pickering Hale and Dorr LLP\$5.0MNavigators Global LLC\$4.9MBlank Rome Government Relations LLC\$4.9M✓Ferox Strategies LLC\$4.8M✓West Front Strategies LLC\$4.8M		Sidley Austin LLP	\$5.0M
Navigators Global LLC       \$4.9M         Blank Rome Government Relations LLC       \$4.9M         ✓       Ferox Strategies LLC       \$4.8M         ✓       West Front Strategies LLC       \$4.8M		McDermott+Consulting LLC	\$5.0M
Blank Rome Government Relations LLC       \$4.9M         ✓       Ferox Strategies LLC       \$4.8M         ✓       West Front Strategies LLC       \$4.8M	$\checkmark$	Wilmer Cutler Pickering Hale and Dorr LLP	\$5.0M
✓Ferox Strategies LLC\$4.8M✓West Front Strategies LLC\$4.8M		Navigators Global LLC	\$4.9M
<ul> <li>✓ West Front Strategies LLC \$4.8M</li> </ul>		Blank Rome Government Relations LLC	\$4.9M
	$\checkmark$	Ferox Strategies LLC	\$4.8M
ArentFox Schiff LLP \$4.7M	$\checkmark$	West Front Strategies LLC	\$4.8M
		ArentFox Schiff LLP	\$4.7M

\_\_\_\_\_

\_\_\_\_\_

#### 2022 Top-Performing Lobbying Firms

Standout	Lobbying firm name	2022 Revenue
	Miller & Chevalier Chartered	\$3.6M
	Penn Hill Group	\$3.6M
$\checkmark$	Jim Massie & Partners LLC	\$3.6M
	Signal Group	\$3.6M
	Buchanan Ingersoll & Rooney PC	\$3.6M
	Kelley Drye & Warren LLP	\$3.5M
	GuidePost Strategies	\$3.5M
	Taft Stettinius & Hollister LLP	\$3.5M
	The Picard Group LLC	\$3.5M
	Pace LLP	\$3.4M
	Tributary LLP	\$3.4M
$\checkmark$	Salt Point Strategies LLC	\$3.4M
$\checkmark$	Carpi & Clay Government Relations	\$3.3M
	The Normandy Group LLC	\$3.3M
$\checkmark$	Natural Resource Results LLC	\$3.3M
	Van Ness Feldman LLP	\$3.3M
	Nathanson & Hauck	\$3.3M
	Michael Torrey Associates LLC	\$3.2M
	Kadesh & Associates LLC	\$3.2M
	Ricchetti Inc.	\$3.2M
	Alcalde & Fay Ltd.	\$3.2M
	Summit Strategies Government Affairs LLC	\$3.1M
	Barnes & Thornburg LLP	\$3.1M
	Mayer Brown LLP	\$3.0M
	Hance Scarborough LLP	\$3.0M
	Keller Partners & Co.	\$3.0M
	Livingston Group LLC	\$3.0M
	McLarty Inbound LLC	\$3.0M
	FS Vector LLC	\$3.0M
	Smith Dawson & Andrews Inc.	\$3.0M
	Alignment Government Strategies	\$2.9M
	Pioneer Public Affairs	\$2.9M
	SBL Strategies LLC	\$2.9M
$\checkmark$	Daly Consulting Group LLC	\$2.8M

Bloomberg Government

\_\_\_\_

\_\_\_\_\_

\_\_\_\_\_

#### 2022 Top-Performing Lobbying Firms

Standout	Lobbying firm name	2022 Revenue
	Republic Consulting LLC	\$2.2M
$\checkmark$	Marcus G. Faust PC	\$2.2M
	Federal Health Policy Strategies	\$2.2M
	LNE Group LLC	\$2.1M
$\checkmark$	Thorsen French Advocacy LLC	\$2.1M
$\checkmark$	Rock Creek Counsel LLC	\$2.1M
	Bradley Arant Boult Cummings LLP	\$2.1M
	Manatt Phelps & Phillips LLP	\$2.1M
	Crowell & Moring LLP	\$2.1M
	Tai Ginsberg & Associates LLC	\$2.1M
	Sorini Samet & Associates LLC	\$2.0M
$\checkmark$	Downs Government Affairs LLC	\$2.0M
	East End Group LLC	\$2.0M
	PricewaterhouseCoopers LLP	\$2.0M
	Petrizzo Group Inc.	\$2.0M
	Lobbyit.com LLC	\$2.0M
$\checkmark$	Capitol Hill Partners	\$1.9M
	Davis & Harman LLP	\$1.9M
$\checkmark$	Rising Tide Associates LLC	\$1.9M
	Chartwell Strategy Group LLC	\$1.9M
	Stewart Strategies & Solutions LLC	\$1.9M
	G2G Consulting LLC	\$1.9M
$\checkmark$	Raffaniello & Associates LLC	\$1.9M
	Waxman Strategies	\$1.9M
$\checkmark$	State Federal Strategies	\$1.9M
	Hooper Lundy & Bookman PC	\$1.8M
$\checkmark$	A1.9 Strategies LLC	\$1.8M
	Clark Street Associates LLC	\$1.8M
$\checkmark$	O'Keeffe Shahmoradi Strategies LLC	\$1.8M
	CJ Lake LLC	\$1.7M
~	Ballard Spahr LLP	\$1.7M
-	Sustainable Strategies DC LLC	\$1.7M
	Hunton Andrews Kurth LLP	\$1.7M
	Federal Science Partners LLC	\$1.7M

\_\_\_\_\_

\_\_\_\_\_

#### 2022 Top-Performing Lobbying Firms

Standout	Lobbying firm name	2022 Revenue
$\checkmark$	Guide Consulting Services	\$1.5M
	Plurus Strategies LLC	\$1.5M
	Stonington Global LLC	\$1.5M
$\checkmark$	SL Strategies LLC	\$1.5M
	Kit Bond Strategies LLP	\$1.5M
	Smithbucklin Corp.	\$1.4M
	McCarthy Advanced Consulting LLC	\$1.4M
	Timothy R. Rupli & Associates Inc.	\$1.4M
	The McKeon Group Inc.	\$1.4M
	Vitello Consulting	\$1.4M
	The Williams Group	\$1.4M
	Akerman LLP	\$1.4M
	Davidoff Hutcher & Citron LLP	\$1.4M
	Duane Morris LLP	\$1.4M
	Vectis DC LLC	\$1.4M
	McDermott Will & Emery LLP	\$1.4M
	Mintz Levin Cohn Ferris Glovsky and Popeo PC	\$1.4M
	The Joseph Group LLC	\$1.4M
	Card & Associates LLC	\$1.4M
	KPM Group DC LLC	\$1.4M
	Allon Advocacy LLC	\$1.4M
$\checkmark$	Clyburn Consulting LLC	\$1.4M
$\checkmark$	Missy Edwards Strategies LLC	\$1.3M
	DC Legislative & Regulatory Services Inc.	\$1.3M
$\checkmark$	Nexxus Consulting LLC	\$1.3M
	BC Consulting LLC	\$1.3M
	SC Partners LLC	\$1.3M
	Wynne Health Group LLC	\$1.3M
	TIDES GROUP LLC	\$1.3M
	American Capitol Group	\$1.3M
	Cardinal Infrastructure LLC	\$1.3M
$\checkmark$	Sconset Strategies LLC	\$1.3M
	Freemyer & Associates PC	\$1.3M
	Capitol Legislative Strategies LLC	\$1.3M

Bloomberg Government

Bloomberg Government

\_\_\_\_\_

\_\_\_\_\_

Standout	Lobbying firm name	2022 Revenue
	Foley Hoag LLP	\$1.1M
	Munk Policy & Law	\$1.1M
	Mapetsi Policy Group LLC	\$1.1M
$\checkmark$	McHugh Lemay Associates	\$1.1M
	Yorktown Solutions	\$1.1M
	Tower 19 LLC	\$1.1M
	ENS Resources Inc.	\$1.1M
$\checkmark$	Geoffrey Gray	\$1.1M
	Congressional Partners	\$1.1M
	Debrunner & Associates Inc.	\$1.1M
	JM Burkman & Associates LLC	\$1.1M
	Jenner & Block LLP	\$1.1M
	Kyle House Group LLC	\$1.1M
$\checkmark$	Advanced Policy Consulting LLC	\$1.1M
	Keefe Singiser Partners LLC	\$1.1M
	Marla Grossman	\$1.1M
	CTF Global	\$1.1M
$\checkmark$	The Gibson Group LLC	\$1.1M
	Leavitt Partners LLC	\$1.1M
	The Doerrer Group LLC	\$1.1M
	Locke Lord LLP	\$1.1M
	Conaway Graves Group LLC	\$1.1M
	Envision Strategy LLC	\$1.OM
	Longbow Partners LLP	\$1.OM
	Alb Solutions	\$1.OM
	Lester Health Law PLLC	\$1.OM
	Simon & Co.	\$1.0M
	Capitol Consulting Group LLC	\$1.0M



## **2022 Lobbying Report: Behind the Data**

Analyst: Jorge Uquillas

Bloomberg Government analyzed Lobbying Disclosure Act reports from all 2,105 registered lobbying firms that filed with the Senate during 2022.

This annual report focuses on firms that reported \$1 million or more in revenue and lobbying activity in each quarter of the year. To identify top-performing firms, the data was filtered by five business performance metrics: growth in revenue, growth in average revenue per client,

**Bloomberg Government** 

short- and long-term customer retention rates, and revenue per registered lobbyist.

The analysis takes into account that the law allows firms to report no precise amount when a client's quarterly activity is less than \$5,000. For amounts larger than that, firms disclose spending to the nearest \$10,000.

## Firms With Perfect Short-Term Client Retention

# One-year retention rate as of the fourth quarter of 2022, listed alphabetically

Standout	Lobbying firm name	One-Year Retention
	BC Consulting LLC	100%
$\checkmark$	Blue Ridge Law & Policy PC	100%
$\checkmark$	Capitol Hill Partners	100%
	Chartwell Strategy Group LLC	100%
	Commonwealth Strategic Partners LLC	100%
	Conaway Graves Group LLC	100%
	Congressional Partners	100%
	Constantinople & Vallone Consulting LLC	100%
$\checkmark$	Downs Government Affairs LLC	100%
	ENS Resources Inc.	100%
$\checkmark$	Federal Street Strategies LLC	100%
$\checkmark$	Geoffrey Gray	100%
	Hunton Andrews Kurth LLP	100%
	Imperium Global Advisors	100%
$\checkmark$	Kamins Consulting	100%
	Kilpatrick Townsend & Stockton LLP	100%
	Lester Health Law PLLC	100%
	Mapetsi Policy Group LLC	100%
$\checkmark$	Marcus G. Faust PC	100%
	McCarthy Advanced Consulting LLC	100%
$\checkmark$	McHugh Lemay Associates	100%
	Mercury Strategies LLC	100%
	Mintz Levin Cohn Ferris Glovsky and Popeo PC	100%
$\checkmark$	Missy Edwards Strategies LLC	100%
$\checkmark$	Murray Montgomery & O'Donnell	100%
	Nathanson & Hauck	100%
	Neale Creek LLC	100%

Standout	Lobbying firm name	One-Year Retention
$\checkmark$	Nexxus Consulting LLC	100%
	North South Government Strategies	100%
$\checkmark$	Rising Tide Associates LLC	100%
	Rubicon Advisors LLC	100%
$\checkmark$	Sconset Strategies LLC	100%
	Simon & Co.	100%
$\checkmark$	SL Strategies LLC	100%
$\checkmark$	Spirit Rock Consulting Inc.	100%
$\checkmark$	Stapleton & Associates LLC	100%
	The Joseph Group LLC	100%
$\checkmark$	The McManus Group LLC	100%
	The Porter Group LLC	100%
	The Simmons & Russell Group LLC	100%
	The Williams Group	100%
	TIDES GROUP LLC	100%
	Timothy R. Rupli & Associates Inc.	100%
	Tributary LLP	100%
	VantageKnight Inc.	100%
$\checkmark$	WayPoint Consulting LLC	100%
	Wheat Shroyer Government Relations LLC	100%

 $\checkmark$  These firms exceeded performance metrics based on the methodology listed on page 5.

 $\checkmark$  These firms exceeded performance metrics based on the methodology listed on page 5.

## Firms With Perfect Three-Year Client Retention

Three-year retention rate in the fourth quarter of 2022, listed alphabetically

Standout	Lobbying Firm Name	Three-Year Retention
$\checkmark$	1607 Strategies LLC	100%
	Allon Advocacy LLC	100%
	BC Consulting LLC	100%
$\checkmark$	Blue Ridge Law & Policy PC	100%
	Boundary Stone Partners	100%
	Capitol Consulting Group LLC	100%
	CFM Strategic Communications Inc.	100%
$\checkmark$	Clyburn Consulting LLC	100%
	Commonwealth Strategic Partners LLC	100%
	Desimone Consulting LLC	100%
$\checkmark$	Federal Street Strategies LLC	100%
	Hill East Group LLC	100%
	Mapetsi Policy Group LLC	100%
	McCarthy Advanced Consulting LLC	100%
$\checkmark$	McHugh Lemay Associates	100%
	Meguire Whitney LLC	100%
$\checkmark$	Murray Montgomery & O'Donnell	100%
$\checkmark$	Nexxus Consulting LLC	100%
$\checkmark$	O'Keeffe Shahmoradi Strategies LLC	100%
	Peter Damon Group LLC	100%
	Rubicon Advisors LLC	100%
$\checkmark$	Salt Point Strategies LLC	100%
$\checkmark$	Sconset Strategies LLC	100%
	Simon & Co.	100%
$\checkmark$	Stapleton & Associates LLC	100%
	Tower 19 LLC	100%
	Tributary LLP	100%

## **High-Performing Lobbying Firms of 2022**

# List of lobbying firms that reported \$1 million or more in revenue in 2021, listed alphabetically

Standout	Lobbying firm name	2022 Revenue
$\checkmark$	1607 Strategies LLC	\$1.6M
	38 North Solutions LLC	\$1.3M
	535 Group LLC	\$2.5M
$\checkmark$	A1.9 Strategies LLC	\$1.8M
	A10 Associates LLC	\$2.3M
	ACG Advocacy LLC	\$11.4M
	Adams and Reese LLP	\$4.0M
$\checkmark$	Advanced Policy Consulting LLC	\$1.1M
	Akerman LLP	\$1.4M
	Akin Gump Strauss Hauer & Feld LLP	\$53.2M
	Alb Solutions	\$1.0M
	Alcalde & Fay Ltd.	\$3.2M
	Alignment Government Strategies	\$2.9M
	Allon Advocacy LLC	\$1.4M
	Alpine Group Inc.	\$18.1M
	Alston & Bird LLP	\$9.8M
	American Capitol Group	\$1.3M
$\checkmark$	American Defense International Inc.	\$6.1M
	ArentFox Schiff LLP	\$4.7M
	Arnold & Porter Kaye Scholer LLP	\$11.4M
	Atlantic Strategies Group LLC	\$1.7M
	Atlas Crossing LLC	\$2.2M
$\checkmark$	Avenue Solutions LLC	\$8.6M
	Baker & Hostetler LLP	\$4.5M
	Baker Donelson Bearman Caldwell & Berkowitz PC	\$12.3M
	Ballard Partners Inc.	\$18.0M
$\checkmark$	Ballard Spahr LLP	\$1.7M
	Banner Public Affairs LLC	\$2.3M
	Barnes & Thornburg LLP	\$3.1M

✓ These firms exceeded performance metrics based on the methodology listed on page 5.

 $\checkmark$  These firms exceeded performance metrics based on the methodology listed on page 5.

#### 2022 Top-Performing Lobbying Firms

Standout	Lobbying firm name	2022 Revenue
	BC Consulting LLC	\$1.3M
	Becker & Poliakoff PA	\$4.6M
$\checkmark$	BGR Government Affairs LLC	\$38.9M
	Blank Rome Government Relations LLC	\$4.9M
$\checkmark$	Blue Ridge Law & Policy PC	\$2.3M
	Bluestone Strategies LLC	\$1.2M
	Bockorny Group Inc.	\$4.2M
	Bose Public Affairs Group LLC	\$3.8M
	Boundary Stone Partners	\$6.7M
$\checkmark$	Bracewell LLP	\$9.1M
	Bradley Arant Boult Cummings LLP	\$2.1M
	Bridge Public Affairs	\$2.2M
	Brownstein Hyatt Farber Schreck LLP	\$60.8M
$\checkmark$	Broydrick & Associates Inc.	\$1.2M
	Bryan Cave Leighton Paisner LLP	\$1.3M
	Buchanan Ingersoll & Rooney PC	\$3.6M
	Burrell International Group LLC	\$1.2M
	Capitol Consulting Group LLC	\$1.0M
$\checkmark$	Capitol Counsel LLC	\$25.3M
	Capitol Decisions Inc.	\$1.2M
	Capitol Hill Consulting Group	\$5.2M
$\checkmark$	Capitol Hill Partners	\$1.9M
	Capitol Hill Policy Group LLC	\$2.2M
	Capitol Integration	\$1.2M
	Capitol Legislative Strategies LLC	\$1.3M
	Capitol Tax Partners LLP	\$14.6M
	Card & Associates LLC	\$1.4M
	Cardinal Infrastructure LLC	\$1.3M
	Carmen Group Inc.	\$3.8M
$\checkmark$	Carpi & Clay Government Relations	\$3.3M
	Cassidy & Associates Inc.	\$21.5M
	Cavarocchi Ruscio Dennis Associates LLC	\$4.4M
	CFM Strategic Communications Inc.	\$2.3M

 $\checkmark$  These firms exceeded performance metrics based on the methodology listed on page 5.

Standout	Lobbying firm name	2022 Revenue
$\checkmark$	CGCN Group LLC	\$6.7M
	Chamber Hill Strategies LLC	\$1.6M
	Chartwell Strategy Group LLC	\$1.9M
	CJ Lake LLC	\$1.7M
	Clark Hill PLC	\$6.8M
	Clark Street Associates LLC	\$1.8M
$\checkmark$	Clyburn Consulting LLC	\$1.4M
	Cogent Strategies LLC	\$3.8M
	Combest Sell & Associates LLC	\$1.3M
	Commonwealth Strategic Partners LLC	\$1.5M
	Conaway Graves Group LLC	\$1.1M
	Congressional Partners	\$1.1M
	Constantinople & Vallone Consulting LLC	\$1.3M
	Corley Consulting LLC	\$1.2M
$\checkmark$	Cornerstone Government Affairs Inc.	\$37.4M
	Covington & Burling LLP	\$13.9M
	Cozen O'Connor Public Strategies	\$7.1M
$\checkmark$	Crossroads Strategies LLC	\$23.7M
	Crowell & Moring LLP	\$2.1M
	CTF Global	\$1.1M
$\checkmark$	Cypress Advocacy LLC	\$9.9M
$\checkmark$	Daly Consulting Group LLC	\$2.8M
	David Turch & Associates	\$1.7M
	Davidoff Hutcher & Citron LLP	\$1.4M
	Davis & Harman LLP	\$1.9M
	DC Legislative & Regulatory Services Inc.	\$1.3M
	Debrunner & Associates Inc.	\$1.1M
	Dentons Global Advisors	\$2.5M
	Dentons US LLP	\$6.1M
	Desimone Consulting LLC	\$1.2M
	DLA Piper LLP US	\$12.4M
$\checkmark$	Downs Government Affairs LLC	\$2.0M
	Duane Morris LLP	\$1.4M

 $\checkmark$  These firms exceeded performance metrics based on the methodology listed on page 5.

Bloomberg Government

\_\_\_\_

#### 2022 Top-Performing Lobbying Firms

StandoutLobbying firm name2022 RevenDutko Worldwide LLC\$2.3MEast End Group LLC\$2.0MElevate Government Affairs LLC\$7.1M✓Elmendorf Strategies LLCEmergent Strategies LLC\$19.5MEmmer Consulting PC\$1.2M✓Empire Consulting GroupENS Resources Inc.\$1.1M	
East End Group LLC\$2.0MElevate Government Affairs LLC\$7.1M✓Elmendorf Strategies LLC\$19.5MEmergent Strategies LLC\$2.5MEmmer Consulting PC\$1.2M✓Empire Consulting Group\$3.9M	
Elevate Government Affairs LLC       \$7.1M         ✓       Elmendorf Strategies LLC       \$19.5M         Emergent Strategies LLC       \$2.5M         Emmer Consulting PC       \$1.2M         ✓       Empire Consulting Group       \$3.9M	
Emergent Strategies LLC \$2.5M Emmer Consulting PC \$1.2M ✓ Empire Consulting Group \$3.9M	
Emmer Consulting PC     \$1.2M       Impire Consulting Group     \$3.9M	
<ul> <li>✓ Empire Consulting Group</li> <li>\$3.9M</li> </ul>	
ENS Resources Inc. \$1.1M	
Envision Strategy LLC \$1.0M	
Ernst & Young LLP \$5.2M	
Ervin Graves Strategy Group LLC \$6.2M	
Faegre Drinker Biddle & Reath LLP \$4.1M	
<ul> <li>✓ Farragut Partners LLP \$6.5M</li> </ul>	
Federal Hall Policy Advisors LLC \$5.6M	
Federal Health Policy Strategies \$2.2M	
Federal Science Partners LLC \$1.7M	
✓ Federal Street Strategies LLC \$4.4M	
✓ Ferox Strategies LLC \$4.8M	
FGS Global US LLC \$10.5M	
Fierce Government Relations LLC \$12.7M	
<ul> <li>✓ Fifestrategies LLC \$1.2M</li> </ul>	
Foley & Lardner LLP \$4.1M	
Foley Hoag LLP \$1.1M	
Forbes Tate LLC \$24.7M	
Franklin Square Group LLC \$6.4M	
Freemyer & Associates PC \$1.3M	
FS Vector LLC \$3.0M	
FTI Government Affairs \$5.1M	
Fulcrum Public Affairs LLC\$5.6M	
G2G Consulting LLC \$1.9M	
✓ Geoffrey Gray \$1.1M	
Gephardt Group Government Affairs LLC \$1.7M	
Gordon Smith \$1.2M	

Standout	Lobbying firm name	2022 Revenue
	Gordon Thomas Honeywell LLP	\$1.2M
	GovBiz Advantage Inc.	\$1.7M
	GrayRobinson PA	\$2.4M
	Greenberg Traurig LLP	\$7.6M
$\checkmark$	Guide Consulting Services	\$1.5M
	GuidePost Strategies	\$3.5M
	H&M Strategies LLP	\$1.6M
	Hall Render Killian Heath & Lyman PC	\$1.2M
	Hance Scarborough LLP	\$3.0M
$\checkmark$	Hannegan Landau Poersch & Rosenbaum Advocacy LLC	\$7.3M
	Harbinger Strategies LLC	\$10.0M
	Hart Health Strategies Inc.	\$2.8M
	Health Policy Source Inc.	\$1.6M
	Hill East Group LLC	\$1.5M
	Hobart Hallaway & Quayle Ventures LLC	\$6.9M
	Hogan Lovells US LLP	\$11.2M
	Holland & Knight LLP	\$43.2M
	Hooper Lundy & Bookman PC	\$1.8M
	Horizon Government Affairs LLC	\$1.6M
	Hunton Andrews Kurth LLP	\$1.7M
	Husch Blackwell Strategies LLC	\$5.2M
	Ice Miller LLP	\$1.5M
	Imperium Global Advisors	\$1.5M
$\checkmark$	Innovative Federal Strategies LLC	\$6.3M
	Invariant LLC	\$38.2M
$\checkmark$	JA Green & Co.	\$7.3M
	Jarrard Phillips Cate & Hancock Inc.	\$1.2M
	Jeffrey J. Kimbell & Associates Inc.	\$4.3M
	Jenner & Block LLP	\$1.1M
$\checkmark$	Jim Massie & Partners LLC	\$3.6M
	JM Burkman & Associates LLC	\$1.1M
	Jones Walker LLP	\$2.2M
	K&L Gates LLP	\$21.7M

 $\checkmark$  These firms exceeded performance metrics based on the methodology listed on page 5.

Bloomberg Government

.

\_\_\_\_

#### 2022 Top-Performing Lobbying Firms

Standout	Lobbying firm name	2022 Revenue
	Kadesh & Associates LLC	\$3.2M
$\checkmark$	Kamins Consulting	\$1.2M
	Kasowitz Benson Torres LLP	\$1.7M
	Keefe Singiser Partners LLC	\$1.1M
	Keller Partners & Co.	\$3.0M
	Kelley Drye & Warren LLP	\$3.5M
	Kilpatrick Townsend & Stockton LLP	\$1.3M
	King & Spalding LLP	\$6.0M
	Kit Bond Strategies LLP	\$1.5M
	Klein/Johnson Group	\$4.7M
	Kountoupes Denham Carr & Reid LLC	\$11.6M
	KPM Group DC LLC	\$1.4M
	Kyle House Group LLC	\$1.1M
	Leavitt Partners LLC	\$1.1M
	Lester Health Law PLLC	\$1.OM
	Lewis-Burke Associates LLC	\$6.6M
	Liberty Partners Group LLC	\$2.5M
	Lincoln Policy Group LLC	\$2.7M
	Livingston Group LLC	\$3.0M
	LNE Group LLC	\$2.1M
	Lobbyit.com LLC	\$2.0M
	Locke Lord LLP	\$1.1M
	Longbow Partners LLP	\$1.OM
$\checkmark$	Lot Sixteen LLC	\$4.2M
	LSN Partners LLC	\$2.6M
	Madison Group Inc.	\$5.7M
	Manatt Phelps & Phillips LLP	\$2.1M
	Mapetsi Policy Group LLC	\$1.1M
$\checkmark$	Marcus G. Faust PC	\$2.2M
	Marla Grossman	\$1.1M
~	Marshall & Popp LLC	\$4.0M
	Mayer Brown LLP	\$3.0M
	Maynard Cooper & Gale PC	\$1.7M

Standout	Lobbying firm name	2022 Revenue
	McAllister & Quinn LLC	\$4.5M
	McCarter & English LLP	\$1.2M
	McCarthy Advanced Consulting LLC	\$1.4M
	McDermott Will & Emery LLP	\$1.4M
	McDermott+Consulting LLC	\$5.0M
	McGuireWoods Consulting LLC	\$4.5M
$\checkmark$	McHugh Lemay Associates	\$1.1M
	McLarty Inbound LLC	\$3.0M
	Meguire Whitney LLC	\$1.2M
$\checkmark$	Mehlman Consulting Inc.	\$23.8M
	Merchant McIntyre & Associates LLC	\$4.0M
	Mercury Public Affairs LLC	\$6.8M
	Mercury Strategies LLC	\$1.7M
	Michael Best Strategies LLC	\$5.4M
	Michael Torrey Associates LLC	\$3.2M
	Miller & Chevalier Chartered	\$3.6M
	Miller Strategies LLC	\$8.7M
	Milne Wiener & Shofe Global Strategies	\$1.6M
	Mintz Levin Cohn Ferris Glovsky and Popeo PC	\$1.4M
$\checkmark$	Missy Edwards Strategies LLC	\$1.3M
	ML Strategies LLC	\$3.8M
$\checkmark$	Monument Advocacy	\$13.6M
	Munk Policy & Law	\$1.1M
$\checkmark$	Murray Montgomery & O'Donnell	\$1.3M
	Nathanson & Hauck	\$3.3M
~	Natural Resource Results LLC	\$3.3M
	Navigators Global LLC	\$4.9M
	Neale Creek LLC	\$1.2M
	Nelson Mullins Riley & Scarborough LLP	\$5.9M
~	Nexxus Consulting LLC	\$1.3M
	Nickles Group LLC	\$7.5M
	North South Government Strategies	\$1.6M
1	NVG LLC	\$6.9M

 $\checkmark$  These firms exceeded performance metrics based on the methodology listed on page 5.

Bloomberg Government

Bloomberg Government

 $\checkmark$  These firms exceeded performance metrics based on the methodology listed on page 5.

Standout	Lobbying firm name	2022 Revenue
	O'Brien Gentry & Scott LLC	\$3.8M
$\checkmark$	O'Keeffe Shahmoradi Strategies LLC	\$1.8M
	O'Neill Athy & Casey PC	\$1.2M
	OBC Group LLC	\$1.6M
$\checkmark$	Ogilvy Government Relations	\$12.4M
$\checkmark$	Owen Evans Ingols	\$3.8M
	Pace LLP	\$3.4M
	Penn Hill Group	\$3.6M
	Peter Damon Group LLC	\$1.2M
	Petrizzo Group Inc.	\$2.0M
	Pillsbury Winthrop Shaw Pittman LLP	\$2.7M
	Pioneer Public Affairs	\$2.9M
	Platinum Advisors DC	\$3.9M
	Plurus Strategies LLC	\$1.5M
	Podesta.com	\$1.5M
	Polaris Consulting LLC	\$7.7M
	Polsinelli PC	\$3.7M
$\checkmark$	Porterfield Fettig & Sears LLC	\$6.2M
	Potomac Partners DC LLC	\$1.7M
	Powers Pyles Sutter & Verville PC	\$4.3M
	PricewaterhouseCoopers LLP	\$2.0M
	Primacy Strategy Group	\$1.2M
	Prime Policy Group LLC	\$7.6M
	Public Strategies Washington Inc.	\$4.3M
	Putala Strategies LLC	\$4.5M
$\checkmark$	Raffaniello & Associates LLC	\$1.9M
	Rampy Northrup LLC	\$1.7M
	Republic Consulting LLC	\$2.2M
$\checkmark$	Resolution Public Affairs LLC	\$3.8M
	Ricchetti Inc.	\$3.2M
$\checkmark$	Rich Feuer Anderson	\$7.0M
$\checkmark$	Rising Tide Associates LLC	\$1.9M

Standout	Lobbying firm name	2022 Revenue
	Robert K. Weidner	\$1.6M
	Roberti Global LLC	\$5.3M
	Robertson Monagle & Eastaugh PC	\$1.3M
$\checkmark$	Rock Creek Counsel LLC	\$2.1M
	Rubicon Advisors LLC	\$1.5M
	S-3 Group LLC	\$12.3M
$\checkmark$	Salt Point Strategies LLC	\$3.4M
	SBL Strategies LLC	\$2.9M
	SC Partners LLC	\$1.3M
$\checkmark$	Sconset Strategies LLC	\$1.3M
	Sidley Austin LLP	\$5.0M
	Signal Group	\$3.6M
	Simon & Co.	\$1.OM
	Sims Strategies LLC	\$2.2M
	Sirona Strategies LLC	\$1.7M
$\checkmark$	SL Strategies LLC	\$1.5M
	Smith Dawson & Andrews Inc.	\$3.0M
	Smithbucklin Corp.	\$1.4M
	Sorini Samet & Associates LLC	\$2.0M
$\checkmark$	Spirit Rock Consulting Inc.	\$2.3M
$\checkmark$	SplitOak Strategies LLC	\$2.6M
	Squire Patton Boggs US LLP	\$25.2M
	Stanton Park Group LLC	\$1.5M
$\checkmark$	Stapleton & Associates LLC	\$1.2M
$\checkmark$	State Federal Strategies	\$1.9M
	Steptoe & Johnson LLP	\$8.4M
$\checkmark$	Sternhell Group	\$5.0M
	Stewart Strategies & Solutions LLC	\$1.9M
	Stonington Global LLC	\$1.5M
$\checkmark$	Strategic Health Care Co.	\$2.8M
$\checkmark$	Strategic Marketing Innovations Inc.	\$10.8M
	Strategies 360	\$3.6M

 $\checkmark$  These firms exceeded performance metrics based on the methodology listed on page 5.

 $\checkmark$  These firms exceeded performance metrics based on the methodology listed on page 5.

Bloomberg Government

Bloomberg Government

\_\_\_\_

Standout	Lobbying firm name	2022 Revenue
<ul> <li>Image: A start of the start of</li></ul>	Sullivan Strategies LLC	\$1.2M
	Summit Strategies Government Affairs LLC	\$3.1M
	Sustainable Strategies DC LLC	\$1.7M
	Taft Stettinius & Hollister LLP	\$3.5M
	Tai Ginsberg & Associates LLC	\$2.1M
$\checkmark$	Tarplin Downs & Young LLC	\$15.2M
$\checkmark$	Team Hallahan LLC	\$1.7M
	TeleMedia Policy Corp.	\$1.7M
	The Cormac Group LLP	\$3.9M
	The Doerrer Group LLC	\$1.1M
	The Duberstein Group Inc.	\$8.3M
	The Federal Policy Group LLC	\$1.5M
$\checkmark$	The Ferguson Group LLC	\$6.9M
$\checkmark$	The Gibson Group LLC	\$1.1M
$\checkmark$	TheGROUP DC LLC	\$9.4M
	The Joseph Group LLC	\$1.4M
	The Majority Group LLC	\$4.4M
	The McKeon Group Inc.	\$1.4M
$\checkmark$	The McManus Group LLC	\$5.2M
	The National Group LLP	\$1.6M
	The Normandy Group LLC	\$3.3M
	The Picard Group LLC	\$3.5M
	The Porter Group LLC	\$1.7M
	The Raben Group LLC	\$2.4M
	The Roosevelt Group LLC	\$5.8M
	The Russell Group Inc.	\$7.1M
	The Simmons & Russell Group LLC	\$2.7M
	The Smith-Free Group	\$5.5M
	The Wessel Group Inc.	\$1.2M
	The Williams Group	\$1.4M
	Thompson Coburn LLP	\$2.3M
$\checkmark$	Thorn Run Partners LLC	\$26.2M
$\checkmark$	Thorsen French Advocacy LLC	\$2.1M

Standout	Lobbying firm name	2022 Revenue
$\checkmark$	Tiber Creek Group Inc.	\$24.7M
$\checkmark$	Tiber Creek Health Strategies Inc.	\$2.5M
	TIDES GROUP LLC	\$1.3M
	Tiger Hill Partners LLC	\$2.4M
	Timothy R. Rupli & Associates Inc.	\$1.4M
$\checkmark$	Todd Strategy LLC	\$7.8M
	Tonio Burgos & Associates Inc.	\$1.6M
	Tower 19 LLC	\$1.1M
	Townsend Public Affairs Inc.	\$4.6M
	Tremont Strategies Group LLC	\$2.4M
	Tributary LLP	\$3.4M
	Troutman Pepper Hamilton Sanders LLP	\$2.3M
	Twenty-First Century Group	\$1.2M
	TwinLogic Strategies LLP	\$2.7M
	United by Interest LLC	\$1.2M
	Van Ness Feldman LLP	\$3.3M
$\checkmark$	Van Scoyoc Associates Inc.	\$20.0M
	VantageKnight Inc.	\$2.3M
	Vectis DC LLC	\$1.4M
	Venable LLP	\$11.3M
	Venn Strategies LLC	\$10.4M
	Vitello Consulting	\$1.4M
	Vogel Group	\$10.0M
$\checkmark$	W Strategies LLC	\$4.4M
	Washington 2 Advocates LLC	\$2.7M
$\checkmark$	Washington Tax & Public Policy Group LLC	\$5.8M
	Water Strategies LLC	\$1.6M
	Waxman Strategies	\$1.9M
$\checkmark$	WayPoint Consulting LLC	\$1.3M
	Welsh Rose LLC	\$2.5M
$\checkmark$	West Front Strategies LLC	\$4.8M
	Wheat Shroyer Government Relations LLC	\$1.7M
	Whitmer & Worrall LLC	\$2.3M

 $\checkmark$  These firms exceeded performance metrics based on the methodology listed on page 5.

 $\checkmark$  These firms exceeded performance metrics based on the methodology listed on page 5.

Standout	Lobbying firm name	2022 Revenue
	Wiley Rein LLP	\$1.1M
$\checkmark$	Williams & Jensen PLLC	\$15.1M
$\checkmark$	Wilmer Cutler Pickering Hale and Dorr LLP	\$5.0M
	Winning Strategies Washington	\$4.3M
	Wynne Health Group LLC	\$1.3M
	Yorktown Solutions	\$1.1M

V These firms exceeded performance metrics based on the methodology listed on page 5.

\_\_\_\_